



# **Table of Contents**

age from the President	1
on, Vision, & Values	3
dent and Board of Trustees	4
dent's Cabinet Members	5
ry of Johnson County Community College	6
nizational Structure	8
Department and Division Descriptions and Responsibilities	9
Performance Indicators (KPIs)	14
ram Review Processes	19
Strategic Planning	20
The Strategic Planning Process	22
Budget Development & Financial Policies	24
Budget Development Process	26
Budget Guidelines	28
Budget Cycle Calendar	30
Financial Policies	32
Revenues	36
General/Postsecondary Technical Education (PTE) Funds Revenue Budget	
General/PTE Funds Revenues by Source	39
Assessed Valuation & Mill Levy	40
Historical Mill Levy Analysis	41
Estimated Taxes for Average Residence	42
Ad Valorem Property Tax Revenues All Funds	43
Student Credit Hour Enrollment 10 Year History	44
r	dent's Cabinet Members



	Student Credit Enrollment by Residency	45
	Tuition and Fees Analysis	46
	Tuition & Fees per Credit Hour	47
	Required Student Fees Per Credit Hour History	51
	Credit Course Fee Schedule	52
	Kansas Community Colleges Tuition/Fee Rates	53
	Kansas Community Colleges Tuition/Fees In-District (Low/High)	55
	Public Two-Year Colleges Tuition & Fees	56
	Tiered Technical Education State Aid and Non-Tiered Credit Hour Grant Distribution	57
IV.	Expenses	58
	General/PTE Funds Expense Budget	60
	Number of Positions	62
	Personnel Analysis	63
V.	Summary Reports and Budgets by Fund	66
	Budget and Reserves Summary by Fund	68
	Actual Results 5 Year History General/PTE Funds	69
	Comparative Budgets General/PTE Funds	70
	Comparative Budgets Capital Outlay and Capital Outlay Debt Servi Funds	
	Comparative Budgets Adult Supplementary Education Fund	72
	Comparative Budgets Auxiliary Enterprise Fund	73
	Comparative Budgets Student Activity Fund	74
	General Fund Reports	75
	Capital Outlay/Capital Outlay Debt Service Funds Reports	115
	Adult Supplementary Education Fund Reports	117



	Motorcycle Driver Safety Fund Reports	122
	Truck Driver Training Course Fund Reports	124
	Auxiliary Enterprise Fund Reports	126
	Student Activity Fund Reports	131
VI.	Capital Expenditures	134
	Capital Expenditures Summary	136
	Facilities Master Plan Budget Summary	137
	Capital Expenditures Detail	138
	Facilities Master Plan	151
VII.	Five Year Budget Projection & Supplemental Financial Analysis	158
	Statement of Revenues & Expenses	160
	General/PTE Funds Reserve Analysis	161
	Schedule of Unencumbered Cash Reserves	162
	Capital Outlay Fund Reserve Analysis	163
	Debt Service Schedule	164
	General/PTE Funds Unencumbered Cash	165
	Integrated Postsecondary Education Data System (IPEDS) Core Expenses per Full-time Equivalent (FTE) by Function	166
	IPEDS Function Glossary	167
	Composite Financial Indicator (CFI)	169
	Workers Compensation Reserve Fund	170
	Fund Descriptions	171
	Glossary of Terms	173
	Nondiscrimination Policy	174



# Message from the President

# Dear colleagues,

We are pleased to present Johnson County Community College's budget for the 2019-2020 fiscal year.

Our Annual Budget document is an important opportunity to share information about the budget development process here at JCCC and the various factors that inform the resource allocation decisions that are made to best support the needs of our students. Our 2017-2020 Strategic Plan, Key Performance Indicators and Facilities Master Plan are just a few examples of the planning and assessment tools used in this process.

To briefly summarize, some of the key features of this year's budget include:

- The mill levy will be rolled back by .15 mills, yet the college will still receive \$4 million more in property tax revenue than in Fiscal 2019 due to increased assessed valuation in Johnson County
- Tuition rates will increase for the first time since Fall 2016 for Johnson County students (\$1), in-state students (\$2), out-of-state and international students (\$3), and the Metro Rate (\$3). Student fees will not increase. At \$94 per credit hour for in-district students for tuition and fees, JCCC's tuition rate remains among the lowest in the state of Kansas and in the region
- State funding will remain flat with amounts received during Fiscal 2019
- Staffing will remain at current levels
- Negotiated salary increases are budgeted for faculty, with an average 3% increase for other positions
- General Fund operating budgets will increase by only 1% over the Fiscal 2019 budget
- The General Fund capital budget includes a \$15 million investment in the Facilities Master Plan. This is the final General Fund obligation to the Plan, which totaled \$24 million over four fiscal years.

Through the physical transformation of our main campus, we have designed new classroom spaces and are changing existing buildings to ensure that our facilities align with student needs and support their success. In the past two years, we have constructed the new Fine Arts and Design Studios and the Hugh L. Libby Career and Technical Education Center buildings, updated our Athletics facilities, renovated academic resource spaces in the Billington Library, updated the Student Center, and are renovating the Arts and Technology Building. The success of these projects would not have been possible without the support of our students, faculty, and staff, as well as our many community partners and stakeholders.



Throughout the remainder of 2019 we will continue to commemorate JCCC's 50<sup>th</sup> Anniversary milestone; however, we won't just be reflecting on the past. We will be focusing our attention on the future, striving to serve the changing needs of our community, strengthening our partnerships with business and community leaders, and engaging in newfound educational opportunities for our employees and our students.

Thank you to our Board of Trustees and to our entire campus community for your continued support.

Sincerely,

Dr. Joseph M. Sopcich

Joseph M. Sapcich

President





# Mission, Vision & Values

From Johnson County Community College's (JCCC) Strategic Plan (Adopted 2014)

# Mission

JCCC inspires learning to transform lives and strengthen communities.

# Vision

JCCC will be a national leader through educational excellence and innovation.

# **Values**

Integrity - We hold ourselves accountable for decisions and actions.

Collaboration - We respect diversity of thought in building a culture of collaboration.

Responsiveness - We respond to the needs of our students and communities through relevant offerings.

Leadership - We pursue leadership roles in our communities and higher education.





# **President and Board of Trustees**



**Dr. Joseph Sopcich** *President* 



**Greg Musil** *Member*Term expires 2020



Angeliina Lawson Member Term expires 2022



Gerald Lee Cross, Jr.

Treasurer

Term expires 2022



Nancy Ingram Vice Chair Term expires 2020



**David Lindstrom** *Secretary*Term expires 2020



**Dr. Jerry Cook** *Chair*Term expires 2022



Paul Snider
Member
Term expires 2022



# **President's Cabinet Members**

Dr. Joseph M. Sopcich, President

Vacant - Executive Vice President Instruction and Operations

**Dr. Barbara Larson, Executive Vice President** Finance and Administrative Services

Becky Centlivre, Vice President Human Resources

Karen Martley, Vice President
Continuing Education and Organizational Development

**Dr. L. Michael McCloud, Vice President** Instruction/Chief Academic Officer

Tom Pagano, Vice President Information Services

**Dr. Randy Weber, Vice President** Student Success and Engagement

Tanya Wilson, Vice President and General Counsel

John Clayton, Executive Director
Institutional Effectiveness, Planning & Research

Chris Gray, Associate Vice President Strategic Communications and Marketing

Terri Schlicht

Executive Assistant to the President and the Board of Trustees



# **History of Johnson County Community College**

In the 1960s, residents of Johnson County began to seriously consider the creation of a local college. The area had a rapidly growing population and a good school system from which a local college could draw students, and it was hard to ignore the community college movement emerging in California, Florida, Illinois and Texas. The idea was not unopposed, however; some residents felt the county didn't need to assume the increased expenses of maintaining a college.



Then, in June 1963, the nation's leading experts in community college education gathered in Kansas City for the Midwest Junior College Conference to discuss the potential of community colleges in the U.S. Residents in Kansas City, Mo., were considering forming a large district that would probably include three community colleges. The movement was hard to resist.

Across the state line, the Johnson County Board of County Commissioners formed a committee of 18 residents to study the feasibility of a community college for Johnson County. The chairman of that committee was Dr. Wilbur T. Billington, a prominent banker with the Kansas City Federal Reserve Bank and a member of the board of education of one of the local school districts. With the help of the League of Women Voters and the American Association of University Women, the feasibility committee conducted a county-wide needs assessment that demonstrated a greater need for a local college than had heretofore been suspected. The committee began to build the case for a community college in Johnson County.

A citizens action committee was mobilized to implement the recommendation of the feasibility committee. A petition signed by all school boards in the county requested the formation of a community junior college district to be governed by six trustees elected at large. Johnson County Community College became the first new college recommended for creation under the Kansas Community Junior College Act of 1965. A special county-wide election was held in March 1967, and the proposed community college was approved by a 3-1 majority. The district was formally established in June 1967, and voters were asked to elect college trustees in September. Thirty-six people filed for the election. Among the six elected to the new board was Dr. Wilbur Billington.

In 1968, the board obtained a "no-fund warrant" to provide for interim financing until the first tax levy could be established. The board also selected the first president for the college, identified the site that would eventually become the permanent campus and developed the first mission statement for the college.

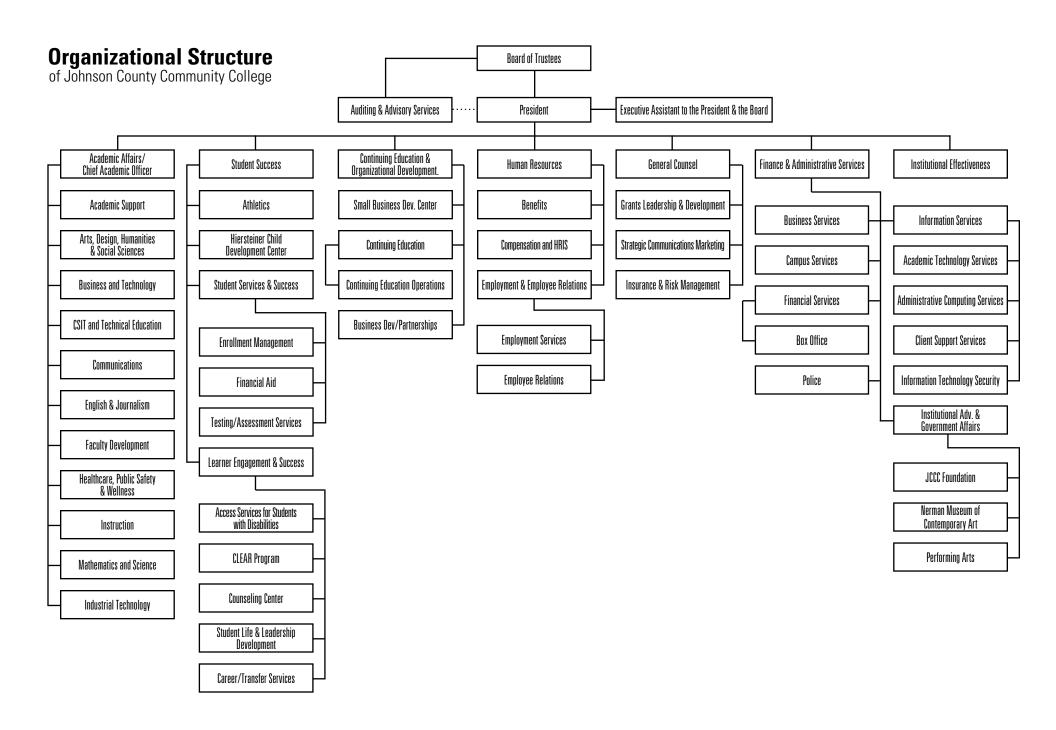


In 1969, county residents voted approval of \$12.9 million in general obligation bonds to purchase more than 200 acres in Overland Park, which would turn the idea for a college campus into a reality. In the meantime, the first JCCC classes were conducted in leased facilities in Merriam that fall. Initial enrollment was 1,380 students.

Three years later, in the fall of 1972, classes and all operations were moved to the permanent campus at College Boulevard and Quivira Road. Nearly 100 full-time faculty members were teaching more than 3,600 students.

Over the years, JCCC has continued to expand its student enrollment, instructional program, faculty and staff, and physical facilities to meet the needs of the community. Today, more than 44,000 credit students and continuing education students enroll at JCCC each year. Full-time faculty and staff number approximately 1,000, with another 1,700 people working part time. A full range of undergraduate credit courses is available, forming the first two years of most college curricula. In addition, more than 50 one- and two-year career and certificate programs are offered to prepare students to enter the job market in high employment fields.

JCCC is one of the state's largest institutions of higher education and a board member of the League for Innovation in the Community College.





# **Key Department and Division Descriptions and Responsibilities**

#### Office of the President

Johnson County Community College is led by President Joseph M. Sopcich. Along with the seven members of the Board of Trustees, he is responsible for the overall direction of the College. He is supported by the College's officers and deans, and collectively they work together to make experiences at JCCC both enjoyable and rewarding.

#### **Academic Affairs and Operations**

Led by the Chief Academic Officer, Academic Affairs and Operations includes all of the Instructional divisions of the College, including Arts, Humanities and Social Sciences; Business; Career/Technical Education; Communications; Computer Science and Information Technology; English and Journalism; Healthcare Professions and Wellness; Mathematics; Science and Technology. Academic Affairs also houses the Academic Support division, which includes distance learning and the Billington Library, and other instructional programs such as Community Based Learning, International Education, Honors, and operations such as curriculum management and scheduling.

# **Auditing and Advisory Services**

Audit and Advisory Services provides services to college departments to assist them in achieving their business objectives and serves as an independent appraisal function for management.

When auditing a department or function, the primary objectives are to ensure that:

- Assets and records are protected.
- Reliability and integrity of information is intact.
- Resources are being used economically and effectively.
- The college is in compliance with laws and regulations.
- Goals and objectives are being met.

In addition, the Internal Audit Services department provides accounting services for the JCCC Foundation and facilitation services to departments and groups upon request.

Code of Ethics includes policy and guidelines concerning conflict of interest, policy review, disclosure, voting and substantial business practices.

Internal Audit Policy includes board policy on the role and responsibilities of the department.

The Audit and Advisory Services department reports to the Board of Trustees and maintains a "dotted line" organizational reporting to the college President.



## **Campus Services**

Campus Services provides cost-effective and high-quality support and administrative services to our campus including facility planning, housekeeping services, maintenance and grounds, transportation services and campus recycling.

# **Continuing Education and Organizational Development**

Johnson County Community College's Continuing Education branch offers more than 2,600 courses and programs that enhance career development and personal enrichment. Non-credit courses and contract training increase knowledge and skills while boosting job productivity and career potential. Traditional credits are not earned toward a degree, but you may earn CEUs (continuing education units), certifications and licensure within various professional education programs.

#### **General Counsel**

The Office of General Counsel (OGC) manages the College's legal affairs in all areas of the law applicable to JCCC as an institution of higher education. The OGC's primary goals are to mitigate and to manage legal risks/expenses; this is accomplished by: providing on-demand legal services/guidance to all College departments, overseeing claims/litigation management and operating a preventative law program to anticipate and/or avoid legal issues. Additionally, the OGC regularly advises the JCCC Board of Trustees with respect to governance matters and serves as a liaison to external organizations, such as: regulatory and legislative bodies, courts and the Attorney General's office.

#### **Human Resources and Benefits**

The Office of Human Resources is dedicated to the College's mission of inspiring learning to transform lives and strengthen communities through educational excellence and innovation. The HR department strives to provide exceptional customer service with timely and accurate information on topics including benefits/total rewards, college policies, compensation, employee relations, employment services, faculty master agreement, health and wellness, professional development, and talent acquisition.

The HR department respects diversity of thought in building a culture of civility and inclusion through a collaborative work environment where all members of the college community are treated with dignity and respect. They also provide coaching and resources to support all employees in their professional development.

#### **Institutional Effectiveness**

The Office of Institutional Effectiveness, Research and Planning leads, monitors, and evaluates the College's planning processes to ensure they align with the College's mission, strategic goals and external compliance requirements.



Office members serve as advocates for data-informed decision-making processes and supports continuous quality improvement efforts by providing clear, consistent and insightful data analyses.

# **Student Success and Engagement**

The Student Success & Engagement branch provides student support services aligned with the College's access and completion goals. Student services departments include: Admissions, Credit Enrollment, Financial Aid, International and Immigrant Student Services, Student Records, Testing Services, and Veteran Services. Learner Engagement departments include: Access Services for Student with Disabilities, Transfer and Career Development, Counseling and Advising, and Student Life and Leadership. Other departments in the branch include athletics and the Hiersteiner Child Development Center. The branch also manages issues related to student conduct, Title IX sexual misconduct, and ADA compliance.

#### **Financial Services**

The Financial Services department supports the college's financial policies and procedures. Financial Services is responsible for preparation of the college's <u>official fiscal reports</u> and annual budget, and also includes the Payroll Department, the Bursar's Office, Accounts Payable, Accounting Services and Grants Accounting.

#### **Information Services**

JCCC's Information Services branch is a higher education standard-setting technology organization that is aligned with the institution and focused on making technology invisible for students, faculty and staff. Through this alignment and focus, the branch delivers customer-driven improvements while implementing and maintaining the infrastructure of a stable information technology department.

#### **Institutional Advancement**

To further the JCCC mission, strategic goals and initiatives, the Foundation strives to provide access to the college for all students; advance excellence through the development of community leadership, business partnerships and financial support; and promotes cultural activities to enrich the college and the community.

#### **Insurance and Risk Management**

The Insurance and Risk Management department purchases and manages the various property and casualty insurance policies needed by JCCC.



## **Marketing Communications**

The Marketing and Communications division promotes the college, its mission, its programs and its opportunities to students and the general public through a variety of communication vehicles and media.

#### **Police**

The Johnson County Community College campus police department provides service 24 hours a day, 7 days a week.

The police department, which consists of 20 sworn law enforcement officers, a detective, an emergency preparedness manager and 12 civilian employees under the auspices of the executive vice president for finance and administrative services, is an integral part of the college's dedication to developing and maintaining a safe and secure campus through the cooperative efforts of many college departments.

All police officers are professionally trained and state of Kansas certified, with the same authority as any police officer within the state of Kansas. JCCC police officers are commissioned law enforcement officers with the right to arrest, in accordance with the laws of this state, any person for violation of state law or applicable county or city ordinances when such violations occur on any property or facilities which are under the guidance, supervision, regulation or control of Johnson County Community College.

The department provides a full range of police services, including, but not limited to:

- Investigating all crimes committed which could result in an arrest and/or prosecution for the offense
- Providing crime prevention and community services programs
- Emergency Management
- Enforcing traffic laws
- Maintaining crowd control for campus special events

The department maintains a close liaison with local, state and federal law enforcement agencies in implementing and coordinating campus law enforcement operations.

The department understands the overall academic mission of the college and strives to play a vital role in enhancing that mission. Concern for the community's well-being, a desire to provide service and assistance whenever possible and a constant desire to support the academic environment are all factors inherent in the department's daily operations and policies.



# **Procurement and Auxiliary Services**

Procurement Services provides high quality purchasing-related services in support of the diverse JCCC population (students, faculty, staff and community), thereby promoting the institutional commitment to provide exceptional educational programs and services by creating the opportunity to achieve a greater level of professional excellence.

Additionally, Procurement Services facilitates the expenditure of JCCC funds in a manner that assures the greatest ultimate value per dollar expended, considering factors such as cost, quality, efficiency and sustainability. Our staff creates and maintains goodwill through open communication and relationships with employees, vendors, and the general public, accordingly establishing a strong foundation of honesty, integrity and fairness to all with ethics being paramount.

Auxiliary Services provides exemplary customer service to JCCC's internal and external customers. This includes functions such as the Bookstore, Dining Services, Document Services, and the Warehouse.



# **Key Performance Indicators: Focusing on Student Success**

The college uses facts and data to measure our students' progress, holding ourselves and others accountable for achieving higher levels of student success. We strategically align college activities toward student success and hold ourselves and others accountable for it. We set high expectations and develop a plan that includes key performance indicators (KPIs) that tell us how well our students – and our programs – are doing. We compare our performance against peer institutions, and different areas develop a set of improvement strategies to help achieve the targets.

JCCC's key performance indicators

- Measure student success
- Are nationally accepted indicators
- Can be used as benchmarks to assess JCCC's performance against the performance of peer institutions
- Provide institutional focus and accountability

JCCC's key performance indicators are detailed on the following page.



# **JCCC Key Performance Indicators**

Key Performance Indicators (KPIs) aligned with the 2017-2020 Strategic Plan continue to be a central way to measure the college's performance.

Metric	Target	JCCC	Benchmark: Peer 75th %ile	Benchmark: National 75th %ile
	Stude	nt Success		
Course Success Rate	80%	79%	78%	81%
Full-time Graduation Rate	30%	24%	28%	33%
Full-time Success Rate	50%	44%	51%	52%
Part-time Graduation Rate	20%	14%	20%	17%
Part-time Success Rate	30%	24%	37%	34%
Credit Student Awards	2,958	2,918	2,591	1,340
Non-credit Awards	2,250	2,136	N/A	N/A
	Student Satisfaction			
Instructional Effectiveness	0.50	0.52	N/A	0.63
Registration Effectiveness	0.50	0.37	N/A	0.58
Safety and Security	0.50	0.64	N/A	0.71
Advising and Counseling	0.50	0.58	N/A	0.73
Student Centeredness	0.50	0.32	N/A	0.50
Employee Engagement				
Alignment with Goals	75%	56%	85%	59%
Communication and Resources	75%	46%	64%	41%
Trust in Senior Leaders	75%	47%	79%	61%
<b>Enrollment</b>				
Fall	18,824	18,373	15,941	8,335
Academic Year	29,936	29,145	26,581	12,628
Non-credit Unduplicated	16,000	15,938	N/A	13,243
Financial				
Composite Financial Indicator	4.00	5.93	6.43	5.35
Cost per Full-time Equivalent	N/A	\$15,513	\$13,176	N/A

Metrics as of July 2019

8.9.19

Targets (Strategic Plan 17-20)

JCCC Office of Institutional Effectiveness, Planning & Research

#### **Course Success Rate**

### Strategic Plan Institutional Priority: Academic Success

**Definition:** Total passing grades (A, B, C, P) divided by the total grades (A, B, C, D, F, P, W) of students who enrolled in college-level credit courses. This excludes incomplete grades, audit-only courses and developmental courses. Benchmark data is provided through the National Higher Education Benchmarking Institute.

## **Full-Time Graduation Rates**

#### Strategic Plan Institutional Priority: Academic Excellence, Student Success

**Definition:** The full-time, first-time degree-seeking cohort graduation rate is calculated by dividing the number of students who successfully completed a degree or certificate within 150% of normal time (six years) by the number of students who were initially enrolled as a full-time, first-time, degree-seeking student at JCCC. The benchmark data is provided through the Integrated Postsecondary Educational Data System (IPEDS).

#### **Full-Time Success Rate**

## Strategic Plan Institutional Priority: Academic Excellence, Student Success

**Definition:** The full-time, first-time degree-seeking cohort success rate is calculated by dividing the number of students who successfully completed a degree or certificate or transferred to another institution by the number of students who were initially enrolled as a full-time, first-time, degree-seeking student at JCCC. The benchmark data is provided through the Integrated Postsecondary Educational Data System (IPEDS).

#### **Part-Time Graduation Rate**

#### Strategic Plan Institutional Priority: Academic Excellence, Student Success

**Definition:** The part-time, first-time degree-seeking cohort graduation rate is calculated by dividing the number of students who successfully completed a degree or certificate within 150% of normal time (6 years) by the number of students who were initially enrolled as a part-time, first-time, degree-seeking student at JCCC. The benchmark data is provided through the National Community College Benchmarking Project.

#### **Part-Time Success Rates**

#### Strategic Plan Institutional Priority: Academic Excellence, Student Success

**Definition:** The part-time, first-time degree-seeking cohort success rate is calculated by dividing the number of students who successfully completed a degree or certificate or transferred to another institution by the number of students who were initially enrolled as a part-time, first-time, degree-seeking student at JCCC. The benchmark data is provided through the National Community College Benchmarking Project.

# **Credit Student Awards**

#### **Strategic Plan Institutional Priority:** Student Success

**Definition:** Credit student awards are the annual number of degrees and certificates granted by the College as reported to the National Center for Educational Statistics. The benchmark data is provided through the Integrated Post-Secondary Educational Data System.

### **Non-credit Awards**

#### Strategic Plan Institutional Priority: Student Success

**Definition:** Non-credit student awards are the annual number of certifications and completions granted by the College. There are no benchmarking data currently available for this metric.

# Noel-Levitz: Student Satisfaction – Instructional Effectiveness Strategic Plan Institutional Priority: Academic Excellence

**Definition:** Assesses students' academic experience, the curriculum and the campus's overriding commitment to academic excellence. This comprehensive scale covers areas such as the effectiveness of faculty in and out of the classroom, content of the courses and sufficient course offerings. The *Student Satisfaction Inventory* measures both satisfaction and importance of unique items and then calculates a **gap score between the perceptions**. A larger gap score identifies areas in need of institutional resources to best leverage the students' expectations. The smaller the gap score, the better the outcome. The benchmark data is provided by the vendor Ruffalo Noel-Levitz.

# Noel-Levitz: Student Satisfaction – Registration Effectiveness Strategic Plan Institutional Priority: Student Success, Operational Excellence

**Definition:** Assesses issues associated with registration and billing. Additionally, this scale measures the College's commitment to making the registration process as smooth and effective as possible. The *Student Satisfaction Inventory* measures both satisfaction and importance of unique items and then calculates a gap score between the perceptions. A larger gap score identifies the area the institution should focus resources to best leverage the students' expectations. The benchmark data is provided by the vendor Ruffalo Noel-Levitz.

# Noel-Levitz Student Satisfaction – Safety and Security Strategic Plan Institutional Priority: Operational Excellence

**Definition:** Assesses the institution's responsiveness to students' personal safety and security on campus. This scale measures the effectiveness of both security personnel and campus facilities. The *Student Satisfaction Inventory* measures both satisfaction and importance of unique items and then calculates a gap score between the perceptions. A larger gap score identifies area the institution should focus resources to best leverage the students' expectations. The benchmark data is provided by the vendor Ruffalo Noel-Levitz.

# Noel-Levitz Student Satisfaction – Advising and Counseling

Strategic Plan Institutional Priority: Student Success, Operational Excellence

**Definition:** Assesses the comprehensiveness of the academic advising program. Academic advisors (and counselors) are evaluated on the basis of their knowledge, competence and personal concern for student success, as well as on their approachability. The *Student Satisfaction Inventory* measures both satisfaction and importance of unique items and then calculates a gap score between the perceptions. A larger gap score identifies area the institution should focus resources to best leverage the students' expectations. The benchmark data is provided by the vendor Ruffalo Noel-Levitz.

# Noel-Levitz: Student Satisfaction – Student Centeredness Strategic Plan Institutional Priority: Student Success, Operational Excellence

**Definition:** Assesses the campus's efforts to convey to students that they are important to our institution. This scale measures the extent to which students feel welcome and valued. The *Student Satisfaction Inventory* measures both satisfaction and importance of unique items and then calculates a gap score between the perceptions. A larger gap score identifies area the institution should focus resources to best leverage the students' expectations. The benchmark data is provided by the vendor Ruffalo Noel-Levitz.

## **Employee Engagement – Alignment with Goals**

Strategic Plan Institutional Priority: Employee Engagement

**Definition:** An aggregate view of employees' perceptions of the College's plans for the future and how the employee fits into those plans. The benchmarks are provided by the vendor Quantum Workplace. "Best Places to Work" (BPTW) are organizations that are high performing while "Engagement" includes all higher education organizations that participated in the survey.

# Employee Engagement – Communication and Resources Strategic Plan Institutional Priority: Employee Engagement

**Definition:** An aggregate view of employees' perceptions of collaboration and communication across the organization. The benchmarks are provided by the vendor Quantum Workplace. "Best Places to Work" (BPTW) are organizations that are high performing while "Engagement" includes all higher education organizations that participated in the survey.

# Employee Engagement – Trust in Senior Leaders Strategic Plan Institutional Priority: Employee Engagement

**Definition:** An aggregate view of employees' perceptions of senior leadership's ability to lead the organization. The benchmarks are provided by the vendor Quantum Workplace. "Best Places to Work" (BPTW) are organizations that are high performing while "Engagement" includes all higher education organizations that participated in the survey.

#### **Credit Enrollment - Fall**

**Strategic Plan Institutional Priority:** Academic Excellence, Student Success, Employee Engagement, Community Engagement, Operational Excellence

**Definition:** The first chart measures the fall headcount in credit courses while the second chart measures the unduplicated credit enrollment across the academic year.

## **Continuing Education – Seats Filled**

Strategic Plan Institutional Priority: Operational Excellence

**Definition:** Measures the enrollment of in non-credit courses, workshops, and training. The target is set based on expected enrollment projections.

# **Composite Financial Indicator**

Strategic Plan Institutional Priority: Operational Excellence

**Definition:** A combination of four core financial ratios monitored by the Higher Learning Commission into a single score of institutional financial health. Benchmark data is provided through the National Higher Education Benchmarking Institute.

#### **Cost per Full-time Equivalent**

**Definition:** Cost per full-time equivalent is calculated by dividing the total expenses for the essential education activities of the institution by the full-time equivalent student count. Core expenses include expenses for instruction, research, public service, academic support, student services, institutional support, operation and maintenance and other operating expenses. Core expenses exclude expenses related to auxiliary enterprises. Full-time equivalent student is calculated by taking the total number of annual credit hours generated by the College divided by 30 credit hours (or a full-time student load) to provide a meaningful combination of full-time and part-time students. The benchmark data is provided through the Integrated Postsecondary Educational Data System (IPEDS).



# Program Review Processes: Academic Program Review and Administrative & Service Area Review

The College uses the Program Review process to guide decisions and actions. The Academic Program Review and Administrative & Service Area Review processes have overlapping goals of serving the needs of students through alignment of campus resources and priorities with the College's mission and strategic plan. Both are coordinated by staff in the Office of Assessment, Evaluation and Institutional Outcomes.

### **Academic Program Review**

Academic Program Review, Planning and Development allows program faculty and staff to lead a purposeful and continuous cycle of improvement through two related processes:

Comprehensive Academic Program Review and Annual Planning and Development. Both the comprehensive and annual processes are integral parts of an overall institutional evaluation, planning and development process with the following goals to:

- Ensure that academic programs remain focused on student success and serving the needs of the community;
- Increase coherence of academic program development and innovation;
- Enhance the quality of academic programs by assessing program strengths and challenges;
- Align academic program needs and campus priorities with the planning and budget process; and
- Ensure that program priorities are consistent with the College's mission and strategic plan.

#### Administrative & Service Area Review

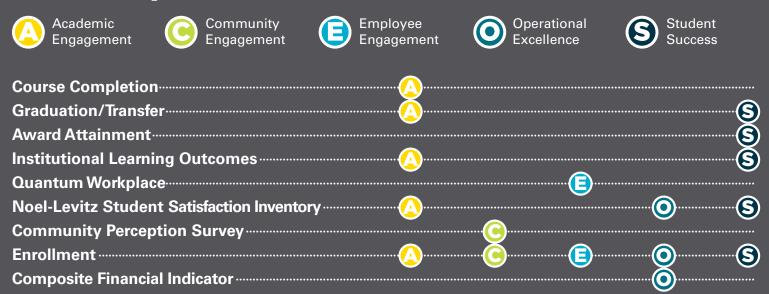
Administrative and Service Area Review, Planning and Development allows administrative staff to lead a purposeful and continuous cycle of improvement through two related processes: Comprehensive Administrative and Service Area Review and Annual Planning and Development. Both the comprehensive and annual processes are integral parts of an overall institutional evaluation, planning and development process with the following goals to:

- Reduce administrative costs as a percentage of total expenditures;
- Streamline business processes;
- Reallocate resources from administrative functions toward direct student success activities; and
- Ensure that area priorities are consistent with the College's mission and strategic plan.

I. Strategic Planning

# The Strategic Planning Process Annual **Initial Analysis Budget** • Community Conversations • Environmental Trends Best Practices **Evaluating** Deployment **Process** 3-Year Strategic Plan **Process** External & Internal Inputs • Faculty, Staff and Student Surveys • Intentional and Productive Open Communication Reporting **Monitoring** • Full Transparency

# **Key Performance Indicators (KPIs)**





jccc.edu/strategicplan2020

innovation.



Johnson County Community College continuously evaluates how we serve our students and community. We hold ourselves accountable for helping students achieve higher levels of success.

To accomplish our goals, we use data to measure student

progress, including key performance indicators like persistence, retention, and graduation rates.

We compare our performance through benchmarks to that of nationally identified peer institutions. Our priority strategies are those that make a significant, positive difference in student success at JCCC.

Responding to the needs of students and our community is how JCCC continues to inspire learning to transform and strengthen communities.

In Spud

Joe Sopcich

President, Johnson County Community College

# Strategic Plan 2017-2020

# **PRIORITY 1:** Academic Excellence

JCCC employees create and maintain an environment where the highest levels of academic achievement for students is fostered.

- Use Program Review to determine relevant offerings.
- Align student goals with academic planning and timely meeting of goals.
- Employ highest caliber faculty and ensure student access to them.

# **PRIORITY 2:** Student Success

The comprehensive programs and services at JCCC are aligned to help students reach their diverse educational goals.

- Student Success model identifies students' intent upon entry and develops pathways and strategies for success throughout educational journey.
- Provide comprehensive campus engagement opportunities to strengthen students' college experience.
- Foster community and transfer partnerships to create broad opportunities for students.

# **PRIORITY 3:** Employee Engagement

JCCC employees take pride in the College's mission and in their contributions to its success.

- Attract and retain high caliber people committed to their professions.
- Establish formal and informal communication structures to solicit improvement ideas.
- Provide professional and personal development and recognition opportunities for individuals and teams.

# **PRIORITY 4:** Community Engagement

JCCC engages locally, regionally, nationally, and internationally to provide experiences for the community.

- Convene activities that strengthen learning and interaction.
- Maximize partnerships to enrich economic development and civic engagement.
- Pursue exchange of diverse voices, thoughts, interactions, and practices.

# **PRIORITY 5:** Operational Excellence

JCCC reviews the effectiveness of programs, services, and practices as part of ongoing commitment to operational improvement.

- Enhance facilities to ensure relevant, functional spaces.
- Continually review and adapt operations to best serve students, employees, and community.
- Ensure students benefit from holistic approach to sustainability.

jccc.edu/strategicplan2020



# II. Budget Development & Financial Policies



# **Budget Development**

# **Budget Development Process**

The College's annual budget process determines how resource allocations are made to support operations and strategic initiatives. JCCC's processes for building budgets are led by administrative staff in the Financial Services department. Approximately 135 Budget Administrators representing campus instructional and administrative areas perform the tasks related to budget development for their respective areas. The Budget Administrators use the College's Banner system and Salary Planner, along with applications for Information Technology Planning (ITP), Remodels and Capital Equipment to request budget resources. During the annual budget development cycle, Financial Services staff provide regular updates to the President's Cabinet, who provide leadership on budget decisions to help ensure that budgets are built to accomplish the College's strategic goals.



Each December, college administration brings forward recommendations to the Board of Trustees in order to establish annual budget guidelines regarding projected revenues and expenditures. After the budget guidelines are approved by the Board, the departmental budget administrators, Deans and Vice Presidents work to put together their respective budget requests for the subsequent year. Requests for human resources (staffing) are made through the annual planning and budgeting process with all requests for new or replacement positions reviewed by the President's Cabinet. In mid-February, Financial Services staff

compiles preliminary budget data and presents it to President's Cabinet, who engage in review and prioritization exercises based upon available funding. After an annual Budget Workshop in April, the Board of Trustees approves the College's annual management budget in May. The legal budget is filed in August after a public hearing, in connection with the statutory reporting deadlines for the State of Kansas.

Financial Services staff also prepares a five year budget projection for longer range planning purposes. The five year model is shared with the Management Committee of the Board of Trustees on an annual basis.

In order to ensure that fiscal resources are aligned with opportunities or emerging needs outside of the annual budget process, the College's general fund budget includes contingency funding at the President, EVP for Instruction and EVP for Finance & Administration's branch levels. Additionally, a cost center for Developing Programs exists within the Chief Academic Officer's budget, providing budget funds for instructional innovation.



# **Basis of Accounting**

The College's general ledger accounting system is maintained on an accrual basis. At fiscal year-end (June 30), the College's annual financial statements are prepared in accordance with accounting principles generally accepted in the United States of America. The year-end financial statements are audited by an independent public accounting firm, in compliance with the College's policy.

# **Basis of Budgeting**

The College prepares its budget according to Kansas statutes on a cash basis. The primary difference between cash basis and accrual basis relate to timing of recorded revenues, expenditures and encumbrances.

## **Amending the Budget**

If the College determines that it is necessary to exceed its original budget spending authority due to an extraordinary event or circumstance, the additional spending must be approved by the Board of Trustees. Once approved, the College must submit an amended budget certificate to the Johnson County Clerk and to the State of Kansas.

# JOHNSON COUNTY COMMUNITY COLLEGE UPDATED BUDGET GUIDELINES

FY 2019-2020

# 1) Unencumbered Cash Balances

Unencumbered cash balances will be maintained in accordance with Board policy ¶ 210.07.

# 2) Assessed Valuation & Property Tax Levy

The FY 2019-20 budget will be prepared on the assumption that assessed valuation will increase by 5.75%. The College's property tax levy will be reduced by .15 mills from 9.266 to 9.116 mills.

# 3) Enrollment

The FY 2019-20 budget will reflect a 6% reduction in credit hour enrollment from the FY 2018-19 budget.

# 4) Tuition Cost per Credit Hour

Tuition rates for FY 2019-20 will increase by \$1 per credit hour for Johnson County students (\$94), \$2 per credit hour for in-state students (\$112), and \$3 per credit hour for out-of-state students (\$223), and the Metro Rate (\$138).

# 5) State Aid

The FY 2019-20 budgeted state operating grant will remain flat with the amount received in FY 2018-19.

# 6) Salary and Benefits Budgets

The total number of budgeted full-time faculty and staff positions will not increase. This does not preclude appropriate reallocation of positions. An average 3.0% salary increase will be budgeted pursuant to the Master Agreement.

# 7) Staff to Recommend Operating Budget Priorities

College staff will recommend operating budget priorities for consideration. These recommendations will be informed by ongoing planning and assessment efforts, including the College's Strategic Plan, the Facilities Master Plan, Key Performance Indicators (KPIs), Instructional Program Review, and Administrative & Service Area Reviews among others. All budgeted line items will be supported by the appropriate justification.

# 8) Base Budgets for Operating Budgets

The two previous prior years and the current year-to-date actual results will serve as the base budgets for the FY 2019-20 operating budgets.

# 9) Capital Budgets - General Fund

Capital budgets in the General Fund include a \$15M allocation to support projects identified in the Facilities Master Plan, \$1M for continued work on Active Learning Classrooms, as well as funding for other capital needs. Replacement of technology, furniture and equipment will be based on applicable replacement cycles.

# 10) Debt Service - General Fund

The General Fund budget will include \$1.9M for principal & interest due on the \$50 million Series 2017 Certificates of Participation.

# 11) Capital Budgets - Capital Outlay Fund

The FY 2019-20 Capital Outlay Fund budget will include revenue from the .5 mill tax levy, which extends until June 30, 2021. Approximately \$2M will be budgeted for debt service in repayment of the Series 2016 Capital Outlay Bonds, \$2M will be budgeted for annual capital repairs and maintenance, and \$1.7M will be allocated to complete the Resource Center consolidation per the Facilities Master Plan.

# JOHNSON COUNTY COMMUNITY COLLEGE BUDGET CYCLE CALENDAR

FY 2019-2020

SEPTEMBER	Budget Tasks		
25	Cabinet discussion of 2019-20 Budget calendar & guidelines		
OCTOBER	Budget Tasks		
3	Budget calendar and guidelines review with the Management Committee		
29	Distribute FY 2019-20 Proposed Budget Cycle Calendar to Budget Administrators		
29	Budget Administrators receive Excel worksheet(s), <i>Proposed Budget Based on Actuals</i> , that reflect two prior year actual expenditures to assist in developing a proposed budget and justification		
29	Technology Process Improvement Project Request System opens in Team Dynamix		
29	Remodel Requests for FY 2019-20 construction, renovation/remodeling, and equipment installation requests can be input in Team Dynamix		
29	Replacement Capital Equipment reports are available for review		
29	Self-Service Budget Development and the Capital Schedule are available for entry		
NOVEMBER	Budget Tasks		
30	Remodel Requests should be input into Team Dynamix. Approved requests will be costed out by Campus Services and further prioritized		
30	Instructional program reviews and Administrative and Service Area reviews are finalized and submitted into Xitracs		
DECEMBER	Budget Tasks		
5	Budget planning discussion and approval of FY 2019-20 budget calendar and guidelines with the Management Committee		
13	Budget planning discussion and approval of FY 2019-20 budget calendar and guidelines with the Board of Trustees		
14	Budget Administrators receive FY 2019-20 approved budget guidelines		
JANUARY	Budget Tasks		
17	Budget Kickoff Meeting for FY 2019-20 Hudson Auditorium 1:30 to 3:00 p.m.		
17	Information Technology Planning (ITP) reports are sent out for review		
17	Position Audit/Change and Communication Stipend Requests for FY 2019-20 are due to Human Resources		
FEBRUARY	Budget Tasks		
8	Proposed budget spreadsheets should be submitted to supervisors for review		
8	Information Technology Planning (ITP) requests should be submitted to Information Services		
8	Technology Process Improvement Project Requests due		
FEBRUARY	Budget Tasks		
21	Approved budget spreadsheets should be input into Self-Service Budget Development and available for review by Vice Presidents, Deans, and Directors with justification of all line items		

Requests for resources associated with Strategic Planning initiatives should have Cabinet			
level approval and be submitted to the Budget Office Approved capital equipment requests should be input into the Capital Schedule (new &			
replacement items)			
Initial budget review by President/Cabinet			
Budget Tasks			
Budget review and prioritization by Cabinet			
Budget review and prioritization by Cabinet			
Budget review and prioritization by Cabinet (Spring Break)			
Budget review completed by Cabinet			
Budget Tasks			
Progress report to Management Committee on development of FY 2019-20 Budget			
Workshop for Board of Trustees to discuss proposed FY 2019-20 Budget			
Budget Tasks			
Board of Trustees' action on FY 2019-20 Management Budget			
Budget Tasks			
Load FY 2019-20 Management Budget into accounting system			
Budget Tasks			
Management Committee review of budget status			
Board of Trustees approve Notice of Public Hearing for the FY 2019-20 Legal Budget			
Publication of Notice of Public Hearing in official College newspaper			
Budget Tasks			
Public hearing for FY 2019-20 Legal Budget			
Adoption of FY 2019-20 Legal Budget by Board of Trustees			



#### **Financial Policies**

The College Board of Trustees sets the budget and local tax levy and governs the college by adopting recommended college policies. Following are the Financial Policies of the College, which were adopted by the Board and are reviewed regularly by administrative staff. For a complete list of Board Policies, please refer to the JCCC Board Policies and Procedures.

#### **Budgeting Policy**

The President or his/her designee shall annually prepare a Management Budget of estimated income and expense on a fiscal year basis for presentation to the Board of Trustees ("Board"), along with a recommended mill levy sufficient to finance that part of the budget which is not financed by anticipated state aid, student tuition, federal aid or other sources of income.

The Board shall approve the Management Budget on or before the last day of the then-current fiscal year. The adoption of the Management Budget by the Board indicates that approval is given to make salary adjustments and purchase goods and services provided for in the budget in accordance with applicable policies and procedures.

The President shall have the authority to approve reallocations within the approved budget. The President or his/her designee will semiannually submit to the Board a report identifying reallocations in accordance with procedures established for such reporting.

The Board will publish notice of the time and place of a public hearing on the proposed Legal Budget in an official newspaper of the College at least ten (10) days prior to the date set for the public hearing.

Subsequent to the public hearing, the Board of Trustees shall adopt the Legal Budget in the form prescribed by the Kansas Board of Regents. The College will file with the County Clerk and the Kansas Board of Regents a copy of the adopted Legal Budget, with proof of publication, on or before the date required by law each year.

At the June 30 fiscal year-end, unexpended General/Post-Secondary Technical Education Fund budget balances will "expire" and such budget balances will carry forward into the beginning cash of the General/Post-Secondary Technical Education Funds for the subsequent fiscal year.

#### **Capital Funding Policy**

It shall be the policy of Johnson County Community College to identify all viable internal, external and statutory financing sources of capital funding and to select, for each project, the method of funding which best meets the needs of the College. The College has options for capital funding including but not limited to:

#### 1. Cash

The College may fund capital improvements on a pay-as-you-go basis from the cash reserves or current budgets of the College.



#### 2. Capital Outlay Fund

The College may create a capital outlay mill levy, not to exceed two mills or as otherwise provided by law (See K.S.A. 71-501), to fund capital improvements. The College may issue capital outlay general obligation bonds once a capital outlay mill levy has been established, as provided for under K.S.A. 71-501 et seq. The bond proceeds would be used to fund the capital improvements, and the capital outlay mill levy would be used to secure the debt and repay the bond holders.

#### 3. General Obligation Bonds

The College may issue general obligation bonds and create a general obligation bond mill levy, as provided for under the authority of K.S.A. 71-501 et seq., to fund capital improvements. The bond proceeds would be used to fund the capital improvements, and the mill levy would be used to secure the debt and repay the bond holders.

#### 4. Revenue Bonds

The College may issue revenue bonds to fund capital improvements in its auxiliary enterprise areas, as provided for under the authority of K.S.A. 76-6a15 et seq. The bond proceeds would be used to fund the capital improvements, and the revenues from the operation of the auxiliary enterprise would be used to secure the debt and repay the bond holders.

#### 5. Certificates of Participation/Lease Purchase Agreements

The College may issue certificates of participation, representing interests in a lease purchase agreement, under the authority of K.S.A. 71-201 and in accordance with K.S.A. 10-1116c, to fund capital improvements. The proceeds from the sale of the certificates would be used to fund the capital improvements. The issue documents would include a lease purchase agreement against the capital improvement to secure the debt. The College would schedule lease payments into its annual budget each year.

#### **Debt Management Policy**

It shall be the policy of Johnson County Community College to manage its financial affairs in a manner which will help secure and maintain high quality bond ratings. The objective of this Policy is to maintain the College's ability to incur debt as necessary, at minimal interest rates, without endangering the College's ability to finance essential services. Recognizing that there are various debt financing methods available to the College, alternative sources of capital funding should be explored before debt is issued.

College personnel and the College's financial advisor shall monitor the municipal bond market for opportunities to obtain interest savings by refunding or refinancing outstanding debt. As a general rule, the present value savings of a particular refunding should equal or exceed 3% of the refunded maturities.

However, situations may arise where the College may elect to proceed with a refunding at a lower present value savings, such as debt restructuring, or to provide for future borrowings.



As a general rule, refinancing or restructuring will not be used as a means to extend maturity dates of the original debt.

#### **Investment Policy**

The Board of Trustees ("Board") authorizes the investment of temporary idle cash to be administered by the President or his/her designee. The Board authorizes the President or his/her designee to act as its agent in matters relating to the purchase of investments and acceptance of safekeeping receipts.

The objective of the investment policy is to ensure that all revenues received are promptly recorded and deposited. Those funds not immediately required to meet payment of obligations will be placed in an interest bearing account according to the following objectives:

- Safety: Investments will be made in a manner which ensures preservation of principal. Financial
  institutions that receive College funds must pledge qualified securities with a market value equal
  to 105% of deposits in excess of FDIC coverage.
- Liquidity: Investments will be made after careful consideration of future expected liabilities. The
  cash position of the College will be maintained at a level adequate to meet these requirements.
  Maturities on these investments will be selected in such a way as to provide income stability.
- Yield: Investments will be made with the expectation of a reasonable rate of return while maintaining prudent investment principles. A competitive bid process will be used to encourage a favorable yield.
- Fiduciary Trust: Investments will be managed with a degree of professionalism that is worthy of the public trust. Investment officials will avoid any transaction that might erode the public confidence. Investment activities will be performed under appropriate systems of internal controls and will be subject to internal and external audit procedures.
- The portion of funds at the Municipal Investment Pool should not regularly exceed 10% of total funds available for investment. There may be short periods of time between the distribution of funds from government entities and investment of those funds when the amount at the Municipal Investment Pool exceeds 10%.

Investments will be made in only those instruments authorized by applicable Kansas statutes (K.S.A. 12-1675 through 12-1678a), including but not limited to:

- Time deposits and open accounts
- Certificates of deposit
- Repurchase agreements
- Temporary notes or no-fund warrants
- U.S. Treasury notes or bills
- The Municipal Investment Pool



#### **Cash Reserves Policy**

The objective of the reserve policy is to provide adequate resources for cash flow and contingency purposes and to help ensure stable tax rates.

It is the policy objective of the College to maintain a minimum General Fund reserve balance throughout the year of 25% of the General Fund budget, to be used for cash flow purposes and to mitigate risks such as revenue shortfalls or unanticipated expenditures. The funds will be used to avoid cash flow interruptions, generate interest income, and avoid the need for short-term borrowing.

A balance larger than this minimum policy calculation amount may be maintained periodically.

If the College's General Fund reserve falls below the minimum policy calculation, the President or his/her designee will submit a recommended plan to the Board of Trustees to rebuild the reserve to the minimum level.

#### **Accounting System Policy**

The President or his/her designee shall develop and implement a chart of accounts, a system of financial accounting and procedures which are necessary to ensure that all funds received and disbursed by the College are received and disbursed in accordance with Board policies, state and federal laws and regulations, and accounting principles generally accepted in the United States of America.

#### **External Audit Policy**

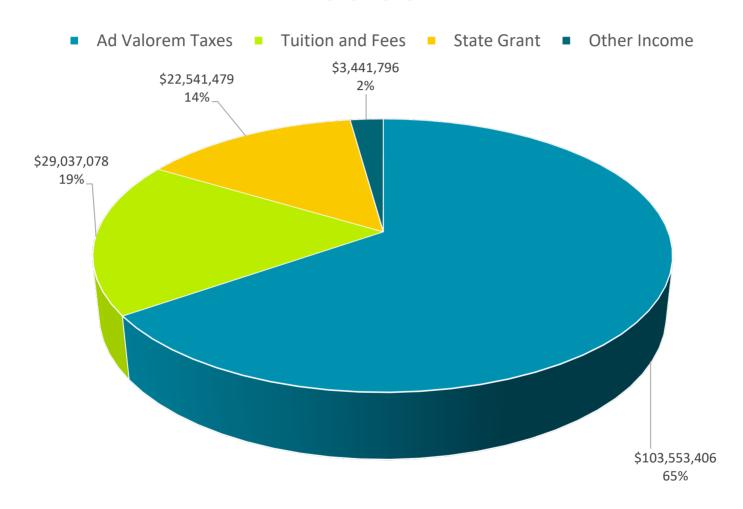
The financial activities of the College shall be subject to external audit each fiscal year by a firm of certified public accountants recommended by the President and approved by the Board. Such audit shall be submitted by the external auditors to the College's Audit Committee for review prior to acceptance by the full Board.

#### **Financial Reporting Policy**

The President shall present a monthly report to the Board of Trustees which summarizes activity within the various funds maintained as part of the College's accounting system. The report should include the General/Post-Secondary Technical Education Fund unencumbered cash balances, as well as the difference between budgeted and actual costs of goods and services encumbered during the current fiscal year.

## III. Revenues

# General/Postsecondary Technical Education(PTE) Funds Revenue Budget 2019-2020



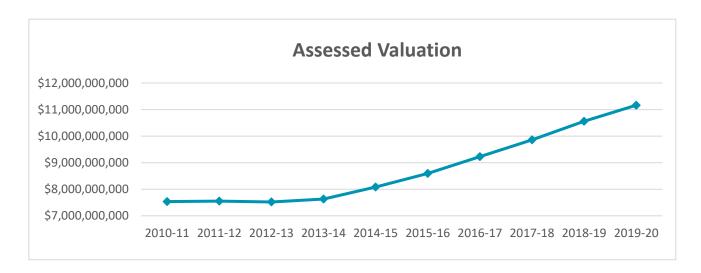
Total Revenue \$158,573,759

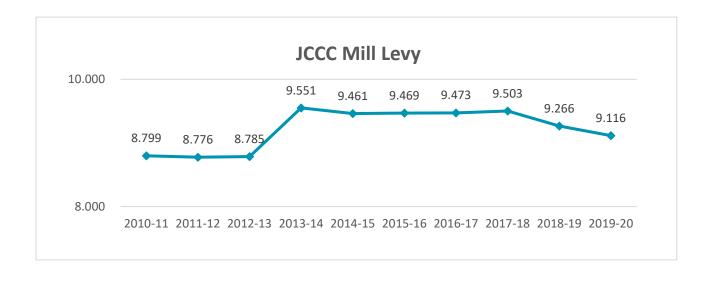
## General/Postsecondary Technical Education(PTE) Funds Revenues by Source



#### JOHNSON COUNTY COMMUNITY COLLEGE FY 2019-20 BUDGET ASSESSED VALUATION AND MILL LEVY

Fiscal Year	<b>Assessed Valuation</b>	% Change	<b>JCCC Mill Levy</b>	Mill Change
2010-11	\$7,535,717,941	-5.44%	8.799	0.01
2011-12	\$7,551,985,565	0.22%	8.776	(0.02)
2012-13	\$7,520,503,387	-0.42%	8.785	0.01
2013-14	\$7,630,978,170	1.47%	9.551	0.77
2014-15	\$8,084,290,606	5.94%	9.461	(0.09)
2015-16	\$8,596,593,490	6.34%	9.469	0.01
2016-17	\$9,229,880,308	7.37%	9.473	0.00
2017-18	\$9,858,473,397	6.81%	9.503	0.03
2018-19	\$10,558,374,635	7.10%	9.266	(0.24)
Est. 2019-20	\$11,165,481,177	5.75%	9.116	(0.15)





#### Johnson County Community College Historical Mill Levy Analysis

#### Mill Levy for a Residence at College and Quivira

	2009	<u>2010</u>	<u>2011</u>	<u>2012</u>	<u>2013</u>	<u>2014</u>	<u>2015</u>	<u>2016</u>	<u>2017</u>	<u>2018</u>
Total Mill Levy	109.287	115.348	116.202	115.881	116.617	114.936	118.176	119.154	122.093	121.010
JCCC Mill Levy	8.784	8.799	8.776	8.785	9.551	9.461	9.469	9.473	9.503	9.266
JCCC's portion of total Mill Levy	8%	8%	8%	8%	8%	8%	8%	8%	8%	8%
Average Residential Value (ARV) JCCC taxes on ARV	\$ 240,316 \$ 243	\$ 236,903 \$ 240	\$ 233,942 \$ 236	\$ 229,000 \$ 231	\$ 229,000 \$ 252	\$ 238,000 \$ 259	\$ 250,000 \$ 272	\$ 262,000 \$ 285	\$281,000 \$ 307	\$299,000 \$ 319
JCCC Kansas Board of Regents Olathe USD 233 City of Overland Park	8.784 1.500 66.900 8.890	8.799 1.500 72.917 8.876	8.776 1.500 69.924 12.814	8.785 1.500 69.618 12.769	9.551 1.500 69.486 12.833	1.500 67.868 12.837	9.469 1.500 67.764 12.848	9.473 1.500 67.774 13.800	71.174 13.565	1.500 70.665 13.566
Johnson County, Library, Parks & Rec	23.213 109.287	23.256 115.348	23.188	23.209 115.881	23.247 116.617	23.270 114.936	26.595 118.176	26.607 119.154	26.351 122.093	26.013 121.010
For Information: Shawnee Mission USD 512 Blue Valley USD 229	55.318 65.079	57.192 71.049	56.135 72.828	55.766 72.027	55.611 70.036	55.911 67.939	54.059 67.889	54.940 66.255	53.663 66.614	
City of Olathe	24.837	24.840	24.924	24.794	24.818	24.701	24.688	24.708	24.700	24.406

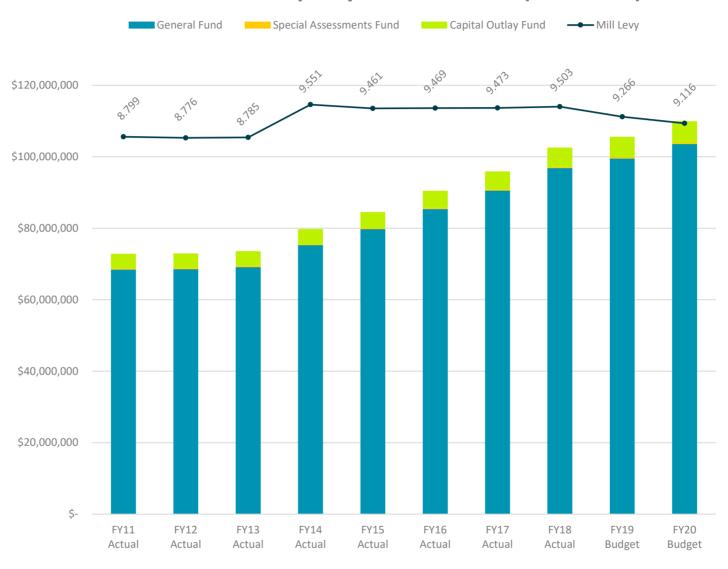
Source: Annual Abstract of Taxes, County Clerk's Office, Johnson County, KS

## JOHNSON COUNTY COMMUNITY COLLEGE FY 2019-20 BUDGET ESTIMATED TAXES FOR AN AVERAGE RESIDENCE

2018 Average Appraised Value - All Residential	\$299,000 *
Residential Assessment Rate Assessed Value JCCC Mill Levy	11.5% \$34,385 9.266
Taxes Levied	\$318.61
2019 Average Appraised Value - All Residential	\$317,000 *
Residential Assessment Rate Assessed Value JCCC Mill Levy	11.5% \$36,455 9.116
Taxes Levied	\$332.32
Net Change	\$13.71

<sup>\*</sup> Source: Office of the County Appraiser

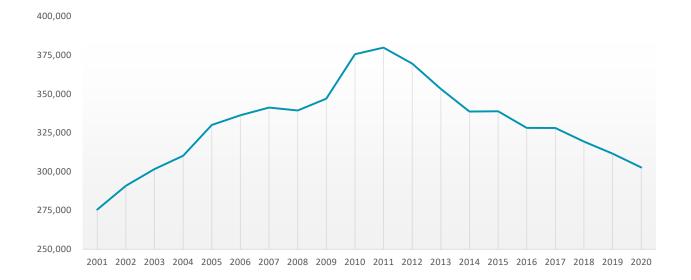
### **Ad Valorem Property Tax Revenues (All Funds)**



#### JOHNSON COUNTY COMMUNITY COLLEGE FY 2019-20 BUDGET STUDENT CREDIT HOUR ENROLLMENT

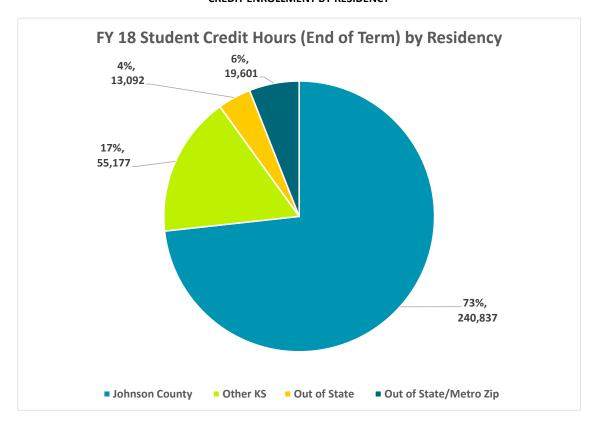
<u>.</u>	Academic Year	<b>Student Credit Hours</b>	% Change	Student FTE
	2001	275,556	1.5%	9,185
	2002	290,874	5.6%	9,696
	2003	301,628	3.7%	10,054
	2004	310,198	2.8%	10,340
	2005	330,081	6.4%	11,003
	2006	336,357	1.9%	11,212
	2007	341,317	1.5%	11,377
	2008	339,368	-0.6%	11,312
	2009	346,990	2.2%	11,566
	2010	375,671	8.3%	12,522
	2011	379,896	1.1%	12,663
	2012	369,562	-2.7%	12,319
	2013	353,239	-4.4%	11,775
	2014	338,743	-4.1%	11,291
	2015	338,897	0.0%	11,297
	2016	328,159	-3.2%	10,939
	2017	328,076	0.0%	10,936
	2018	319,367	-2.7%	10,646
	2019	311,582	-2.4%	10,386
Budget	2020	302,688	-2.9%	10,090

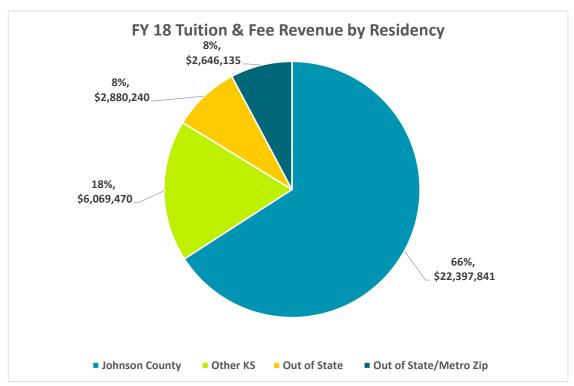
#### **Student Credit Hours**



Data Source: JCCC Institutional Research - Credit Hours based as of Semester Census

#### JOHNSON COUNTY COMMUNITY COLLEGE FY 2019-20 BUDGET CREDIT ENROLLMENT BY RESIDENCY





#### JOHNSON COUNTY COMMUNITY COLLEGE FY 2019-20 BUDGET TUITION AND FEES ANALYSIS

Cost per Credit Hour 30 Credit Hours Cost per Credit Hour 30 Credit Hours

2019-2020

2018-2019

**Residence** 

Out of State

Johnson County	\$93	\$2,790	\$94	\$2,820
Other Kansas County	\$110	\$3,300	\$112	\$3,360
Out of State	\$220	\$6,600	\$223	\$6,690
Metro Rate	\$135	\$4,050	\$138	\$4,140
For comparative purposes, the	following is provid	led:		
	ополина по ристи			
University of Kansas				
Resident Undergraduate	\$336.40	\$10,092		
Non-Resident Undergraduat	\$876.75	\$26,303		
Additional Fees		Varies		
Kansas State University	6242.50	40.075		
Resident Undergraduate	\$312.50	\$9,375		
Non-Resident Undergraduat	\$829.30	\$24,879		
Additional Fees		Varies		
Metropolitan CC				
In District	\$103	\$3,090		
Out of District	\$183	\$5,490		
Metro Rate	N/A	N/A		
	,			

\$7,110

\$237

### Johnson County Resident Tuition & Fees per Credit Hour



# Kansas Resident Tuition & Fees per Credit Hour



# Out of State & International Tuition & Fees per Credit Hour



<sup>\*</sup> Metro Rate of \$135 per Credit Hour effective Fall 2016 for bordering counties in Missouri.

## Metro Rate Tuition & Fees per Credit Hour Tuition Fees





<sup>\*</sup> Metro Rate effective Fall 2016 for bordering counties in Missouri.

#### JOHNSON COUNTY COMMUNITY COLLEGE FY 2019-20 BUDGET REQUIRED STUDENT FEES PER CREDIT HOUR

	Student	<b>Debt Reduction</b>	Parking &	Sustainability	<b>Total Required</b>
Year	<b>Activity Fee</b>	Fee	<b>Roads Fee</b>	Fee*	Fees
2000-2001	\$4.00	\$4.00	-	-	\$8.00
2001-2002	\$4.00	\$4.00	-	-	\$8.00
2002-2003	\$5.00	\$4.00	\$3.00	-	\$12.00
2003-2004	\$5.00	\$4.00	\$3.00	-	\$12.00
2004-2005	\$6.00	\$5.00	\$3.00	-	\$14.00
2005-2006	\$6.00	\$5.00	\$3.00	-	\$14.00
2006-2007	\$6.00	\$5.00	\$3.00	-	\$14.00
2007-2008	\$6.00	\$5.00	\$3.00	-	\$14.00
2008-2009	\$6.00	\$5.00	\$3.00	-	\$14.00
2009-2010	\$6.00	\$5.00	\$3.00	\$1.00	\$15.00
2010-2011	\$6.00	\$5.00	\$3.00	\$1.00	\$15.00
2011-2012	\$6.00	\$5.00	\$3.00	\$1.00	\$15.00
2012-2013	\$6.00	\$5.00	\$3.00	\$1.00	\$15.00
2013-2014	\$7.00	\$5.00	\$3.00	\$1.00	\$16.00
2014-2015	\$7.00	\$5.00	\$3.00	\$1.00	\$16.00
2015-2016	\$7.00	\$5.00	\$3.00	\$1.00	\$16.00
2016-2017	\$7.00	\$5.00	\$3.00	\$1.00	\$16.00
2017-2018	\$7.00	\$5.00	\$3.00	\$1.00	\$16.00
2018-2019	\$7.00	\$5.00	\$3.00	\$1.00	\$16.00
2019-2020	\$7.00	\$5.00	\$3.00	\$1.00	\$16.00

<sup>\*</sup>Sustainability Fee implemented in Spring 2010

#### JOHNSON COUNTY COMMUNITY COLLEGE FY 2019-20 BUDGET CREDIT COURSE FEE SCHEDULE

Subj	Crs Nbr	Crs Title	Fee Amt
FLR	130	Principles Traditional Design	\$100.00
FLR	150	Contemporary Design Styles	\$100.00
FLR	200	Plants for Interior Design	\$100.00
FLR	220	Wedding Design	\$100.00
FLR	250	Special Event Designs	\$100.00
HMGT	281	Culinary Arts Practicum I	\$300.00
HORT	205	Plant Propagation	\$50.00
HORT	220	Herbaceous Plants	\$50.00
HORT	265	Landscape Construction	\$100.00
MUS	231	Applied Voice I (Private)	\$150.00
MUS	232	Applied Voice II (Private)	\$150.00
MUS	233	Applied Voice III (Private)	\$150.00
MUS	234	Applied Voice IV (Private)	\$150.00
MUS	236	Applied Piano I (Private)	\$150.00
MUS	237	Applied Piano II (Private)	\$150.00
MUS	238	Applied Piano III (Private)	\$150.00
MUS	239	Applied Piano IV (Private)	\$150.00
MUS	241	Applied Guitar I (Private)	\$150.00
MUS	242	Applied Guitar II (Private)	\$150.00
MUS	243	Applied Guitar III (Private)	\$150.00
MUS	244	Applied Guitar IV (Private)	\$150.00
MUS	246	Appl Classical Guitar I (Priv)	\$150.00
MUS	247	Appl Classical Guitar II(Priv)	\$150.00
MUS	249	Appl Classical Guitar IV(Priv)	\$150.00
MUS	251	Applied Brass I (Private)	\$150.00
MUS	252	Applied Brass II (Private)	\$150.00
MUS	256	Applied Percussion I (Private)	\$150.00
MUS	257	Applied Percussion II(Private)	\$150.00
MUS	261	Applied Woodwind I (Private)	\$150.00
MUS	262	Applied Woodwind II (Private)	\$150.00
RREL	110	Intro Railroad Signal Systems	\$700.00
RREL	112	Track Circuits and Systems	\$700.00
RREL	114	Traffic Cntrl, Sw Mach & Lock	\$1,400.00
RREL	116	I/L Class, Crossing & Gates	\$1,400.00
RRIT	136	Rail & Sp Repair Welding	\$1,400.00
RRIT	145	Frog Welding	\$1,400.00
RRTC	123	Introduction/Conductor Service	\$700.00
RRTC	175	Conductor Mechanical Operation	\$700.00
RRTC	261	Conductor Service	\$700.00
RRTC	263	General Code/Operating Rules	\$1,400.00
RRTC	267	Conductor Field Application	\$700.00
RRTM	130	Freight Car Yard Inspection	\$700.00
RRTM	131	Freight Car Repair Track Insp	\$700.00
RRTM	152	Freight Car Air Brakes, Basic	\$700.00
		1.1.0 2 2	

## KANSAS COMMUNITY COLLEGES TUITION AND REQUIRED FEES RATES, Academic Year 2018-19

Institution	Residency Status		AY 2019 Tuition per credit hour	AY 2019 Required Fees per credit hour	Total
	In-District		N/A	N/A	N/A
	Resident	ш	60.00	59.00	119.00
ALLEN COMMUNITY	Border state, non-resident	ш	N/A	N/A	N/A
COLLEGE	Non-resident	ш	60.00	59.00	119.00
	On-line	ш	60.00	64.00	124.00
	International	ш	60.00	59.00	119.00
	In-District		N/A	N/A	N/A
	Resident	ш	74.00	38.00	112.00
BARTON COMMUNITY	Border state, non-resident	ш	N/A	N/A	N/A
COLLEGE	Non-resident	ш	74.00	38.00	112.00
	On-line	ш	150.00	N/A	150.00
	International	ш	157.00	38.00	195.00
	In-District (Butler County)	ш	73.00	33.00	106.00
	Resident	ш	84.00	33.00	117.00
BUTLER COMMUNITY	Border state, non-resident	ш	N/A	N/A	N/A
COLLEGE	Non-resident	ш	144.00	33.00	177.00
	On-line	ш	73.00	N/A	73.00
	International	н	189.00	33.00	222.00
	In-District (Cloud County)	ш	71.00	32.00	103.00
CLOUD COUNTY	Resident	ш	78.00	32.00	110.00
CLOUD COUNTY	Border state, non-resident	ш	N/A	N/A	N/A
COMMUNITY COLLEGE	Non-resident	ш	84.00	32.00	116.00
	On-line	ш	71.00	57.00	128.00
	International	н	84.00	32.00	116.00
	In-District	ш	N/A	N/A	N/A
COFFEYVILLE	Resident	ш	39.00	46.00	85.00
COMMUNITY COLLEGE	Border state, non-resident (contiguous counties in OK, MO ) Non-resident	ш	49.00 88.00	46.00 46.00	95.00 134.00
COMMONTY COLLEGE	On-line	ш	39.00	81.00	120.00
	International	ш	104.00	108.00	212.00
	In-District (Thomas County)	н	69.00	44.00	113.00
	Resident	ш	74.00	44.00	118.00
COLBY COMMUNITY	Border state, non-resident (CO, NE, MO, OK, TX )	ш	94.00	44.00	138.00
COLLEGE	Non-resident	ш	128.00	44.00	172.00
	On-line	ш	83.50	44.00	127.50
	International	ш	154.00	44.00	198.00
	In-District (Cowley County)		55.00	45.00	100.00
	Resident	ш	65.00	45.00	110.00
COWLEY COMMUNITY	Border state, non-resident (OK)	ш	75.00	45.00	120.00
COLLEGE	Non-resident	ш	112.00	45.00	157.00
	On-line	ш	55.00	65.00	120.00
	International	ш	159.00	45.00	204.00
	In-District (Ford County)	ш	31.00	40.00	71.00
DODOE OUTV CO	Resident		49.00	60.00	109.00
DODGE CITY COMMUNITY	Border state, non-resident (CO, NM, TX, OK, MI, NB, AZ, UT)	ш	49.00	60.00	109.00
COLLEGE	Non-resident	ш	59.00	62.00	121.00
	On-line	ш	135.00	N/A	135.00
	International		62.00	67.00	129.00
	In-District (Bourbon County)		47.00	49.00	96.00
FORT SCOTT	Resident Border state, non-resident (AR, CO, MO, NE, OK)		62.00	49.00	111.00
	Non-resident		N/A	N/A	N/A
COMMUNITY COLLEGE	On-line		62.00 47.00	49.00 79.00	111.00 126.00
	International		128.00	49.00	177.00
	In-District		N/A	N/A	177.00 N/A
	Resident		61.00	47.00	108.00
GARDEN CITY	Border state, non-resident (CO, MO, NE, NM, OK, TX)		75.00	47.00	122.00
COMMUNITY COLLEGE	Non-resident		80.00	47.00	127.00
	On-line		61.00	89.00	150.00
	International		98.00	47.00	145.00

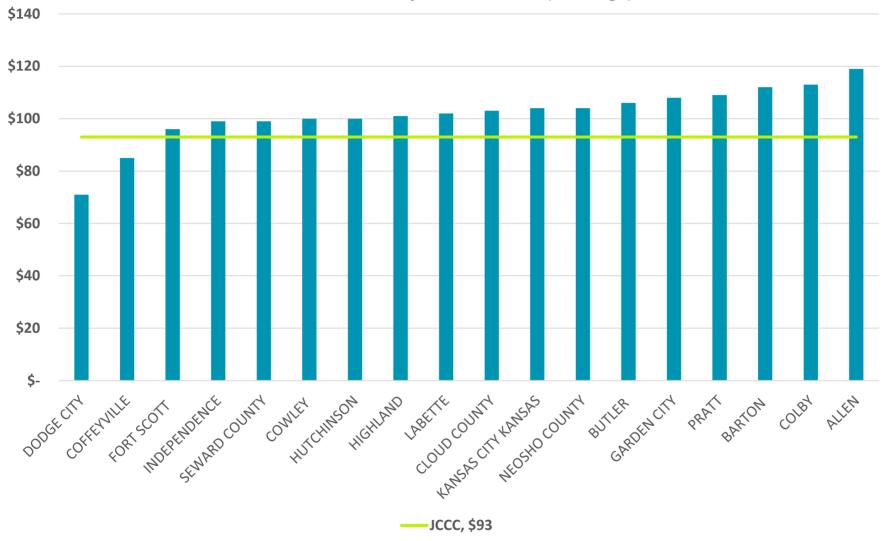
## KANSAS COMMUNITY COLLEGES TUITION AND REQUIRED FEES RATES, Academic Year 2018-19

Institution	Residency Status		AY 2019 Tuition per credit hour	AY 2019 Required Fees per credit hour	Total
	In-District (Doniphan County)		56.00	45.00	101.00
	Resident	ш	72.00	45.00	117.00
HIGHLAND COMMUNITY	Border state, non-resident	ш	N/A	N/A	N/A
COLLEGE	Non-resident	ш	72.00	45.00	117.00
	On-line	ш	81.00	54.00	135.00
	International	ш	267.00	45.00	312.00
	In-District (Reno County)		79.00	21.00	100.00
	Resident	ш	89.00	21.00	110.00
HUTCHINSON	Border state, non-resident	ш	N/A	N/A	N/A
COMMUNITY COLLEGE	Non-resident	ш	120.00	21.00	141.00
	On-line	ш	79.00	38.00	117.00
	International	н	129.00	31.00	160.00
	In-District (Montgomery County) Resident	ш	54.00 60.00	45.00 45.00	99.00 105.00
INDEPENDENCE	Border state, non-resident	ш	N/A	45.00 N/A	105.00 N/A
COMMUNITY COLLEGE	Non-resident	ш	67.00	45.00	112.00
COMMONTT COLLEGE	On-line	ш	54.00	45.00	99.00
	International	ш	151.00	45.00	196.00
	In-District (Johnson County)	н	77.00	16.00	93.00
	Resident	ш	94.00	16.00	110.00
JOHNSON COUNTY	Border state, non-resident (Zip codes 640xx and 641xx)	ш	119.00	16.00	135.00
COMMUNITY COLLEGE	Non-resident	ш	204.00	16.00	220.00
	On-line	ш	77.00	16.00	93.00
	International		204.00	16.00	220.00
	In-District	ш	82.00	22.00	104.00
//ANIGAG GITTY //ANIGAG	Resident	ш	88.00	22.00	110.00
KANSAS CITY KANSAS	Border state, non-resident (5 counties in Missouri)	ш	113.00	22.00	135.00
COMMUNITY COLLEGE	Non-resident On-line	ш	195.00	22.00	217.00
	International	ш	88.00 195.00	22.00 22.00	110.00 217.00
	In-District	н	N/A	N/A	N/A
	Resident	ш	54.00	48.00	102.00
LABETTE COMMUNITY	Border state, non-resident (AR, MO, OK)	ш	75.00	48.00	123.00
COLLEGE	Non-resident	ш	79.00	48.00	127.00
	On-line	ш	54.00	78.00	132.00
	International		138.00	48.00	186.00
	In-District (Neosho County)		73.00	31.00	104.00
NEOSHO COUNTY	Resident		73.00	45.00	118.00
COMMUNITY COLLEGE	Border state, non-resident	ш	N/A	N/A	N/A
(Chanute Campus)	Non-resident	ш	73.00	67.00	140.00
(chanate campus)	On-line	ш	73.00	56.00	129.00
	International	н	146.00	49.00	195.00
	In-District		N/A	N/A	N/A
PRATT COMMUNITY	Resident  Resident resident	ш	62.00	47.00	109.00
COLLEGE	Border state, non-resident Non-resident		N/A 73.00	N/A 47.00	N/A 120.00
COLLEGE	On-line		88.00	47.00	135.00
	International		88.00	47.00	135.00
	In-District (Seward County)		63.00	36.00	99.00
	Resident		64.00	36.00	100.00
SEWARD COUNTY	Border state, non-resident (CO, MO, NE, NM, OK, TX)		86.00	36.00	122.00
COMMUNITY COLLEGE	Non-resident		101.00	36.00	137.00
	On-line		111.00	36.00	147.00
	International		101.00	36.00	137.00

Source: Kansas Board of Regents Average In-District or Resident

\$101.26

Kansas Community Colleges 2018-19
Tuition & Mandatory Fees: In-District (Low/High)



#### **PUBLIC TWO-YEAR COLLEGES**

Average Published In-District Tuition and Fees by State in 2018 Dollars Sorted High to Low for 2018-19 Cost

	Softed High to Low for Lote 15 cost						4-Year %
State	2014-15	2015-16	2016-17	2017-18	2018-19	Change	Change
Vermont	\$7,743	\$7,951	\$8,105	\$8,215	\$8,190	0%	6%
New Hampshire	\$6,888	\$6,876	\$6,841	\$7,042	\$7,090	1%	-2%
South Dakota	\$6,034	\$6,481	\$6,589	\$6,753	\$6,700	-1%	12%
Massachusetts	\$5,615	\$6,016	\$6,106	\$6,218	\$6,300	1%	14%
South Carolina	\$4,910	\$5,039	\$5,220	\$5,580	\$5,640	1%	16%
New York	\$5,131	\$5,388	\$5,439	\$5,508	\$5,490	0%	10%
Pennsylvania	\$4,969	\$5,203	\$5,473	\$5,487	\$5,480	0%	14%
Minnesota	\$5,693	\$5,692	\$5,629	\$5,611	\$5,440	-3%	-6%
Iowa	\$4,785	\$5,001	\$5,145	\$5,220	\$5,320	2%	12%
Kentucky	\$4,719	\$4,913	\$5,142	\$5,250	\$5,310	1%	14%
Oregon	\$4,822	\$4,918	\$5,011	\$5,199	\$5,310	2%	11%
Virginia	\$4,823	\$5,071	\$5,207	\$5,281	\$5,260	0%	13%
New Jersey	\$4,697	\$4,857	\$4,944	\$5,014	\$5,040	1%	10%
Delaware	\$4,542	\$4,661	\$4,746	\$4,859	\$4,850	0%	11%
North Dakota	\$4,434	\$4,653	\$4,639	\$4,736	\$4,830	2%	9%
Alabama	\$4,502	\$4,556	\$4,602	\$4,612	\$4,760	3%	6%
Ohio	\$4,793	\$4,787	\$4,525	\$4,519	\$4,720	4%	0%
Indiana	\$4,419	\$4,566	\$4,669	\$4,715	\$4,710	0%	15%
Maryland	\$4,373	\$4,513	\$4,625	\$4,664	\$4,680	0%	9%
Rhode Island	\$4,178	\$4,505	\$4,467	\$4,694	\$4,560	-3%	7%
Tennessee	\$4,175	\$4,391	\$4,463	\$4,447	\$4,560	3%	12%
Wisconsin	\$4,561	\$4,716	\$4,539	\$4,592	\$4,550	-1%	1%
Colorado	\$4,125	\$4,305	\$4,467	\$4,447	\$4,510	1%	12%
Washington	\$4,543	\$4,405	\$4,402	\$4,437	\$4,440	0%	-4%
Connecticut	\$4,089	\$4,275	\$4,385	\$4,437	\$4,400	-1%	8%
Oklahoma	\$3,698	\$3,851	\$4,146	\$4,272	\$4,380	3%	23%
West Virginia	\$3,038 \$3,947	\$4,044	\$4,192	\$4,303	\$4,320	0%	22%
Idaho	\$3,947	\$4,088	\$4,205	\$4,221	\$4,190	-1%	5%
Louisiana	\$3,900	\$4,088	\$4,246	\$4,262	\$4,190	-2%	15%
Illinois	\$3,834 \$3,748	\$3,958	\$4,080	\$4,202	\$4,140	-1%	13%
Hawaii	\$3,748 \$3,694	\$3,869	\$4,080	\$3,964	\$3,920	-1%	12%
Michigan	\$3,094	\$3,609 \$3,670	\$4,020	\$3,881	\$3,860	-1%	11%
Georgia	\$3,373 \$3,807	\$3,884	\$3,730	\$3,881	\$3,800	-2%	3%
Utah	\$3,667 \$3,667	\$3,864 \$3,765	\$3,834 \$3,834	\$3,861	\$3,810	-1%	3% 7%
Maine	\$3,607	\$3,763	\$3,703	\$3,727	\$3,750	1%	
Montana	\$3,092 \$3,357	\$3,432	\$3,703 \$3,476	\$3,727 \$3,747	\$3,730	0%	2% 9%
Arkansas	\$3,337 \$3,360		\$3,470	\$3,747		0%	14%
		\$3,593			\$3,700	1%	
Missouri	\$3,256 \$2,856	\$3,373	\$3,418	\$3,562	\$3,580		11%
Nevada		\$2,962	\$3,047	\$3,315	\$3,400	3%	17%
Florida	\$3,359	\$3,415	\$3,386	\$3,336	\$3,250	-3%	-4%
Wyoming	\$2,863	\$2,936	\$3,141	\$3,294	\$3,240	-2%	15%
Mississippi	\$2,675	\$2,730	\$2,901	\$3,181	\$3,190	0%	24%
Nebraska	\$2,923	\$3,056	\$3,134	\$3,181	\$3,180	0%	10%
Kansas	\$2,834	\$2,935	\$3,086	\$3,119	\$3,130	0%	14%
Texas	\$2,422	\$2,454	\$2,552	\$2,636	\$2,620	-1%	10%
Arizona	\$2,571	\$2,613	\$2,679	\$2,677	\$2,580	-4%	2%
North Carolina	\$2,433	\$2,457	\$2,543	\$2,512	\$2,470	-2%	2%
New Mexico	\$1,750	\$1,749	\$1,796	\$1,812	\$1,840	2%	6%
California	\$1,511	\$1,502	\$1,493	\$1,462	\$1,430	-2%	-7%

Note: Alaska, the District of Columbia & Puerto Rico are not included because they do not have a separate community college system.

NOTES: Average tuition and fee prices are weighted by full-time enrollment. Data on individual states should be interpreted

with caution because of the possible impact of reporting errors and missing data on states with small numbers of institutions.

 $<sup>{\</sup>tt SOURCES: The\ College\ Board, Annual\ Survey\ of\ Colleges;\ NCES,\ IPEDS\ Fall\ Enrollment\ data.}$ 

This table was prepared in October 2018.

Kansas Community & Technical Colleges
Tiered Technical Education State Aid and Non-Tiered Credit Hour Grant Distribution

	Tiered Tech	nical Education	State Aid	Non-Tier	ed Credit Hour	Grant		TOTALS	
								TOTALS	
	FY 2019	FY 2018	Increase/	FY 2019	FY 2018	Increase/		TV 2040 T . !!	Increase/
Institution	Funding	Funding	(Decrease)	Funding	Funding	(Decrease)	FY 2019 Funding	FY 2018 Funding	(Decrease)
Allen CC	\$1,309,710	\$1,274,575	\$35,135	\$3,426,453	\$3,334,484	\$91,969	\$4,736,163	\$4,609,059	\$127,104
Barton CC	\$3,472,162	\$3,379,015	\$93,147	\$4,335,794	\$4,219,418	\$116,376	\$7,807,956	\$7,598,433	\$209,523
Butler CC	\$4,153,706	\$4,042,275	\$111,431	\$10,400,877	\$10,121,710	\$279,167	\$14,554,583	\$14,163,985	\$390,598
Cloud County CC	\$1,346,073	\$1,309,962	\$36,111	\$3,022,259	\$2,941,139	\$81,120	\$4,368,332	\$4,251,101	\$117,231
Coffeyville CC	\$1,205,082	\$1,172,753	\$32,329	\$1,774,563	\$1,726,932	\$47,631	\$2,979,645	\$2,899,685	\$79,960
Colby CC	\$677,358	\$659,186	\$18,172	\$1,343,423	\$1,307,364	\$36,059	\$2,020,781	\$1,966,550	\$54,231
Cowley CC	\$2,488,470	\$2,421,712	\$66,758	\$4,351,041	\$4,234,256	\$116,785	\$6,839,511	\$6,655,968	\$183,543
Dodge City CC	\$1,159,610	\$1,128,501	\$31,109	\$1,491,616	\$1,451,580	\$40,036	\$2,651,226	\$2,580,081	\$71,145
Ft.Scott CC	\$1,487,677	\$1,447,767	\$39,910	\$1,907,243	\$1,856,051	\$51,192	\$3,394,920	\$3,303,818	\$91,102
Garden City CC	\$999,220	\$972,414	\$26,806	\$1,668,505	\$1,623,721	\$44,784	\$2,667,725	\$2,596,135	\$71,590
Highland CC	\$1,808,822	\$1,760,297	\$48,525	\$3,930,240	\$3,824,749	\$105,491	\$5,739,062	\$5,585,046	\$154,016
Hutchinson CC	\$3,970,599	\$3,864,080	\$106,519	\$5,035,158	\$4,900,010	\$135,148	\$9,005,757	\$8,764,090	\$241,667
Independence CC	\$551,133	\$536,348	\$14,785	\$1,410,162	\$1,372,312	\$37,850	\$1,961,295	\$1,908,660	\$52,635
Johnson County CC	\$6,245,510	\$6,077,963	\$167,547	\$15,015,969	\$14,612,929	\$403,040	\$21,261,479	\$20,690,892	\$570,587
Kansas City Kansas CC	\$4,269,157	\$4,154,629	\$114,528	\$5,907,338	\$5,748,780	\$158,558	\$10,176,495	\$9,903,409	\$273,086
Labette CC	\$1,113,892	\$1,084,010	\$29,882	\$1,591,136	\$1,548,429	\$42,707	\$2,705,028	\$2,632,439	\$72,589
Neosho County CC	\$1,327,792	\$1,292,172	\$35,620	\$1,494,940	\$1,454,815	\$40,125	\$2,822,732	\$2,746,987	\$75,745
Pratt CC	\$1,173,705	\$1,142,218	\$31,487	\$1,216,635	\$1,183,980	\$32,655	\$2,390,340	\$2,326,198	\$64,142
Seward County CC	\$1,168,732	\$1,137,379	\$31,353	\$1,806,534	\$1,758,045	\$48,489	\$2,975,266	\$2,895,424	\$79,842
CC Subtotal	\$39,928,410	\$38,857,256	\$1,071,154	\$71,129,886	\$69,220,704	\$1,909,182	\$111,058,296	\$108,077,960	\$2,980,336
Flint Hills Technical College	\$1,757,990	\$1,710,829	\$47,161	\$474,607	\$461,868	\$12,739	\$2,232,597	\$2,172,697	\$59,900
Manhattan Area Technical College	\$1,863,017	\$1,813,038	\$49,979	\$442,981	\$431,091	\$11,890	\$2,305,998	\$2,244,129	\$61,869
North Central Kansas Technical College	\$2,742,781	\$2,669,201	\$73 <i>,</i> 580	\$737,414	\$717,621	\$19,793	\$3,480,195	\$3,386,822	\$93,373
Northwest Kansas Technical College	\$2,137,815	\$2,080,464	\$57 <i>,</i> 351	\$552,195	\$537,374	\$14,821	\$2,690,010	\$2,617,838	\$72,172
Salina Area Technical College	\$1,876,608	\$1,826,265	\$50,343	\$106,446	\$103,589	\$2,857	\$1,983,054	\$1,929,854	\$53,200
WSU-Tech	\$4,568,730	\$4,446,165	\$122,565	\$1,853,765	\$1,804,008	\$49,757	\$6,422,495	\$6,250,173	\$172,322
TC Subtotal	\$14,946,941	\$14,545,962	\$400,979	\$4,167,408	\$4,055,551	\$111,857	\$19,114,349	\$18,601,513	\$512,836
Washburn Institute of Technology	\$2,636,431	\$2,565,704	\$70,727	\$164,640	\$160,221	\$4,419	\$2,801,071	\$2,725,925	\$75,146
Total Distribution	\$57,511,782	\$55,968,922	\$1,542,860	\$75,461,934	\$73,436,476	\$2,025,458	\$132,973,716	\$129,405,398	\$3,568,318

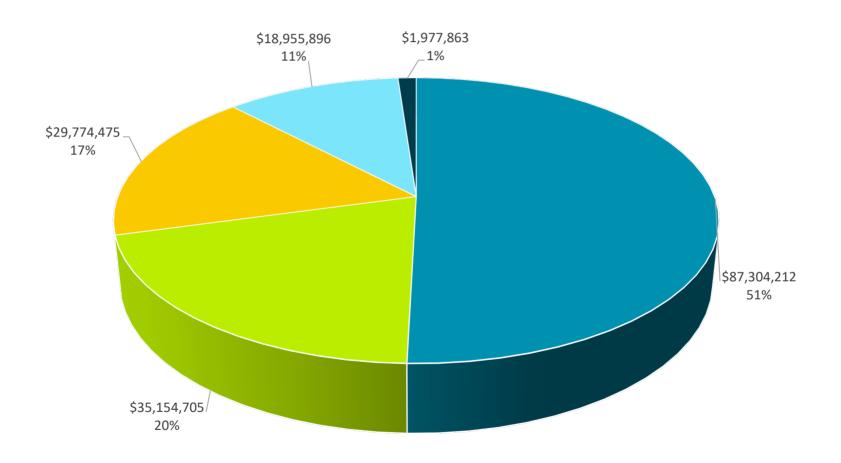
SOURCE: Kansas Board of Regents

NOTE: Does not include other forms of state aid including Vocational Education Capital Outlay Aid, Technology Grants, Excel in CTE Initiative, AOK Proviso, GED Accelerator

IV. Expenses

# General/Postsecondary Technical Education(PTE) Funds Expense Budget 2019-2020

■ Salaries ■ Benefits ■ Current Operating & Grants ■ Capital ■ Debt Service



Total Expenses \$173,167,151

### General/Postsecondary Technical Education(PTE) Funds Expenses



#### JOHNSON COUNTY COMMUNITY COLLEGE FY 2019-20 BUDGET NUMBER OF POSITIONS

The chart below provides a comparison of budgeted positions for the past five fiscal years.

The chart does not include part time temporary staff members, adjunct faculty members, or student employees.

Year	Bargaining Unit	Salaried	Full Time Hourly	Full Time Temporary	Part Time Regular	Total
2020	353	256	301	26	439	1,375

<sup>\*</sup>As of July 18, 2019

Year	Bargaining Unit	Salaried	Full Time Hourly	Full Time Temporary	Part Time Regular	Total	
2019	353	252	305	28	439	1,377	

<sup>\*</sup>As of July 9, 2018

Year	Bargaining Unit	Salaried	Full Time Hourly	Full Time Temporary	Part Time Regular	Total	
2018	355	248	308	40	440	1,391	

<sup>\*</sup>As of July 19, 2017

Year	Bargaining Unit	Salaried	Full Time Hourly	Full Time Temporary	Part Time Regular	Total	
2017	356	240	316	33	438	1,383	

<sup>\*</sup>As of July 26, 2016

Year	Bargaining Unit	Salaried	Full Time Hourly	Full Time Temporary	Part Time Regular	Total
2016	348	236	328	38	424	1,374

#### FY 2019-2020 Personnel Analysis

Salary and benefit costs are the largest annual expenditure of the College and represent approximately 71% of the 2019-2020 General Fund budget.

Pursuant to the College budget guidelines, the total number of budgeted full-time regular (not including temporary) faculty and staff positions did not increase in 2019-2020. However, positions are reallocated between departments from time to time. The college maintains budget funding for certain vacant faculty and administrative staff positions and also uses a vacancy factor of 1% of total budgeted salaries in order to account for the time between when positions are vacated and when they are filled.

The chart below provides a comparison of budgeted positions for the past five fiscal years. The chart does not include part time temporary staff members, adjunct faculty members, or student employees.

## JOHNSON COUNTY COMMUNITY COLLEGE FY 2019-20 BUDGET NUMBER OF POSITIONS

Year	2020	2019	2018	2017	2016
Bargaining Unit	353	353	355	356	348
Salaried	256	252	248	240	236
Full Time Hourly	301	305	308	316	328
Total Full Time Regular	910	910	911	912	912
Full Time Temporary	26	28	40	33	38
Part Time Regular	439	439	440	438	424
Total Budgeted Positions	1,375	1,377	1,391	1,383	1,374

For Fiscal 2020, certain full- time hourly positions were reallocated to salaried positions as the result of ongoing review of staff positions.

Total budgeted salary and benefit costs in the General Fund increased by 8% for 2019-2020 compared to 2018-2019. This is due to budgeted compensation increases for faculty and staff members, increases to Paid Annual Leave and Holiday pay for part-time regular staff, and a new Voluntary Retirement Benefit, as described below.

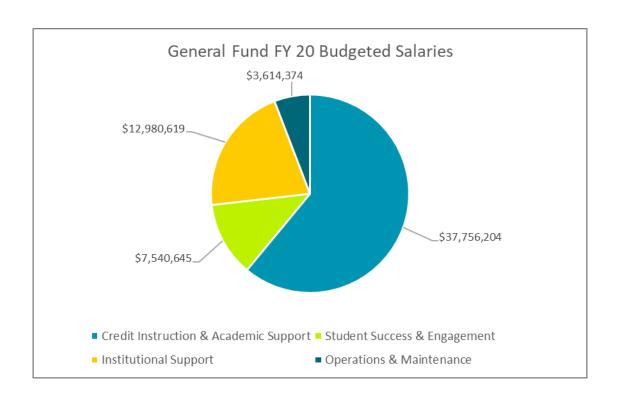
For 2019-2020, members of the faculty bargaining unit will receive compensation adjustments as negotiated in the master agreement. In addition, the budget includes a 3.0% across the board salary increase for non-probationary, non-bargaining unit salaried employees and full-time and part-time hourly employees.

In addition to the full time faculty in the college's bargaining unit, the college employs approximately 900 adjunct faculty members. During the 2018-2019 academic year, adjunct faculty taught approximately 45% of credit courses at the college. The college also maintains both full time and part time staff in order to meet the operational needs of the college.

The current master agreement between the college and the Faculty Association is effective from October 16, 2018 to June 30, 2021.

#### **Staffing Classifications**

The General Fund budget positions can be grouped into four primary categories: Credit Instruction and Academic Support, Student Success and Engagement, Institutional Support, and Operations and Maintenance. As expected, the majority of staffing is in the area of Instruction, at approximately 61% of the total budgeted salaries within the General Fund, as illustrated in the following chart. The chart does not include part time temporary staff members, adjunct faculty members, or student employees.



#### **Fringe Benefits Chargeback**

Fringe benefit expenses are allocated to departments with salary expenses based upon an average percentage of salary cost per employee classification (full time, part time, temporary, etc.). Benefit costs in the chargeback include the costs of medical, dental and life insurance, the College's employer 403b plan contributions, payroll taxes, unemployment, worker's compensation, short term disability coverage and the employee assistance program.

#### **New Voluntary Retirement Benefit**

Effective July 1, 2019, all currently employed full-time hourly and full-time salaried employees are eligible to receive a Voluntary Employee Retirement Benefit if they meet certain criteria and are eligible to retire under the Kansas Public Employees Retirement System (KPERS). Payments will be based on accrued sick leave and years of service. In order to establish the accrual for the new benefit, the total estimated amount due to all eligible employees of \$5.8 million was budgeted as an employee benefit cost in FY 2019-20. In subsequent years, only the annual change in the total benefit cost will be budgeted as an expense.

# V. Summary Reports and Budgets by Fund

# JOHNSON COUNTY COMMUNITY COLLEGE FY 2019-20 BUDGET & RESERVES SUMMARY BY FUND

_	GENERAL/ PTE	CAPITAL OUTLAY	SPECIAL ASSESSMENTS	ADULT SUPP. ED.	MOTOR CYCLE	TRUCK DRIVING	AUXILIARY ENTERPRISE	STUDENT ACTIVITY	RESTRICTED & OTHER	TOTAL
Budgeted unencumbered cash balance 7/1/19	\$100,489,283	\$5,028,516	\$614,646	\$1,485,627	\$771,985	(\$315,724)	\$2,089,225	\$302,945	\$0	\$110,466,503
Revenue:										
Ad Valorem Property Taxes	103,553,406	5,996,431	409,720							109,959,557
Tuition and Fees	29,037,078			4,102,183	147,000	387,500		2,114,000	2,727,000	38,514,761
State Aid	22,541,479									22,541,479
Other Income	2,541,796			1,754,900				18,000		4,314,696
Investment Income	900,000	50,000		20,000			50,000	10,000		1,030,000
Grants & Restricted					41,000				35,195,385	35,236,385
Auxiliary Sales							11,217,800			11,217,800
	158,573,759	6,046,431	409,720	5,877,083	188,000	387,500	11,267,800	2,142,000	37,922,385	222,814,678
Expense:										
Salaries and Benefits	122,458,917			3,378,662	69,095	294,283	5,732,377	348,353	1,200,000	133,481,687
<b>Current Operating &amp; Grant</b>	29,774,475		300,000	4,481,686	40,835	503,900	6,517,952	2,077,221	30,000,000	73,696,069
Capital	18,955,896	6,938,500		165,520			100,072		5,000,000	31,159,988
Debt Service	\$1,977,863	\$1,983,500							1,722,385	5,683,748
	173,167,151	8,922,000	300,000	8,025,868	109,930	798,183	12,350,401	2,425,574	37,922,385	244,021,492
Budgeted unencumbered										
cash balance 6/30/20	\$85,895,891	\$2,152,947	\$724,366	(\$663,158)	\$850,055	(\$726,407)	\$1,006,624	\$19,371	\$0	\$89,259,689
Mill Levy	8.581	.501	.034							9.116

## JOHNSON COUNTY COMMUNITY COLLEGE ACTUAL RESULTS - 5 YEAR HISTORY GENERAL/PTE FUNDS

	Actual <u>FY 2014</u>	Actual <u>FY 2015</u>	Actual <u>FY 2016</u>	Actual FY 2017	Actual <u>FY 2018</u>
Revenue:					
AdValorem Property Taxes	\$75,274,879	\$79,742,044	\$85,397,219	\$90,525,039	\$96,802,569
Tuition and Fees	29,674,358	30,153,846	30,110,838	30,339,804	29,111,061
State Aid	22,332,394	22,655,883	23,271,590	22,340,304	22,705,240
Other Income	2,925,363	2,807,893	2,625,407	3,099,697	3,351,398
Investment Income	60,827	68,499	184,775	489,967	1,183,354
_	130,267,821	135,428,165	141,589,829	146,794,811	153,153,622
Expense:					
Salaries and Benefits	\$99,975,269	\$100,251,178	\$103,612,762	\$103,512,226	\$109,414,372
<b>Current Operating &amp; Grants</b>	21,381,128	21,430,696	21,633,178	24,517,842	25,111,749
Capital	2,829,154	5,163,884	7,986,786	6,022,852	7,414,336
Debt Service	1,081,111	1,001,028	977,181	1,029,889	2,149,263
_	125,266,663	127,846,786	134,209,907	135,082,809	144,089,720
Actual Expenditure Rate	91%	91%	94%	92%	96%
Contribution to (Use of) Reserves	\$5,001,158	\$7,581,379	\$7,379,922	\$11,712,002	\$9,063,902

#### JOHNSON COUNTY COMMUNITY COLLEGE COMPARATIVE BUDGETS GENERAL/PTE FUNDS

Revenue	Actual <u>FY 2018</u>	Budget <u>FY 2019</u>	Estimated FY 2019	Proposed Budget FY 2020	Estimated FY 2020	% Change '20 Budget to '19 Budget
Revenue:	¢0C 903 FC0	¢00 F0C 143	Ć00 F0C 143	¢102 FF2 40C	¢102 FF2 40C	40/
AdValorem Property Taxes	\$96,802,569	\$99,506,143	\$99,506,143	\$103,553,406	\$103,553,406	4%
Tuition and Fees	29,111,061	30,495,790	28,400,000	29,037,078	29,037,078	-5%
State Aid	22,705,240	20,886,221	22,700,000	22,541,479	22,541,479	8%
Other Income	3,351,398	2,500,767	2,500,000	2,541,796	2,541,796	2%
Investment Income	1,183,354	500,000	1,400,000	900,000	900,000	80%
•	153,153,622	153,888,921	154,506,143	158,573,759	158,573,759	3%
Expense:						
Salaries and Benefits	\$109,414,372	\$113,246,968	\$107,584,620	\$122,458,917	\$116,335,971	8%
<b>Current Operating &amp; Grants</b>	25,111,749	29,382,470	27,031,872	29,774,475	28,285,751	1%
Capital	7,414,336	11,730,479	11,143,955	18,955,896	18,576,778	62%
Debt Service	2,149,263	3,452,535	3,452,535	1,977,863	1,977,863	-43%
•	144,089,720	157,812,452	149,212,982	173,167,151	165,176,363	10%
Actual Expenditure Rate	96%		95%		95%	
Contribution to (Use of) Reserves	\$9,063,902	(\$3,923,531)	\$5,293,161	*(\$14,593,392)	(\$6,602,604)	

#### \*Planned Use of General Fund Reserves in FY 2020:

The FY 2020 budget proposes expenses in excess of revenues by \$14.5 million. This is due to two large, one-time appropriations planned in FY 2020, which follows several years of adding to General Fund reserves. As shown on Page 41, over the last five years the College has contributed over \$40 million to reserves after the five preceding years in which reserve balances diminished.

**New Voluntary Retirement Benefit:** In March 2019, the Board of Trustees approved a new permanent benefit for eligible full-time employees. The benefit will provide a payment upon retirement to employees eligible to retire under the Kansas Public Employees Retirement System (KPERS). Payments will be based on accrued sick leave and years of service. In order to establish the accrual for this new benefit, the total eligible amount of \$5.8 million was budgeted as an employee benefit cost in FY 2020 and included in the Salaries and Benefits total of \$122.5 million above.

Final Obligation to Approved Facilities Master Plan: In October 2016, the Board of Trustees approved the \$110 million Facilities Master Plan to transform campus facilities and to ensure their relevancy and quality for students for decades to come. The Plan called for various funding sources to support building projects, including the use of \$25 million from General Fund reserves. FY 2020 represents the final and largest budgeted amount to support those projects. A total of \$15 million for Facilities Master Plan projects is budgeted within the Capital amount of \$18.9 million above. The amount budgeted in FY 2019 was \$7 million. The General Fund may be subsequently reimbursed by the JCCC Foundation, dependent on results of capital campaign fundraising for certain projects.

# JOHNSON COUNTY COMMUNITY COLLEGE COMPARATIVE BUDGETS CAPITAL OUTLAY & CAPITAL OUTLAY DEBT SERVICE FUNDS

	Actual FY 2018	Budget <u>FY 2019</u>	Estimated FY 2019	Proposed Budget FY 2020	Estimated FY 2020	% Change '20 Budget <u>to '19 Budget</u>
Revenue:						
Ad Valorem Property Taxes	\$5,433,192	\$5,728,041	\$5,728,041	\$5,996,431	\$5,996,431	5%
Investment Income	116,144	10,000	100,000	50,000	50,000	400%
	5,549,336	5,738,041	5,828,041	6,046,431	6,046,431	5%
Expense:						
Capital	\$1,998,552	\$8,300,000	\$8,300,000	\$6,938,500	\$6,938,500	-16%
Debt Service	3,967,246	1,988,375	1,988,375	1,983,500	1,983,500	0%
	5,965,798	10,288,375	10,288,375	8,922,000	8,922,000	-13%
Actual Expenditure Rate	99%		100%		100%	
Contribution to (Use of) Reserves	(\$416,462)	(\$4,550,334)	(\$4,460,334)	(\$2,875,569)	(\$2,875,569)	

# JOHNSON COUNTY COMMUNITY COLLEGE COMPARATIVE BUDGETS ADULT SUPPLEMENTARY EDUCATION FUND

	Actual FY 2018	Budget FY 2019	Estimated FY 2019	Proposed Budget FY 2020	Estimated FY 2020	% Change '20 Budget to '19 Budget
Revenue:						
Tuition and Fees	\$3,380,705	\$4,162,174	\$4,162,174	\$4,102,183	\$4,102,183	-1%
Investment and Other Income	2,213,953	1,767,600	1,767,600	1,774,900	1,774,900	0%
	5,594,658	5,929,774	5,929,774	5,877,083	5,877,083	-1%
Expense:						
Salaries and Benefits	\$2,332,859	\$3,059,444	\$2,600,527	\$3,378,662	\$2,702,930	10%
Current Operating	2,905,154	4,586,208	3,347,932	4,481,686	3,585,349	-2%
Capital	89,715	247,720	198,176	165,520	132,416	-33%
	5,327,728	7,893,372	6,146,635	8,025,868	6,420,694	2%
Actual Expenditure Rate	71%		78%		80%	
Contribution to (Use of) Reserves	\$266,930	(\$1,963,598)	(\$216,861)	(\$2,148,785)	(\$543,611)	

### JOHNSON COUNTY COMMUNITY COLLEGE COMPARATIVE BUDGETS AUXILIARY ENTERPRISE FUND

	Actual <u>FY 2018</u>	Budget FY 2019	Estimated FY 2019	Proposed Budget FY 2020	Estimated FY 2020	% Change '20 Budget to '19 Budget
Revenue:						
Auxiliary Sales	\$11,090,537	\$11,423,000	\$10,250,000	\$11,217,800	\$11,217,800	-2%
Investment Income	52,564	20,000	60,000	50,000	50,000	150%
	11,143,101	11,443,000	10,310,000	11,267,800	11,267,800	-2%
Expense:						
Salaries and Benefits	\$4,913,069	\$5,668,986	\$5,102,087	\$5,732,377	\$5,331,111	1%
Current Operating	6,298,747	6,937,057	5,896,498	6,517,952	6,061,695	-6%
Capital	90,519	573,755	516,380	100,072	100,072	-83%
	11,302,335	13,179,798	11,514,965	12,350,401	11,492,878	-6%
Actual Expenditure Rate	88%		87%		93%	
Contribution to (Use of) Reserves	(\$159,234)	(\$1,736,798)	(\$1,204,965)	(\$1,082,601)	(\$225,078)	

### JOHNSON COUNTY COMMUNITY COLLEGE COMPARATIVE BUDGETS STUDENT ACTIVITY FUND

	Actual FY 2018	Budget FY 2019	Estimated FY 2019	Proposed Budget FY 2020	Estimated FY 2020	% Change '20 Budget to '19 Budget
Revenue:						
Tuition and Fees	\$2,331,917	\$2,240,000	\$2,240,000	\$2,114,000	\$2,114,000	-6%
Investment and Other Income	35,574	24,500	24,500	28,000	28,000	14%
_	2,367,491	2,264,500	2,264,500	2,142,000	2,142,000	-5%
Expense:						
Salaries and Benefits	\$556,950	\$447,619	\$380,476	\$348,353	\$296,100	-22%
Current Operating	571,734	698,222	593,489	738,673	627,872	6%
Capital	0	0	0	0	0	0%
Grants/Scholarships	1,164,154	1,383,920	1,176,332	1,338,548	1,137,766	-3%
	2,292,838	2,529,761	2,150,297	2,425,574	2,061,738	-4%
Actual Expenditure Rate	84%		85%		85%	
Contribution to (Use of) Reserves	\$74,653	(\$265,261)	\$114,203	(\$283,574)	\$80,262	

		GENERAL FOND	0201		Adopted
Org Code	Organization Description	Account Type	Account	Account Description	Adopted Budget
1101	Business Administration	Salaries & Benefits	52020	FT Reg. Faculty	405,743
1101	business / turninstruction	Salaries & Bellettis	52110	PT Credit Instruction Sup Cont	297,670
			52140	Overload Credit Instrction Sup Cont	60,471
			52190	Other Supplemental Compensation	7,000
			52980	Fringe Benefits Chargeback	189,468
		Salaries & Benefits Total	32300	Tringe benefits chargesack	960,352
		Current Operating	53130	Same Day Travel	400
		current operating	53150	Non-Capital Supplies and Materials	500
			53640	Special Events	1,000
		<b>Current Operating Total</b>	33040	Special Events	1,900
1101 Total		current operating rotal			962,252
1102	Journalism & Media Comm	Salaries & Benefits	52020	FT Reg. Faculty	147,865
1102	Journalism & Media Comm	Salaries & Bellettis	52110	PT Credit Instruction Sup Cont	81,370
			52140	Overload Credit Instrction Sup Cont	3,399
			52150	PT Reg. Hourly	32,041
			52190	Other Supplemental Compensation	5,500
			52980	Fringe Benefits Chargeback	69,679
		Salaries & Benefits Total	32960	Fillige Belletits Chargeback	
		Current Operating	53150	Non Capital Supplies and Materials	<b>339,854</b> 7,000
		Current Operating		Non-Capital Supplies and Materials	•
			53230	Memberships	350
		Comment Commenting Testel	53640	Special Events	1,100
1102 Tatal		Current Operating Total			8,450
1102 Total	Cina Arts	Calarias & Danafits	F2020	ET Dog. Faculty	348,304
1103	Fine Arts	Salaries & Benefits	52020 52110	FT Reg. Faculty	219,917
			-	PT Credit Instruction Sup Cont	288,915
			52140	Overload Credit Instrction Sup Cont	6,180
			52150	PT Reg. Hourly	43,928
			52160	PT Temp. Hourly	26,780
			52190	Other Supplemental Compensation	8,350
		Calarias & Danafita Tatal	52980	Fringe Benefits Chargeback	119,087
		Salaries & Benefits Total	F2060	Control   Control	713,156
		Current Operating	53060	Contracted Services	1,500
			53110	Overnight Travel	1,500
			53150	Non-Capital Supplies and Materials	42,815
			53230	Memberships	1,550
		6	53640	Special Events	300
		Current Operating Total	- 406-		47,665
		Capital Items	54065	Art Acquisitions	3,000
4402 T-+-I		Capital Items Total			3,000
1103 Total	Cardiah	Salaries & Benefits	F2020	ET Dog. Faculty	763,821
1104	English	Salaries & Benefits	52020	FT Reg. Faculty	2,027,356
			52110	PT Credit Instruction Sup Cont	1,236,000
			52140	Overload Credit Instrction Sup Cont	158,620
			52190	Other Supplemental Compensation	15,000
		Calada O Dan Cha Tarah	52980	Fringe Benefits Chargeback	908,113
		Salaries & Benefits Total	52440	0.00011.70001	4,345,089
		Current Operating	53110	Overnight Travel	17,000
			53130	Same Day Travel	2,500
			53640	Special Events	16,000
4404 7		Current Operating Total			35,500
1104 Total	Caraign Languages	Colonias Q Danastita	F2020	ET Dog Fooulty	4,380,589
1105	Foreign Languages	Salaries & Benefits	52020	FT Reg. Faculty	409,500
			52110	PT Credit Instruction Sup Cont	252,350
			52140	Overload Credit Instrction Sup Cont	25,750
			52190	Other Supplemental Compensation	5,500
		Calada O Divide Train	52980	Fringe Benefits Chargeback	183,136
		Salaries & Benefits Total	F04:5	O contribution I	876,236
		Current Operating	53110	Overnight Travel	2,750
4405 7		Current Operating Total			2,750
1105 Total	Communication Studies	Colonias Q Dana Cu	F3030	ET Dog Foodby	878,986
1106	Communication Studies	Salaries & Benefits	52020	FT Reg. Faculty	524,822
			52110	PT Credit Instruction Sup Cont	515,000
			52140	Overload Credit Instrction Sup Cont	12,360
			52190	Other Supplemental Compensation	8,000
			52980	Fringe Benefits Chargeback	250,200
		Salaries & Benefits Total		0	1,310,382
		Current Operating	53110	Overnight Travel	3,850
			53150	Non-Capital Supplies and Materials	650

		GENERAL FUND	0201		A doubted by
Org Code	Organization Description	Account Type	Account	Account Description	Adopted Budget
Olg Couc	Organization Description	Account Type	53230	Memberships	100
		<b>Current Operating Total</b>	53640	Special Events	2,000 <b>6,600</b>
1106 Total		Current Operating rotal			1,316,982
1108	Theater	Salaries & Benefits	52010	FT Reg. Salaried	64,702
			52020	FT Reg. Faculty	157,023
			52110 52140	PT Credit Instruction Sup Cont Overload Credit Instrction Sup Cont	86,520 3,399
			52150	PT Reg. Hourly	29,190
			52160	PT Temp. Hourly	25,956
			52190 52980	Other Supplemental Compensation Fringe Benefits Chargeback	29,500 99,390
		Salaries & Benefits Total	32980	Fringe Benefits Chargeback	<b>495,681</b>
		Current Operating	53060	Contracted Services	11,500
			53110	Overnight Travel	1,500
			53150 53230	Non-Capital Supplies and Materials	36,000 750
			53610	Memberships Rentals and Leases	2,750
		<b>Current Operating Total</b>	33010	Remais and Leases	52,500
		Capital Items	54050	Furniture and Equipment	35,000
1108 Total		Capital Items Total			35,000 E93 191
1108 10181	Music	Salaries & Benefits	52020	FT Reg. Faculty	<b>583,181</b> 227,260
			52110	PT Credit Instruction Sup Cont	282,838
			52140	Overload Credit Instrction Sup Cont	1,591
			52160 52190	PT Temp. Hourly Other Supplemental Compensation	14,054 3,000
			52190	Fringe Benefits Chargeback	114,006
		Salaries & Benefits Total	32333	ge zenems ena gezaek	642,749
		Current Operating	53060	Contracted Services	9,800
			53110 53130	Overnight Travel Same Day Travel	1,500 400
			53150	Non-Capital Supplies and Materials	13,680
			53610	Rentals and Leases	450
4400 T. I. I		<b>Current Operating Total</b>			25,830
<b>1109 Total</b> 1110	Architecture	Salaries & Benefits	52020	FT Reg. Faculty	<b>668,579</b> 153,911
1110	Arcintecture	Salaries & Delients	52110	PT Credit Instruction Sup Cont	3,502
			52140	Overload Credit Instrction Sup Cont	14,008
		Calarias C Danafita Tatal	52980	Fringe Benefits Chargeback	62,034
		Salaries & Benefits Total Current Operating	53110	Overnight Travel	<b>233,455</b> 1,000
		current operating	53130	Same Day Travel	500
			53150	Non-Capital Supplies and Materials	700
		Commant On anoting Total	53230	Memberships	385
1110 Total		Current Operating Total			2,585 236,040
1111	Mathematics	Salaries & Benefits	52020	FT Reg. Faculty	2,181,141
			52110	PT Credit Instruction Sup Cont	1,010,340
			52140	Overload Credit Instrction Sup Cont	185,400
			52190 52980	Other Supplemental Compensation Fringe Benefits Chargeback	37,000 952,710
		Salaries & Benefits Total	2-200	ğ ğ	4,366,591
		Current Operating	53110	Overnight Travel	13,500
			53130 53150	Same Day Travel Non-Capital Supplies and Materials	7,000 12,500
			53230	Memberships	12,500 1,200
			53640	Special Events	2,500
4444 =		<b>Current Operating Total</b>			36,700
<b>1111 Total</b> 1112	Engineering	Salaries & Benefits	52020	FT Reg. Faculty	<b>4,403,291</b> 80,089
1112	Luguicciiiig	שומווכז ע שבוובוונג	52020	PT Credit Instruction Sup Cont	3,399
			52140	Overload Credit Instrction Sup Cont	4,120
			52190	Other Supplemental Compensation	500
		Salaries & Benefits Total	52980	Fringe Benefits Chargeback	32,191
		Current Operating	53150	Non-Capital Supplies and Materials	<b>120,299</b> 1,000
		Current Operating Total	23230	sapital supplies and materials	1,000
1112 Total					121,299
1113	Humanities	Salaries & Benefits	52020 52110	FT Reg. Faculty	565,732
			52110	PT Credit Instruction Sup Cont	397,838

		GENERAL FUND (	0201		
					Adopted
Org Code	Organization Description	Account Type	Account	Account Description	Budget
			52140	Overload Credit Instrction Sup Cont	15,383
			52160	PT Temp. Hourly	6,180
			52190	Other Supplemental Compensation	7,700
			52980	Fringe Benefits Chargeback	257,509
		Salaries & Benefits Total	F2440	Over and least Torontol	1,250,341
		Current Operating	53110	Overnight Travel	3,500
		Comment Operating Tatal	53230	Memberships	500
1113 Total		Current Operating Total			4,000 1,254,341
1115 Total	Sciences	Salaries & Benefits	52110	PT Credit Instruction Sup Cont	22,279
1113	Sciences	Salaries & Bellettis	52190	Other Supplemental Compensation	15,000
			52980	Fringe Benefits Chargeback	3,031
		Salaries & Benefits Total		g	40,310
		Current Operating	53060	Contracted Services	18,300
			53110	Overnight Travel	17,000
			53150	Non-Capital Supplies and Materials	10,000
			53640	Special Events	1,500
		Current Operating Total			46,800
1115 Total					87,110
1116	Physical Science	Salaries & Benefits	52020	FT Reg. Faculty	83,615
			52110	PT Credit Instruction Sup Cont	53,045
			52140	Overload Credit Instrction Sup Cont	2,781
			52190 52980	Other Supplemental Compensation Fringe Benefits Chargeback	140 37,478
		Salaries & Benefits Total	32980	Fringe Benefits Chargeback	177,059
		Current Operating	53150	Non-Capital Supplies and Materials	1,000
		Current Operating Total	33130	Non capital supplies and Materials	1,000
1116 Total		carrent operating rotal			178,059
1117	Health & Wellness	Salaries & Benefits	52020	FT Reg. Faculty	434,353
			52110	PT Credit Instruction Sup Cont	276,449
			52140	Overload Credit Instrction Sup Cont	20,393
			52150	PT Reg. Hourly	27,572
			52160	PT Temp. Hourly	50,033
			52190	Other Supplemental Compensation	56 <i>,</i> 975
			52980	Fringe Benefits Chargeback	199,938
		Salaries & Benefits Total			1,065,713
		Current Operating	53060	Contracted Services	12,000
			53110	Overnight Travel	2,500
			53130 53150	Same Day Travel Non-Capital Supplies and Materials	500 25,000
			53230	Memberships	23,000
			53620	Repairs and Maintenance	3,000
		<b>Current Operating Total</b>	33020	Repairs and Maintenance	43,230
		Capital Items	54050	Furniture and Equipment	24,200
		Capital Items Total		- 4	24,200
1117 Total					1,133,143
1118	Astronomy	Salaries & Benefits	52020	FT Reg. Faculty	158,260
			52140	Overload Credit Instrction Sup Cont	16,995
			52980	Fringe Benefits Chargeback	63,704
		Salaries & Benefits Total			238,959
		Current Operating	53150	Non-Capital Supplies and Materials	2,100
4440 = 1 1		Current Operating Total			2,100
1118 Total	History	Calarias O Danafita	E2020	ET Pog. Faculty	<b>241,059</b>
1119	History	Salaries & Benefits	52020 52110	FT Reg. Faculty	554,857
			52110 52140	PT Credit Instruction Sup Cont Overload Credit Instrction Sup Cont	241,020 13,596
			52140	Other Supplemental Compensation	5,350
			52980	Fringe Benefits Chargeback	238,362
		Salaries & Benefits Total	32300	ge beliefts chargeback	1,053,185
		Current Operating	53110	Overnight Travel	4,000
		, 0	53230	Memberships	1,000
			53640	Special Events	1,500
		<b>Current Operating Total</b>			6,500
1119 Total					1,059,685
1120	Political Science	Salaries & Benefits	52020	FT Reg. Faculty	152,970
			52110	PT Credit Instruction Sup Cont	117,420
			52140	Overload Credit Instrction Sup Cont	6,798
			52190	Other Supplemental Compensation	1,624
		Salaries & Benefits Total	52980	Fringe Benefits Chargeback	70,471 <b>349,283</b>
		Current Operating	53110	Overnight Travel	1,000
		Carrent Operating	22110	Overing it itavel	1,000

		GENERAL FUND	0201		
Org Code	Organization Description	Account Type	Account	Account Description	Adopted Budget
	-	_	53640	Special Events	5,400
4420 T-+-I		<b>Current Operating Total</b>			6,400
<b>1120 Total</b> 1121	Anthropology	Salaries & Benefits	52020	ET Pog. Faculty	<b>355,683</b>
1121	Antinopology	Salaries & Belletits	52020	FT Reg. Faculty PT Credit Instruction Sup Cont	165,835 125,186
			52110	Overload Credit Instriction Sup Cont	6,790
			52190	Other Supplemental Compensation	3,850
			52980	Fringe Benefits Chargeback	73,946
		Salaries & Benefits Total		0 0	375,607
		Current Operating	53110	Overnight Travel	1,000
			53150	Non-Capital Supplies and Materials	500
			53640	Special Events	4,400
		Current Operating Total			5,900
1121 Total	Developing to the	Calarias O Danasita	F2020	ET Dan Familia	381,507
1122	Psychology	Salaries & Benefits	52020	FT Reg. Faculty	510,039
			52110 52140	PT Credit Instruction Sup Cont	376,517
			52140	Overload Credit Instrction Sup Cont Other Supplemental Compensation	20,394
			52980	Fringe Benefits Chargeback	7,350 233,720
		Salaries & Benefits Total	32360	Tringe benefits chargeback	1,148,019
		Current Operating	53110	Overnight Travel	3,000
		Current Operating Total	33223	o ronnight march	3,000
1122 Total					1,151,019
1123	Sociology	Salaries & Benefits	52020	FT Reg. Faculty	411,804
			52110	PT Credit Instruction Sup Cont	293,550
			52140	Overload Credit Instrction Sup Cont	13,580
			52190	Other Supplemental Compensation	7,350
			52980	Fringe Benefits Chargeback	187,736
		Salaries & Benefits Total	50050		914,019
		Current Operating	53060	Contracted Services	1,500
			53110	Overnight Travel	2,500
		Current Operating Total	53230	Memberships	150
1123 Total		Current Operating Total			4,150 918,169
1124	Internatl Archaeological Field Sch	Salaries & Benefits	52190	Other Supplemental Compensation	3,100
	meeriaar, wenaeeregiear riela een	Salaries & Bellettes	52980	Fringe Benefits Chargeback	252
		Salaries & Benefits Total		g	3,352
		Current Operating	53060	Contracted Services	3,000
		, 5	53130	Same Day Travel	350
			53150	Non-Capital Supplies and Materials	3,000
		Current Operating Total			6,350
1124 Total		6 1	50000		9,702
1125	Reading	Salaries & Benefits	52020	FT Reg. Faculty	278,403
			52110	PT Credit Instruction Sup Cont	154,489
			52140 52190	Overload Credit Instrction Sup Cont Other Supplemental Compensation	10,815 8,000
			52980	Fringe Benefits Chargeback	123,725
		Salaries & Benefits Total	32300	Tringe benefits chargeback	575,431
		Current Operating	53110	Overnight Travel	5,000
		carrent operating	53130	Same Day Travel	1,000
			53150	Non-Capital Supplies and Materials	750
		<b>Current Operating Total</b>			6,750
1125 Total					582,181
1126	Economics	Salaries & Benefits	52020	FT Reg. Faculty	401,266
			52110	PT Credit Instruction Sup Cont	214,240
			52140	Overload Credit Instrction Sup Cont	53,045
			52190	Other Supplemental Compensation	4,000
		Salarios & Bonofita Total	52980	Fringe Benefits Chargeback	180,074
		Salaries & Benefits Total	521FA	Non-Capital Supplies and Materials	<b>852,625</b>
		Current Operating  Current Operating Total	53150	Non-Capital Supplies and Materials	100 <b>100</b>
1126 Total		Current Operating rotal			852,725
1127	Human Sciences	Salaries & Benefits	52020	FT Reg. Faculty	528,012
,		Caracter & Deficito	52110	PT Credit Instruction Sup Cont	193,413
			52140	Overload Credit Instrction Sup Cont	30,900
			52190	Other Supplemental Compensation	500
			52980	Fringe Benefits Chargeback	226,208
		Salaries & Benefits Total		<u> </u>	979,034
		Current Operating	53110	Overnight Travel	3,000
			53150	Non-Capital Supplies and Materials	54,780
					,

		GENERAL FUND	0201		
					Adopted
Org Code	Organization Description	Account Type	Account	Account Description	Budget
	- G		53230	Memberships	200
		<b>Current Operating Total</b>		•	57,980
1127 Total		, č			1,037,014
1128	Biology	Salaries & Benefits	52020	FT Reg. Faculty	689,900
			52110	PT Credit Instruction Sup Cont	237,120
			52140	Overload Credit Instrction Sup Cont	30,900
			52190	Other Supplemental Compensation	1,500
			52980	Fringe Benefits Chargeback	293,595
		Salaries & Benefits Total			1,253,015
		Current Operating	53060	Contracted Services	600
			53150	Non-Capital Supplies and Materials	50,000
		Current Operating Total	- 40-0		50,600
		Capital Items	54050	Furniture and Equipment	42,755
1128 Total		Capital Items Total			42,755
1128 IOIai	Chemistry	Salaries & Benefits	52020	FT Reg. Faculty	<b>1,346,370</b> 944,130
1129	Chemistry	Salaries & Belletits	52110	PT Credit Instruction Sup Cont	286,443
			52110	Overload Credit Instrction Sup Cont	116,905
			52190	Other Supplemental Compensation	500
			52980	Fringe Benefits Chargeback	404,631
		Salaries & Benefits Total	32300	Tringe Berieffes enargesack	1,752,609
		Current Operating	53150	Non-Capital Supplies and Materials	51,100
		Current Operating Total	33233	Tron capital cappines and materials	51,100
1129 Total		carrent operating rotal			1,803,709
1130	Geosciences	Salaries & Benefits	52020	FT Reg. Faculty	162,330
			52110	PT Credit Instruction Sup Cont	80,340
			52140	Overload Credit Instrction Sup Cont	11,330
			52190	Other Supplemental Compensation	280
			52980	Fringe Benefits Chargeback	71,401
		Salaries & Benefits Total			325,681
		Current Operating	53150	Non-Capital Supplies and Materials	2,200
		<b>Current Operating Total</b>			2,200
1130 Total		6 1	50000	57.0	327,881
1131	Organismal Biology	Salaries & Benefits	52020	FT Reg. Faculty	110,702
			52110	PT Credit Instruction Sup Cont	6,896
			52140 52190	Overload Credit Instrction Sup Cont Other Supplemental Compensation	3,183 100
			52190	Fringe Benefits Chargeback	44,422
		Salaries & Benefits Total	32960	Fillige Belletits Chargeback	165,303
		Current Operating	53150	Non-Capital Supplies and Materials	4,500
		Current Operating Total	33130	Non capital supplies and Materials	4,500
1131 Total		carrent operating rotal			169,803
1132	Physics	Salaries & Benefits	52020	FT Reg. Faculty	243,427
	,		52110	PT Credit Instruction Sup Cont	91,670
			52140	Overload Credit Instrction Sup Cont	31,415
			52190	Other Supplemental Compensation	280
			52980	Fringe Benefits Chargeback	105,891
		Salaries & Benefits Total			472,683
		Current Operating	53150	Non-Capital Supplies and Materials	8,500
		Current Operating Total			8,500
1132 Total		6 1	50000	57.0	481,183
1133	Environmental Science	Salaries & Benefits	52020	FT Reg. Faculty	116,248
			52110	PT Credit Instruction Sup Cont	164,800
			52140	Overload Credit Instrction Sup Cont	8,240
			52190	Other Supplemental Compensation	5,000
		Salaries & Benefits Total	52980	Fringe Benefits Chargeback	60,253 <b>354,541</b>
		Current Operating	53110	Overnight Travel	500
		Current Operating	53150	Non-Capital Supplies and Materials	10,000
			53640	Special Events	3,000
		<b>Current Operating Total</b>	33040	Special Events	<b>13,500</b>
1133 Total					368,041
1201	Fashion Merchandising & Design	Salaries & Benefits	52020	FT Reg. Faculty	218,301
	9 9		52110	PT Credit Instruction Sup Cont	159,135
			52140	Overload Credit Instrction Sup Cont	21,218
			52160	PT Temp. Hourly	4,635
			52190	Other Supplemental Compensation	4,500
			52980	Fringe Benefits Chargeback	101,372
		Salaries & Benefits Total			509,161
		Current Operating	53130	Same Day Travel	600
			53150	Non-Capital Supplies and Materials	13,000

		GENERAL FUND	0201		
					Adopted
Org Code	Organization Description	Account Type	Account	Account Description	Budget
		Current Operating Total	53640	Special Events	1,000
1201 Total		Current Operating Total			14,600 523,761
1202	Accounting	Salaries & Benefits	52020	FT Reg. Faculty	446,160
			52110	PT Credit Instruction Sup Cont	307,661
			52140	Overload Credit Instrction Sup Cont	55,167
			52160	PT Temp. Hourly	14,420
			52190	Other Supplemental Compensation	8,000
		Calanias O Danasita Tatal	52980	Fringe Benefits Chargeback	207,018
		Salaries & Benefits Total	53150	Non Capital Supplies and Materials	1,038,426
		Current Operating	53230	Non-Capital Supplies and Materials Memberships	1,000 1,200
			53640	Special Events	950
		<b>Current Operating Total</b>			3,150
1202 Total					1,041,576
1203	Marketing Management	Salaries & Benefits	52020	FT Reg. Faculty	148,908
			52110	PT Credit Instruction Sup Cont	111,240
			52140 52190	Overload Credit Instrction Sup Cont	24,720
			52190	Other Supplemental Compensation Fringe Benefits Chargeback	4,300 70,043
		Salaries & Benefits Total	32360	Tringe benefits Chargeback	<b>359,211</b>
		Current Operating	53130	Same Day Travel	450
		, ,	53150	Non-Capital Supplies and Materials	1,500
			53230	Memberships	300
			53640	Special Events	600
4202 T-+-I		<b>Current Operating Total</b>			2,850
<b>1203 Total</b> 1204	Business Office Technology	Salaries & Benefits	52020	FT Reg. Faculty	<b>362,061</b> 79,689
1204	business Office reciliology	Salaries & Belletits	52110	PT Credit Instruction Sup Cont	56,650
			52140	Overload Credit Instrction Sup Cont	6,365
			52190	Other Supplemental Compensation	3,500
			52980	Fringe Benefits Chargeback	36 <i>,</i> 789
		Salaries & Benefits Total			182,994
		Current Operating	53130	Same Day Travel	50
			53150 53230	Non-Capital Supplies and Materials Memberships	1,000 150
			53640	Special Events	350
		<b>Current Operating Total</b>	33040	Special Events	<b>1,550</b>
1204 Total		, , , , , , , , , , , , , , , , , , ,			184,544
1205	Hospitality Management	Salaries & Benefits	52010	FT Reg. Salaried	93,411
			52020	FT Reg. Faculty	697,396
			52030	FT Reg. Hourly PT Credit Instruction Sup Cont	144,469
			52110 52140	Overload Credit Instriction Sup Cont	106,090 81,370
			52150	PT Reg. Hourly	21,247
			52170	Temporary Office Aides	10,712
			52190	Other Supplemental Compensation	4,500
			52980	Fringe Benefits Chargeback	402,952
		Salaries & Benefits Total	E2110	Overnight Travel	<b>1,562,147</b>
		Current Operating	53110 53130	Overnight Travel Same Day Travel	8,000 5,000
			53150	Non-Capital Supplies and Materials	201,600
			53210	Printing, Binding & Publications	400
			53230	Memberships	20,000
			53231	Accreditation Expenses	4,000
		Command On a section Total	53640	Special Events	2,500
1205 Total		Current Operating Total			241,500
1205 Total	Legal Studies	Salaries & Benefits	52020	FT Reg. Faculty	<b>1,803,647</b> 232,840
1200		Calaires & Selicitis	52110	PT Credit Instruction Sup Cont	213,236
			52140	Overload Credit Instrction Sup Cont	6,180
			52190	Other Supplemental Compensation	10,500
			52980	Fringe Benefits Chargeback	110,385
		Salaries & Benefits Total	E2452	No Control Constitution of the control	573,140
		Current Operating	53150	Non-Capital Supplies and Materials	200 670
			53230 53231	Memberships Accreditation Expenses	2,200
			53640	Special Events	1,000
		<b>Current Operating Total</b>	55010		4,070
1206 Total					577,210

		GENERAL FUND	0201		
					Adopted
Org Code	Organization Description	Account Type	Account	Account Description	Budget
1207	Information Systems	Salaries & Benefits	52020	FT Reg. Faculty	615,810
			52110	PT Credit Instruction Sup Cont	234,531
			52140	Overload Credit Instrction Sup Cont	47,380
			52160	PT Temp. Hourly	10,926
			52190	Other Supplemental Compensation	5,350
			52980	Fringe Benefits Chargeback	266,908
		Salaries & Benefits Total	02000	ringe zeneme enargebaen	1,180,905
		Current Operating	53150	Non-Capital Supplies and Materials	3,000
			33130	Non-Capital Supplies and Materials	
4207 T-4-1		Current Operating Total			3,000
<b>1207 Total</b>	C. I. D. I.	Calada O Dana Cita	F2020	ET D E lt	1,183,905
1208	Graphic Design	Salaries & Benefits	52020	FT Reg. Faculty	362,763
			52110	PT Credit Instruction Sup Cont	166,785
			52140	Overload Credit Instrction Sup Cont	21,012
			52160	PT Temp. Hourly	10,712
			52190	Other Supplemental Compensation	11,000
			52980	Fringe Benefits Chargeback	159,889
		Salaries & Benefits Total		9	732,161
		Current Operating	53060	Contracted Services	2,000
		earrent operating	53110	Overnight Travel	2,500
			53130	Same Day Travel	400
				Non-Capital Supplies and Materials	
			53150	• • • • • • • • • • • • • • • • • • • •	16,200
			53610	Rentals and Leases	2,000
		_	53640	Special Events	1,500
		Current Operating Total			24,600
1208 Total					756,761
1210	Automotive Technology	Salaries & Benefits	52020	FT Reg. Faculty	219,796
			52030	FT Reg. Hourly	35,538
			52110	PT Credit Instruction Sup Cont	175,100
			52140	Overload Credit Instrction Sup Cont	18,540
			52980	Fringe Benefits Chargeback	120,881
		Salaries & Benefits Total	02000	ringe zeneme enargebaen	569,855
		Current Operating	53060	Contracted Services	1,500
		current operating	53150		45,000
			53230	Non-Capital Supplies and Materials	,
				Memberships	705
			53231	Accreditation Expenses	1,000
		Current Operating Total			48,205
		Capital Items	54050	Furniture and Equipment	60,000
		Capital Items Total			60,000
1210 Total					678,060
1211	Computer Drafting & Design	Salaries & Benefits	52020	FT Reg. Faculty	237,477
			52110	PT Credit Instruction Sup Cont	39,475
			52140	Overload Credit Instrction Sup Cont	33,527
			52190	Other Supplemental Compensation	3,850
			52980	Fringe Benefits Chargeback	99,766
		Salaries & Benefits Total		g g	414,095
		Current Operating	53110	Overnight Travel	1,500
			53150	Non-Capital Supplies and Materials	10,500
			53640	Special Events	200
		<b>Current Operating Total</b>	33040	Special Events	12,200
1211 Total		Current Operating rotal			426,295
1211 Total	Electronics Technology	Salaries & Benefits	52020	ET Reg. Faculty	76,629
1212	Ficchionics reciniones	שומווכי ע טכווכווני	52020	FT Reg. Faculty	
			-	PT Credit Instruction Sup Cont	20,600
			52140	Overload Credit Instrction Sup Cont	30,900
			52980	Fringe Benefits Chargeback	34,363
		Salaries & Benefits Total			162,492
		Current Operating	53150	Non-Capital Supplies and Materials	15,000
		<b>Current Operating Total</b>			15,000
1212 Total					177,492
1214	Fire Science	Salaries & Benefits	52020	FT Reg. Faculty	79,870
			52110	PT Credit Instruction Sup Cont	27,295
			52140	Overload Credit Instrction Sup Cont	3,974
			52150	PT Reg. Hourly	27,760
			52160	PT Temp. Hourly	53,560
			52190	Other Supplemental Compensation	400
			52980	Fringe Benefits Chargeback	41,944
		Salaries & Benefits Total			234,802
		Current Operating	53060	Contracted Services	2,425
			53110	Overnight Travel	3,500
			53150	Non-Capital Supplies and Materials	39,400
			53231	Accreditation Expenses	1,980
				12	,

		GENERAL FUND	U2U1		
0 0					Adopted
Org Code	Organization Description	Account Type	Account 53610	Account Description	Budget
			53610	Rentals and Leases	18,500
		<b>Current Operating Total</b>	33040	Special Events	600 <b>66,405</b>
1214 Total		Current Operating Total			301,207
1215	Administration of Justice	Salaries & Benefits	52020	FT Reg. Faculty	164,451
	Administration of Justice	Gararies & Derichts	52110	PT Credit Instruction Sup Cont	129,162
			52140	Overload Credit Instrction Sup Cont	13,596
			52190	Other Supplemental Compensation	3,850
			52980	Fringe Benefits Chargeback	76,680
		Salaries & Benefits Total			387,739
		Current Operating	53110	Overnight Travel	1,000
			53130	Same Day Travel	50
			53150	Non-Capital Supplies and Materials	250
		Command Commandia a Tabal	53640	Special Events	300
1215 Total		Current Operating Total			1,600 389,339
1215 Total	Police Academy	Salaries & Benefits	52010	FT Reg. Salaried	103,872
1210	Folice Academy	Salaries & Dellerits	52980	Fringe Benefits Chargeback	37,332
		Salaries & Benefits Total	32300	Tringe benefits chargeback	141,204
		Current Operating	53110	Overnight Travel	2,500
		current operating	53130	Same Day Travel	500
			53150	Non-Capital Supplies and Materials	18,300
			53640	Special Events	2,200
		<b>Current Operating Total</b>		•	23,500
1216 Total					164,704
1218	Dental Hygiene	Salaries & Benefits	52020	FT Reg. Faculty	381,457
			52110	PT Credit Instruction Sup Cont	133,900
			52150	PT Reg. Hourly	14,752
			52190 52980	Other Supplemental Compensation	1,700
		Salaries & Benefits Total	32980	Fringe Benefits Chargeback	163,135 <b>694,944</b>
		Current Operating	53060	Contracted Services	1,500
		current operating	53110	Overnight Travel	3,000
			53130	Same Day Travel	1,000
			53150	Non-Capital Supplies and Materials	65,095
			53230	Memberships	1,045
			53231	Accreditation Expenses	4,500
		Current Operating Total			76,140
		Capital Items	54050	Furniture and Equipment	166,000
1210 Tatal		Capital Items Total			166,000
<b>1218 Total</b> 1219	Nursing	Salaries & Benefits	52020	FT Reg. Faculty	<b>937,084</b> 910,680
1219	Nursing	Salaries & Dellerits	52110	PT Credit Instruction Sup Cont	164,800
			52160	PT Temp. Hourly	185,400
			52190	Other Supplemental Compensation	3,300
			52980	Fringe Benefits Chargeback	387,365
		Salaries & Benefits Total		S S	1,651,545
		Current Operating	53060	Contracted Services	5,500
			53110	Overnight Travel	6,500
			53130	Same Day Travel	2,000
			53150	Non-Capital Supplies and Materials	37,165
			53230	Memberships	3,600
		6	53231	Accreditation Expenses	2,875
		Current Operating Total	F 40F0	Francisco and Farriage and	57,640
		Capital Items  Capital Items Total	54050	Furniture and Equipment	10,000 <b>10,000</b>
1219 Total		Capital Items Total			1,719,185
1219 Total	Emergency Medical Science	Salaries & Benefits	52020	FT Reg. Faculty	413,128
1220		Jaidines & Bellellis	52110	PT Credit Instruction Sup Cont	164,800
			52160	PT Temp. Hourly	284,645
			52190	Other Supplemental Compensation	5,000
			52410	Communication Stipend	3,600
			52980	Fringe Benefits Chargeback	189,719
		Salaries & Benefits Total		-	1,060,891
		Current Operating	53060	Contracted Services	74,000
			53110	Overnight Travel	4,000
			53130	Same Day Travel	2,750
			53150	Non-Capital Supplies and Materials	56,500
			53161	Computer Software & Licenses	600
			53230	Memberships	1,000

Account Description   Account Section   Accoun			GENERAL FUND	0201		
1220 Total						Adopted
1220 Total	Org Code	Organization Description	Account Type	Account	Account Description	· ·
1220 Total   1221 Total   1221 Total   1221 Total   1222 Total   1222 Total   1223 Total   1223 Total   1224 Total   1224 Total   1224 Total   1225 Total   122				53231	Accreditation Expenses	
1221   1221   1222			_	53620	Repairs and Maintenance	
1221   Pental Health on Wheels	1220 T-+-!		Current Operating Total			
Salaries & Benefits Total   Current Operating   Salaries & Benefits   Salaries & Benef		Dontal Health on Wheels	Salarios & Ponofits	E2020	ET Pog. Faculty	
Salaries & Benefits Total   1,720   1,721   1,720   1,721   1,720   1,721   1,720	1221	Dental Health on Wheels	Salaries & Bellents			
221 Total						
1221 Total						
1221 Total			Salaries & Benefits Total		0	
1221 Total   1227 Total   1227 Total   1228 Total   1228 Total   1229   1221 Total   1221 Total   1222 Total   1225 Total   1225 Total   1226 Total   1227 Total   1226 Total   1227 Total   1227 Total   1227 Total   1226 Total   1227 Total   1227 Total   1226 Total   1226 Total   1226 Total   1226 Total   1226 Total   1227 Total   1227 Total   1226 Total   1227 Total   1227 Total   1227 Total   1227 Total   1226 Total   1227 Total   1226 Tota			Current Operating			
1221 total			Comment Commenting Total	53150	Non-Capital Supplies and Materials	
1223   Interior Merchandising & Design   Salaries & Benefits   S2020   FT Reg. Faculty   Yar-Normal   Yar-N	1221 Total		Current Operating Total			
1224   Fine Art Photography/Film   Salaries & Benefits   Salarie		Interior Merchandising & Design	Salaries & Benefits	52020	FT Reg. Faculty	
Salaries & Benefits Total   Current Operating   Salaries & Benefits   Salaries & Benef		meeror meronanaionig a zeoign				
Salaries & Benefits Total   Current Operating   Salaries & Benefits   Salaries & Benefits   Salaries & Benefits   Salaries & Salar						
Salaries & Benefits Total   Current Operating   Salaries & Benefits Total   Current Operating   Salaries & Benefits   Salaries & B						
Salaries & Benefits Total   Current Operating   Salaries & Benefits   Salaries & Benef					Other Supplemental Compensation	
Current Operating   Sa11			Colonias & Donafita Total	52980	Fringe Benefits Chargeback	
1223 Total   1224				53110	Overnight Travel	
14,000   1223 Total   1224   Fine Art Photography/Film   Salaries & Benefits   52020   Fire Reg. Hourly   124,575   1225 Total   1226   Metal Fab (Welding) Technology   Salaries & Benefits Total   Current Operating Current Ope			current operating			,
1223 Total   1224						
17,000   1				53230	Memberships	•
1224   Fine Art Photography/Film				53640	Special Events	
1224   Fine Art Photography/Film	4000 T. I. I		Current Operating Total			
124 Total		Eine Art Bhotography/Eilm	Salarios & Ponofits	E2020	ET Pog. Faculty	
Salaries & Benefits Total   Current Operating Total   Current Operating	1224	rine Art Photography/Film	Salaries & Berlents			
Salaries & Benefits Total   Current Operating   Salaries & Benefits   Salaries & Benefits   Salaries & Benefits   Salaries & Salaries & Benefits   Salaries & Salar						
Salaries & Benefits Total   Current Operating   Salaries & Benefits   Current Operating   Salaries & Benefits   Salaries & Benefit						
Salaries & Benefits Total   Current Operating   Salaries & Benefits Total   Current Operating   Salaries & Benefits   Salaries & S						
Current Operating				52980	Fringe Benefits Chargeback	
1224 Total   1225   Total   1226 Total   1226 Total   1226 Total   1229 Total   1				F2000	Combined Comition	
1224 Total   1225			Current Operating			
1224 Total   1225						
1224 Total   1225						•
1225   HVAC   Salaries & Benefits   52020   FT Reg. Faculty   148,585   52140   Overload Credit Instruction Sup Cont   78,280						
1225   HVAC			<b>Current Operating Total</b>		•	
1225 Total				50000		
1,225   Total   1225   Total   1226   Total   1226   Total   1226   Total   1229   Industrial Technology   Salaries & Benefits Total   Current Operating Total   Current Operating Total   Current Operating Total   Current Operating Total   1229   Industrial Technology   Salaries & Benefits Total   Current Operating Total   1229   Industrial Technology   Salaries & Benefits   Salaries & Benefi	1225	HVAC	Salaries & Benefits			
Salaries & Benefits Total   Current Operating Operatin						
Salaries & Benefits Total Current Operating Current Operating Total  1226 Metal Fab (Welding) Technology  Salaries & Benefits  Metal Fab (Welding) Technology  Salaries & Benefits  Salaries & Benefit						
Salaries & Benefits Total Current Operating Current Operating Current Operating Current Operating Total  1226 Metal Fab (Welding) Technology  Salaries & Benefits  Salaries & Benefits Salaries & Benefits Salaries & Benefits Salaries & Benefits Salaries & Benefits Salaries & Benefits Salaries & Benefits Total Current Operating Current Operating Current Operating Salaries & Benefits Sal						
1225 Total   1226   Metal Fab (Welding) Technology   Salaries & Benefits   52020   FT Reg. Faculty   131,090   52110   PT Credit Instruction Sup Cont   61,800   52140   Overload Credit Instruction Sup Cont   21,167   52160   PT Temp. Hourly   15,486   52980   Fringe Benefits Chargeback   59,871   53150   Non-Capital Supplies and Materials   30,500   1226 Total   1229   Industrial Technology   Salaries & Benefits Total   Current Operating Total   52140   Overload Credit Instruction Sup Cont   319,914   1229   Industrial Technology   Salaries & Benefits   52020   FT Reg. Faculty   76,354   52140   Overload Credit Instruction Sup Cont   52,974   52980   Fringe Benefits Chargeback   32,564   32,564   52980   Fringe Benefits Chargeback   32,564			Salaries & Benefits Total		3	
1225 Total   1226   Metal Fab (Welding) Technology   Salaries & Benefits   52020   FT Reg. Faculty   131,090   52110   PT Credit Instruction Sup Cont   61,800   52140   Overload Credit Instruction Sup Cont   52140   PT Temp. Hourly   15,486   52980   Fringe Benefits Chargeback   59,871   289,414   Current Operating   Current Operating   Total   T				53150	Non-Capital Supplies and Materials	
Metal Fab (Welding) Technology   Salaries & Benefits   52020   FT Reg. Faculty   131,090   52110   PT Credit Instruction Sup Cont   61,800   52140   Overload Credit Instruction Sup Cont   521,167   52160   PT Temp. Hourly   15,486   52980   Fringe Benefits Chargeback   59,871   289,414   Current Operating Total			Current Operating Total			
Salaries & Benefits Total   Salaries & Benefits   Salaries & Salaries & Benefits   Salaries & Benefi		Motal Eab (Molding) Tochnology	Salarios & Ronofita	52020	ET Pog. Faculty	
Salaries & Benefits Total Current Operating Total   Salaries & Benefits & Benefits   Salaries & S	1220	ivictal Lab (vvelullig) Technology	Jaiaries & Deriells			
Salaries & Benefits Total Current Operating Total 1226 Total 1229   Industrial Technology   Salaries & Benefits Total Current Operating Total 1229   Total 1229 Total 1231   Computer Support Specialist   Salaries & Benefits   Salaries & Sala						•
Salaries & Benefits Total Current Operating Current Operating Total  1226 Total  1229 Industrial Technology  Salaries & Benefits Total Current Operating Total  Salaries & Benefits  Salaries & Benefits Total Current Operating Total  1231 Computer Support Specialist  Salaries & Benefits  Salaries & Benefits  Salaries & Benefits  Salaries & Benefits  Overload Credit Instruction Sup Cont 1700  17						
Current Operating Current Operating Total  1226 Total  1229 Industrial Technology Salaries & Benefits 52020 FT Reg. Faculty 76,354 52110 PT Credit Instruction Sup Cont 5,974 52980 Fringe Benefits Chargeback 32,564 139,612  Current Operating Current Operating Total  1229 Total  1231 Computer Support Specialist Salaries & Benefits Salaries & Salaries & Benefits Salaries &				52980	Fringe Benefits Chargeback	
Current Operating Total  1226 Total  1229 Industrial Technology Salaries & Benefits 52020 FT Reg. Faculty 76,354  52110 PT Credit Instruction Sup Cont 24,720  52140 Overload Credit Instruction Sup Cont 5,974  52980 Fringe Benefits Chargeback 32,564  Current Operating Current Operating Total  1231 Computer Support Specialist Salaries & Benefits 52020 FT Reg. Faculty 160,524  52110 PT Credit Instruction Sup Cont 103,000  52140 Overload Credit Instruction Sup Cont 25,750						
1226 Total 1229 Industrial Technology Salaries & Benefits 52020 FT Reg. Faculty 76,354 52110 PT Credit Instruction Sup Cont 24,720 52140 Overload Credit Instruction Sup Cont 5,974 52980 Fringe Benefits Chargeback 32,564 Current Operating Current Operating Total 1231 Computer Support Specialist Salaries & Benefits Salaries &				53150	Non-Capital Supplies and Materials	
1229 Industrial Technology  Salaries & Benefits  Description  Salaries & Benefits  Salaries & Benefits  Salaries & Benefits  Salaries & Benefits  Salaries & Benefits Total  Current Operating Current Operating Total  Curre	1226 Total		Current Operating Total			
52110 PT Credit Instruction Sup Cont 24,720 52140 Overload Credit Instruction Sup Cont 5,974 52980 Fringe Benefits Chargeback 32,564  Salaries & Benefits Total Current Operating Current Operating Total  1229 Total  1231 Computer Support Specialist Salaries & Benefits Salaries & Salaries		Industrial Technology	Salaries & Renefits	52020	FT Reg. Faculty	
Salaries & Benefits Total Current Operating Current Operating Total  1229 Total  Computer Support Specialist  Computer Support Speci			Cararies & Deficitio		PT Credit Instruction Sup Cont	
Salaries & Benefits Total Current Operating Current Operating Total  1229 Total  Computer Support Specialist  Computer Support Speci						
Current Operating Current Operating Total 1,700  1229 Total  1231 Computer Support Specialist Salaries & Benefits Solution Support Specialist Salaries & Benefits Solution Support Specialist Salaries & Benefits Solution Support Specialist Solution Specialist Specialist Solution Specialist Solution Specialist Specialist Specialist Spe				52980		32,564
1229 Total 1231 Computer Support Specialist Salaries & Benefits 52020 FT Reg. Faculty 160,524 52110 PT Credit Instruction Sup Cont 103,000 52140 Overload Credit Instruction Sup Cont 25,750						
1229 Total1231Computer Support SpecialistSalaries & Benefits52020FT Reg. Faculty160,52452110PT Credit Instruction Sup Cont103,00052140Overload Credit Instriction Sup Cont25,750				53150	Non-Capital Supplies and Materials	
1231 Computer Support Specialist Salaries & Benefits 52020 FT Reg. Faculty 160,524 52110 PT Credit Instruction Sup Cont 103,000 52140 Overload Credit Instruction Sup Cont 25,750	1220 Total		Current Operating Total			
52110 PT Credit Instruction Sup Cont 103,000 52140 Overload Credit Instruction Sup Cont 25,750		Computer Support Specialist	Salaries & Benefits	52020	FT Reg. Faculty	
52140 Overload Credit Instrction Sup Cont 25,750	1231	comparer support specialist	Salaries & Deficitio			
					Overload Credit Instrction Sup Cont	
				52190	Other Supplemental Compensation	

		GENERAL FUND	0201		
					Adopted
Org Code	Organization Description	Account Type	Account	Account Description	Budget
		•	52980	Fringe Benefits Chargeback	73,828
		Salaries & Benefits Total			364,902
		Current Operating	53150	Non-Capital Supplies and Materials	2,500
		Current Operating Total			2,500
1231 Total	De la Calletta	Colorino O. Dono Cito	52020	ET Description	367,402
1237	Desktop Publishing	Salaries & Benefits	52020	FT Reg. Faculty	86,482
			52110 52140	PT Credit Instruction Sup Cont	65,188
			52140	Overload Credit Instrction Sup Cont Fringe Benefits Chargeback	18,540 40,864
		Salaries & Benefits Total	32360	Tillige beliefits Chargeback	<b>211,073</b>
		Current Operating	53110	Overnight Travel	500
		current operating	53150	Non-Capital Supplies and Materials	600
		<b>Current Operating Total</b>			1,100
1237 Total		, , , , , , , , , , , , , , , , , , ,			212,173
1238	Neurodiagnostic Technology	Salaries & Benefits	52020	FT Reg. Faculty	73,220
			52160	PT Temp. Hourly	7,210
			52190	Other Supplemental Compensation	315
			52980	Fringe Benefits Chargeback	29,446
		Salaries & Benefits Total	F2060	Control of Control	110,191
		Current Operating	53060	Contracted Services	22,500
			53110 53130	Overnight Travel	500 500
			53150	Same Day Travel Non-Capital Supplies and Materials	5,000
			53230	Memberships	500
			53230	Accreditation Expenses	1,800
		<b>Current Operating Total</b>	33231	recreated on Expenses	30,800
		Capital Items	54050	Furniture and Equipment	40,800
		Capital Items Total		The second second	40,800
1238 Total					181,791
1241	Respiratory Care	Salaries & Benefits	52020	FT Reg. Faculty	144,125
			52110	PT Credit Instruction Sup Cont	21,321
			52160	PT Temp. Hourly	5,150
			52190	Other Supplemental Compensation	625
		Salaries & Benefits Total	52980	Fringe Benefits Chargeback	58,959
		Current Operating	53060	Contracted Services	<b>230,180</b> 38,600
		Current Operating	53110	Overnight Travel	1,000
			53130	Same Day Travel	700
			53150	Non-Capital Supplies and Materials	8,000
			53230	Memberships	55
			53231	Accreditation Expenses	2,100
			53610	Rentals and Leases	500
		Current Operating Total			50,955
		Capital Items	54050	Furniture and Equipment	27,300
4044 =		Capital Items Total			27,300
1241 Total	Due ation   November	Calarias Q Danafita	F2020	ET Dan Frankti	308,435
1243	Practical Nursing	Salaries & Benefits	52020 52030	FT Reg. Faculty FT Reg. Hourly	380,399
			52030 52110	PT Credit Instruction Sup Cont	38,669 128,750
			52110	Other Supplemental Compensation	15,000
			52980	Fringe Benefits Chargeback	179,245
		Salaries & Benefits Total		0	742,063
		Current Operating	53060	Contracted Services	32,395
			53110	Overnight Travel	2,500
			53130	Same Day Travel	1,250
			53150	Non-Capital Supplies and Materials	30,000
			53230	Memberships	125
		Cumment Onesette = Tetal	53231	Accreditation Expenses	200
1243 Total		Current Operating Total			66,470 808,533
1243 Total	Cosmetology	Salaries & Benefits	52010	FT Reg. Salaried	67,602
1477	203.110101064	Salaries & Deficitio	52020	FT Reg. Faculty	214,939
			52030	FT Reg. Hourly	70,804
			52110	PT Credit Instruction Sup Cont	108,768
			52140	Overload Credit Instrction Sup Cont	2,704
			52150	PT Reg. Hourly	60,286
			52160	PT Temp. Hourly	8,912
			52190	Other Supplemental Compensation	4,786
			52980	Fringe Benefits Chargeback	158,824
		Salaries & Benefits Total	F3000	Combinated Comitions	697,624
		Current Operating	53060	Contracted Services	1,200

		GENERAL FUND	0201		
					Adopted
Org Code	Organization Description	Account Type	Account	Account Description	Budget
		•	53110	Overnight Travel	3,000
			53130	Same Day Travel	200
			53150	Non-Capital Supplies and Materials	139,065
			53610	Rentals and Leases	2,839
			53640	Special Events	, 770
		<b>Current Operating Total</b>			147,074
1244 Total		, , , , , , , , , , , , , , , , , , ,			844,698
1247	Entrepreneurship	Salaries & Benefits	52020	FT Reg. Faculty	66,418
	, , , , , , , , , , , , , , , , , , ,		52110	PT Credit Instruction Sup Cont	38,192
			52190	Other Supplemental Compensation	3,000
			52980	Fringe Benefits Chargeback	29,504
		Salaries & Benefits Total		and a succession of the second	137,115
1247 Total					137,115
1253	Biotechnology	Salaries & Benefits	52020	FT Reg. Faculty	66,418
			52110	PT Credit Instruction Sup Cont	773
			52140	Overload Credit Instrction Sup Cont	1,185
			52141	Substitute Pay Sup Cont	300
			52190	Other Supplemental Compensation	500
			52980	Fringe Benefits Chargeback	26,380
		Salaries & Benefits Total	32300	Tringe Benefits chargeback	95 <b>,</b> 555
		Current Operating	53110	Overnight Travel	1,000
		Carrent Operating	53150	Non-Capital Supplies and Materials	16,000
			53230	Memberships	3,500
			53640	Special Events	3,000
		<b>Current Operating Total</b>	33040	Special Events	<b>23,500</b>
1253 Total		Current Operating rotal			119,055
1255 Total	Zamierowski Endowed Professorship	Salarios & Ponofits	52060	FT Temp. Faculty Salaried	43,349
1250	Zamierowski Endowed Professorship	Salaries & Benefits	52980		
		Colorias O Donafita Total	52980	Fringe Benefits Chargeback	32,747
435C T-+-I		Salaries & Benefits Total			76,096
1256 Total	Mah Angliastiana	Calarias Q Danafita	F2020	ET Des Franks	76,096
1259	Web Applications	Salaries & Benefits	52020	FT Reg. Faculty	235,815
			52110	PT Credit Instruction Sup Cont	106,830
			52140	Overload Credit Instrction Sup Cont	18,540
			52160	PT Temp. Hourly	8,650
			52190	Other Supplemental Compensation	3,850
			52980	Fringe Benefits Chargeback	104,073
		Salaries & Benefits Total			477,757
		Current Operating	53150	Non-Capital Supplies and Materials	1,800
		<b>Current Operating Total</b>			1,800
1259 Total					479,557
1262	Healthcare Information Systems	Salaries & Benefits	52020	FT Reg. Faculty	140,327
			52110	PT Credit Instruction Sup Cont	68 <i>,</i> 495
			52140	Overload Credit Instrction Sup Cont	20,600
			52190	Other Supplemental Compensation	1,800
			52980	Fringe Benefits Chargeback	62,651
		Salaries & Benefits Total			293,873
		Current Operating	53130	Same Day Travel	400
			53150	Non-Capital Supplies and Materials	1,000
			53230	Memberships	2,500
			53610	Rentals and Leases	23,340
		<b>Current Operating Total</b>			27,240
1262 Total					321,113
1263	Sustainable Agriculture	Salaries & Benefits	52110	PT Credit Instruction Sup Cont	10,300
	-		52980	Fringe Benefits Chargeback	837
		Salaries & Benefits Total			11,137
		Current Operating	53150	Non-Capital Supplies and Materials	1,700
		<b>Current Operating Total</b>			1,700
1263 Total					12,837
1267	Medical Info Revenue Mgmt	Salaries & Benefits	52020	FT Reg. Faculty	69,651
	<b>0</b> -		52110	PT Credit Instruction Sup Cont	40,170
			52140	Overload Credit Instrction Sup Cont	9,591
			52190	Other Supplemental Compensation	1,800
			52980	Fringe Benefits Chargeback	31,621
		Salaries & Benefits Total	32300	go zononto onargendar	152,833
		Current Operating	53150	Non-Capital Supplies and Materials	1,200
		Carrent Operating	53230	Memberships	350
		<b>Current Operating Total</b>	33230	memberships	<b>1,550</b>
1267 Total		Current Operating rotal			154,383
1267 Total	Health Occupations	Salaries & Benefits	52020	FT Reg. Faculty	169,146
1200	ricaitii Occupations	Jaiaries & Delicills	52020	FT Reg. Hourly	47,210
			52030		
			22110	PT Credit Instruction Sup Cont	216,300

		GENERAL FUND	0201		
					Adopted
Org Code	Organization Description	Account Type	Account	Account Description	Budget
			52190	Other Supplemental Compensation	4,000
		Calanias O Danasita Tatal	52980	Fringe Benefits Chargeback	104,605
		Salaries & Benefits Total	E2060	Contracted Services	<b>541,261</b>
		Current Operating	53060 53110	Overnight Travel	155,600 1,000
			53110	Same Day Travel	500
			53150	Non-Capital Supplies and Materials	25,000
		<b>Current Operating Total</b>	55255	The supplies and materials	182,100
1268 Total					723,361
1271	Vocational Improvements	Salaries & Benefits	52050	FT Temp. Salaried	40,765
			52980	Fringe Benefits Chargeback	29,755
		Salaries & Benefits Total			70,520
1271 Total	Vesetianal Conital Outland	Current Operation	F21F0	Non Conital Cumpling and Matavials	70,520
1272	Vocational Capital Outlay	Current Operating  Current Operating Total	53150	Non-Capital Supplies and Materials	335,000 <b>335,000</b>
1272 Total		Current Operating Total			335,000
1273	Technology Equipment Grant	Current Operating	53150	Non-Capital Supplies and Materials	37,500
	reamenegy =quipment eram	Current Operating Total	55255	The supplies and materials	37,500
1273 Total		The second secon			37,500
1274	Horticulture	Salaries & Benefits	52020	FT Reg. Faculty	84,695
			52110	PT Credit Instruction Sup Cont	66,950
			52140	Overload Credit Instrction Sup Cont	8,240
			52160	PT Temp. Hourly	3,090
			52190	Other Supplemental Compensation	3,500
		Calarias & Danafita Tatal	52980	Fringe Benefits Chargeback	40,002
		Salaries & Benefits Total Current Operating	53110	Overnight Travel	<b>206,477</b> 500
		Current Operating	53110	Same Day Travel	250
			53150	Non-Capital Supplies and Materials	57,535
			53230	Memberships	400
			53640	Special Events	5,000
		<b>Current Operating Total</b>		•	63,685
		Capital Items	54050	Furniture and Equipment	32,500
		Capital Items Total			32,500
1274 Total	Control in Management To 1		F2020	ST Dec. See the	302,662
1275	Construction Management Tech	struction Management Tech Salaries & Benefits	52020 52110	FT Reg. Faculty PT Credit Instruction Sup Cont	110,718
			52110	Overload Credit Instriction Sup Cont	10,300 10,300
			52980	Fringe Benefits Chargeback	45,276
		Salaries & Benefits Total	32300	Tringe Benefits enargeback	176,594
		Current Operating	53060	Contracted Services	500
			53150	Non-Capital Supplies and Materials	700
		<b>Current Operating Total</b>			1,200
1275 Total					177,794
1277	Railroad Industrial Technology	Salaries & Benefits	52020	FT Reg. Faculty	90,389
			52030	FT Reg. Hourly	37,981
			52060 52140	FT Temp. Faculty Salaried Overload Credit Instrction Sup Cont	419,871 144,200
			52980	Fringe Benefits Chargeback	218,645
		Salaries & Benefits Total	32300	Timbe pelicing chargeback	911,086
		Current Operating	53060	Contracted Services	500
			53130	Same Day Travel	2,500
			53150	Non-Capital Supplies and Materials	12,000
			53230	Memberships	3,815
		Current Operating Total			18,815
		Capital Items	54050	Furniture and Equipment	78,000
1277 Total		Capital Items Total			78,000
1277 Total	Information Technology	Salaries & Benefits	52020	FT Reg. Faculty	<b>1,007,901</b> 466,731
12,0	simation recimiology	Jaidines & Benefits	52110	PT Credit Instruction Sup Cont	233,398
			52140	Overload Credit Instrction Sup Cont	74,160
			52160	PT Temp. Hourly	11,202
			52190	Other Supplemental Compensation	5,350
			52980	Fringe Benefits Chargeback	210,149
		Salaries & Benefits Total			1,000,990
		Current Operating	53150	Non-Capital Supplies and Materials	12,000
		Command Oncorting Table	53170	Technical Training	3,000
		Current Operating Total	54050	Furniture and Equipment	<b>15,000</b>
		Capital Items  Capital Items Total	54050	Furniture and Equipment	190,000 <b>190,000</b>
1278 Total		Capital Itellia IOtal			1,205,990
					_,,

		GENERAL FUND	0201		
					Adopted
Org Code	Organization Description	Account Type	Account	Account Description	Budget
1279	Electrical Technology	Salaries & Benefits	52020	FT Reg. Faculty	234,807
			52110	PT Credit Instruction Sup Cont	41,200
			52140	Overload Credit Instrction Sup Cont	14,420
			52150 52980	PT Reg. Hourly	17,097
		Salaries & Benefits Total	32980	Fringe Benefits Chargeback	99,182 <b>406,707</b>
		Current Operating	53150	Non-Capital Supplies and Materials	30,000
		Current Operating Total	33130	Non-Capital Supplies and Materials	<b>30,000</b>
1279 Total		Current Operating Total			436,707
1280	Education	Salaries & Benefits	52020	FT Reg. Faculty	151,183
	24404.0		52110	PT Credit Instruction Sup Cont	54,384
			52140	Overload Credit Instrction Sup Cont	6,798
			52190	Other Supplemental Compensation	1,600
			52980	Fringe Benefits Chargeback	64,640
		Salaries & Benefits Total			278,605
		Current Operating	53060	Contracted Services	5,000
			53110	Overnight Travel	1,000
			53130	Same Day Travel	300
			53150	Non-Capital Supplies and Materials	1,200
			53640	Special Events	500
4200 T		Current Operating Total			8,000
<b>1280 Total</b> 1281	Dir Farly Calle Comm Outral 9 CTTA	1 Salarios & Danafita	52010	ET Pag Salariad	<b>286,605</b>
1281	Dir Early Collg, Comm Outrch & STEN	/i Salaries & Benefits	52010	FT Reg. Salaried FT Reg. Hourly	134,604 47,356
			52980	Fringe Benefits Chargeback	73,139
		Salaries & Benefits Total	32960	Tringe benefits Chargeback	<b>255,099</b>
		Current Operating	53060	Contracted Services	3,540
		current operating	53110	Overnight Travel	5,000
			53130	Same Day Travel	1,100
			53150	Non-Capital Supplies and Materials	300
			53640	Special Events	16,425
		<b>Current Operating Total</b>		•	26,365
1281 Total					281,464
1283	Railroad Mechanical Operations	Salaries & Benefits	52020	FT Reg. Faculty	84,991
			52060	FT Temp. Faculty Salaried	82,322
			52110	PT Credit Instruction Sup Cont	41,200
			52140	Overload Credit Instrction Sup Cont	4,120
			52190	Other Supplemental Compensation	4,000
		Salaries & Benefits Total	52980	Fringe Benefits Chargeback	65,347
		Current Operating	53150	Non-Capital Supplies and Materials	<b>281,980</b> 1,000
		current operating	53220	Advertising and Promotions	2,000
		<b>Current Operating Total</b>	33220	Advertising and Fromotions	3,000
1283 Total		carrent operating rotal			284,980
1286	NARS	Salaries & Benefits	52030	FT Reg. Hourly	48,191
			52050	FT Temp. Salaried	56,083
			52980	Fringe Benefits Chargeback	45,355
		Salaries & Benefits Total			149,629
		Current Operating	53060	Contracted Services	1,140,000
			53130	Same Day Travel	1,500
			53150	Non-Capital Supplies and Materials	2,000
			53220	Advertising and Promotions	13,000
		Current Operating Total	53640	Special Events	3,000
1286 Total		Current Operating Total			1,159,500
1286 TOTAL	Game Development	Salaries & Benefits	52020	FT Reg. Faculty	<b>1,309,129</b> 152,975
1207	Same Development	Salaries & Deficills	52110	PT Credit Instruction Sup Cont	76,735
			52140	Overload Credit Instrction Sup Cont	22,660
			52190	Other Supplemental Compensation	1,800
			52980	Fringe Benefits Chargeback	68,469
		Salaries & Benefits Total		5	322,639
		Current Operating	53150	Non-Capital Supplies and Materials	800
		<b>Current Operating Total</b>		· ·	800
1287 Total					323,439
1288	Animation	Salaries & Benefits	52020	FT Reg. Faculty	136,870
			52110	PT Credit Instruction Sup Cont	64,272
			52140	Overload Credit Instrction Sup Cont	23,113
		Calada C Dougle	52980	Fringe Benefits Chargeback	61,004
		Salaries & Benefits Total	F2440	Overwight Travel	285,259
		Current Operating	53110	Overnight Travel	1,000
			53150	Non-Capital Supplies and Materials	900

		GENERAL FUND	0201		
					Adopted
Org Code	Organization Description	Account Type	Account	Account Description	Budget
		<b>Current Operating Total</b>	53640	Special Events	400 <b>2,300</b>
1288 Total		current operating rotal			287,559
1289	Industrial Maintenance	Salaries & Benefits	52020	FT Reg. Faculty	73,220
			52110	PT Credit Instruction Sup Cont	8,755
			52140	Overload Credit Instrction Sup Cont	16,480
			52160	PT Temp. Hourly	6,912
		Salaries & Benefits Total	52980	Fringe Benefits Chargeback	31,448
		Current Operating	53150	Non-Capital Supplies and Materials	<b>136,814</b> 15,000
		Current Operating Total	33130	Non capital supplies and Materials	15,000
1289 Total					151,814
1291	Interpreting for Professions	Salaries & Benefits	52110	PT Credit Instruction Sup Cont	36,830
			52980	Fringe Benefits Chargeback	2,994
4204 7		Salaries & Benefits Total			39,824
<b>1291 Total</b> 1404	Transportation Continuing Ed	Commant Operation	F2110	Overeight Trevel	39,824
1404	Transportation-Continuing Ed	Current Operating	53110 53130	Overnight Travel Same Day Travel	1,200 700
			53150	Non-Capital Supplies and Materials	500
		<b>Current Operating Total</b>	33130	Tron capital supplies and materials	2,400
1404 Total		, , , , , , , , , , , , , , , , , , ,			2,400
1410	CC Programming - Box Office	Salaries & Benefits	52010	FT Reg. Salaried	63,038
			52150	PT Reg. Hourly	65,530
			52160	PT Temp. Hourly	10,609
		Salaries & Benefits Total	52980	Fringe Benefits Chargeback	31,926 <b>171,103</b>
1410 Total		Salaries & Belletits Total			171,103
1416	Continuing Education	Salaries & Benefits	52010	FT Reg. Salaried	199,498
			52410	Communication Stipend	1,080
			52980	Fringe Benefits Chargeback	72,088
		Salaries & Benefits Total			272,666
		Current Operating	53110	Overnight Travel	3,400
			53130 53170	Same Day Travel Technical Training	1,000 200
			53640	Special Events	2,200
		<b>Current Operating Total</b>	33040	Special Events	6,800
1416 Total					279,466
1421	Adult Education & Literacy	Salaries & Benefits	52010	FT Reg. Salaried	93,187
			52130	PT Noncredit Instruction Sup Cont	115,000
			52150	PT Reg. Hourly	27,060
			52160	PT Temp. Hourly	19,096
			52410 52980	Communication Stipend Fringe Benefits Chargeback	1,440 211,435
			52011	PT Reg. Salaried	65,885
		Salaries & Benefits Total	32322		533,104
		Current Operating	53130	Same Day Travel	2,000
			53150	Non-Capital Supplies and Materials	800
			53610	Rentals and Leases	20,000
		Current Operating Total	53640	Special Events	11,025
1421 Total		Current Operating Total			33,825 566,929
1441	CC Sales and Marketing	Salaries & Benefits	52010	FT Reg. Salaried	126,967
		- 3	52150	PT Reg. Hourly	22,644
			52160	PT Temp. Hourly	10,300
			52410	Communication Stipend	1,440
		0.1. 4 0 5	52980	Fringe Benefits Chargeback	49,892
1441 T-+-!		Salaries & Benefits Total			211,243
<b>1441 Total</b> 1442	CC Operations	Salaries & Benefits	52010	FT Reg. Salaried	<b>211,243</b> 76,441
1447	CC Operations	Jaianes & Delicits	52010	FT Reg. Hourly	154,846
			52150	PT Reg. Hourly	251,023
			52160	PT Temp. Hourly	128,750
			52180	Overtime	51,500
			52410	Communication Stipend	2,880
		Calculas O Danie Co. Territ	52980	Fringe Benefits Chargeback	152,504
1442 Total		Salaries & Benefits Total			817,944 817 944
1442 Total	CC Art Education	Salaries & Benefits	52010	FT Reg. Salaried	<b>817,944</b> 85,070
1773	CO AIT Education	Julaites & Delielles	52410	Communication Stipend	720
			<b></b>		, = 0

		GENERAL FUND	0201		
					Adopted
Org Code	Organization Description	Account Type	Account	Account Description	Budget
		Calanias O Danielias Tatal	52980	Fringe Benefits Chargeback	30,833
1443 Total		Salaries & Benefits Total			116,623 116,623
1450	Accelerating Opportunity - Kansas	Salaries & Benefits	52130	PT Noncredit Instruction Sup Cont	41,166
50	received and a proceeding received		52980	Fringe Benefits Chargeback	7,051
			52011	PT Reg. Salaried	28,872
		Salaries & Benefits Total			77,089
		Current Operating	53110	Overnight Travel	5,500
			53130	Same Day Travel	480
		<b>Current Operating Total</b>	53150	Non-Capital Supplies and Materials	500 <b>6,480</b>
1450 Total		current operating rotal			83,569
1458	Adult Education	Salaries & Benefits	52980	Fringe Benefits Chargeback	552
		Salaries & Benefits Total			552
1458 Total					552
1482	Dollar General Grant	Salaries & Benefits	52980	Fringe Benefits Chargeback	528
4402 T-+-I		Salaries & Benefits Total			528
<b>1482 Total</b> 1488	Sports Clinics	Salaries & Benefits	52150	PT Reg. Hourly	<b>528</b> 17,228
1400	Sports chines	Salaries & Dellerits	52980	Fringe Benefits Chargeback	2,210
		Salaries & Benefits Total	32300	ringe benefits chargesack	19,438
1488 Total					19,438
1492	JCAE Bridges	Salaries & Benefits	52130	PT Noncredit Instruction Sup Cont	22,322
			52980	Fringe Benefits Chargeback	1,815
		Salaries & Benefits Total	F24F0	New Conital Cumpling and Materials	24,136
		Current Operating  Current Operating Total	53150	Non-Capital Supplies and Materials	4,134 <b>4,134</b>
1492 Total		Current Operating Total			28,270
1501	Academic Achievement Center	Salaries & Benefits	52020	FT Reg. Faculty	79,288
	Academie Acmevement Center		52030	FT Reg. Hourly	41,927
			52110	PT Credit Instruction Sup Cont	5,150
			52150	PT Reg. Hourly	90,452
			52160	PT Temp. Hourly	338,870
			52170 52190	Temporary Office Aides Other Supplemental Compensation	2,060 7,000
			52980	Fringe Benefits Chargeback	93,458
		Salaries & Benefits Total	32300	ringe benefits chargesack	658,204
		Current Operating	53110	Overnight Travel	2,500
			53130	Same Day Travel	1,000
			53150	Non-Capital Supplies and Materials	3,500
		Current Operating Total	53640	Special Events	1,000 <b>8,000</b>
1501 Total		Current Operating Total			666,204
1502 Total	Math Resource Center	Salaries & Benefits	52020	FT Reg. Faculty	79,931
			52030	FT Reg. Hourly	45,790
			52150	PT Reg. Hourly	145,964
			52160	PT Temp. Hourly	183,536
		Calarias O Barrafita Tatal	52980	Fringe Benefits Chargeback	86,895
		Salaries & Benefits Total	53110	Overnight Travel	<b>542,115</b>
		Current Operating	53110	Overnight Travel Same Day Travel	1,500 500
			53150	Non-Capital Supplies and Materials	3,300
		<b>Current Operating Total</b>		,	5,300
1502 Total					547,415
1503	College Now	Salaries & Benefits	52190	Other Supplemental Compensation	2,450
		Salaries & Benefits Total	52980	Fringe Benefits Chargeback	199
		Current Operating	53060	Contracted Services	<b>2,649</b> 1,158,023
		Current Operating	53065	SB 155 Shared Funding Payments	450,000
			53110	Overnight Travel	6,000
			53130	Same Day Travel	1,854
			53150	Non-Capital Supplies and Materials	450,000
			53230	Memberships	810
			53231	Accreditation Expenses	600
		<b>Current Operating Total</b>	53640	Special Events	15,050 <b>2,082,337</b>
1503 Total		Current Operating rotal			2,082,337
1504	Writing Center	Salaries & Benefits	52020	FT Reg. Faculty	87,357
	Ĭ		52030	FT Reg. Hourly	41,781
			52150	PT Reg. Hourly	20,086
			52160	PT Temp. Hourly	288,400

		GENERAL FUND	0201		Adopted
Org Code	Organization Description	Account Type	Account 52980	Account Description	Adopted Budget
		Salaries & Benefits Total Current Operating Current Operating Total	53110 53130 53150 53230 53640	Fringe Benefits Chargeback  Overnight Travel Same Day Travel Non-Capital Supplies and Materials Memberships Special Events	79,896 <b>517,520</b> 1,500 500 1,800 500 4,000 <b>8,300</b>
1504 Total		current operating rotar			525,820
1505	ASL English Interpreter Prep	Salaries & Benefits	52020 52110 52140 52160 52980	FT Reg. Faculty PT Credit Instruction Sup Cont Overload Credit Instrction Sup Cont PT Temp. Hourly Fringe Benefits Chargeback	294,529 36,050 36,050 16,480 123,187
		Salaries & Benefits Total Current Operating	53060 53110 53640	Contracted Services Overnight Travel Special Events	<b>506,296</b> 1,000 2,200 5,000
1505 Total		Current Operating Total			8,200 514,496
1506	College Success	Salaries & Benefits  Salaries & Benefits Total	52020 52110 52140 52190 52980	FT Reg. Faculty PT Credit Instruction Sup Cont Overload Credit Instrction Sup Cont Other Supplemental Compensation Fringe Benefits Chargeback	147,670 233,800 19,096 60,000 82,425 <b>542,991</b>
		Current Operating  Current Operating Total	53110 53130 53150 53640	Overnight Travel Same Day Travel Non-Capital Supplies and Materials Special Events	3,000 1,000 4,500 500 <b>9,000</b>
1506 Total			50450		551,991
1516	Anatomy Open Lab	Salaries & Benefits  Salaries & Benefits Total	52150 52980	PT Reg. Hourly Fringe Benefits Chargeback	12,194 1,564 <b>13,758</b>
4546 7		Current Operating Current Operating Total	53150	Non-Capital Supplies and Materials	28,200 <b>28,200</b>
<b>1516 Total</b> 1517	Science Resource Center	Salaries & Benefits	52020 52150 52160 52980	FT Reg. Faculty PT Reg. Hourly PT Temp. Hourly Fringe Benefits Chargeback	41,958 85,070 149,116 82,750 57,046
		Salaries & Benefits Total Current Operating Current Operating Total	53110 53130 53150	Overnight Travel Same Day Travel Non-Capital Supplies and Materials	<b>373,981</b> 1,500 500 2,000 <b>4,000</b>
1517 Total		Colorino O Describi	52460	DT Town III	377,981
1519	Language Resource Center	Salaries & Benefits	52160 52190 52980	PT Temp. Hourly Other Supplemental Compensation Fringe Benefits Chargeback	54,590 4,000 4,763
		Salaries & Benefits Total Current Operating	53110 53130 53150 53640	Overnight Travel Same Day Travel Non-Capital Supplies and Materials Special Events	<b>63,353</b> 500 500 1,500 500
4-4		<b>Current Operating Total</b>		•	3,000
<b>1519 Total</b> 3103	KSBDC	Salaries & Benefits	52010 52050 52410 52980	FT Reg. Salaried FT Temp. Salaried Communication Stipend Fringe Benefits Chargeback	66,353 4,461 140,147 839 135,739
		Salaries & Benefits Total Current Operating	53060 53110	Contracted Services Overnight Travel	<b>281,186</b> 37,378 13,225
3103 Total		Current Operating Total		-	50,603 331,789
3109 <b>3109 Total</b>	KSBDC Workshop/Prog Dev Fund	Salaries & Benefits Salaries & Benefits Total	52980	Fringe Benefits Chargeback	4,140 <b>4,140</b> <b>4,140</b>
5_55 . Otal					.,==0

		GENERAL FUND	0201		
					Adopted
Org Code	Organization Description	Account Type	Account	Account Description	Budget
3113	Misc Instructional Workshop Accoun		52980	Fringe Benefits Chargeback	203
3113 Total		Salaries & Benefits Total			203 203
3126	PTAC-Procurement Tech Assist Center	o Salaries & Benefits	52980	Fringe Benefits Chargeback	25,332
3120	Trac-riocurement rech Assist Cente	Salaries & Benefits Total	32360	Tringe benefits chargeback	25,332 25,332
3126 Total		Salaries & Berleites Fotal			25,332
3321	Professional Recital Series	Salaries & Benefits	52190	Other Supplemental Compensation	4,000
			52980	Fringe Benefits Chargeback	325
		Salaries & Benefits Total			4,325
		Current Operating	53060	Contracted Services	12,000
2224 Tatal		Current Operating Total			12,000
<b>3321 Total</b> 3342	Kansas Studies Institute	Salaries & Benefits	52110	PT Credit Instruction Sup Cont	<b>16,325</b> 14,853
3342	Railsas Studies ilistitute	Salaries & Berleitts	52110	Other Supplemental Compensation	17,420
			52980	Fringe Benefits Chargeback	2,624
		Salaries & Benefits Total		· · · · · · · · · · · · · · · · · · ·	34,896
		Current Operating	53060	Contracted Services	19,000
			53110	Overnight Travel	4,000
			53130	Same Day Travel	2,500
			53150	Non-Capital Supplies and Materials	1,000
		Commant Operation Tatal	53640	Special Events	4,000
3342 Total		Current Operating Total			30,500 65,396
3345 Total	Center for American Indian Studies	Salaries & Benefits	52980	Fringe Benefits Chargeback	18,768
3343	center for American maian studies	Salaries & Benefits Total	32300	Tringe benefits chargeback	18,768
3345 Total		Salaries & Berleites Fotal			18,768
3348	American Indian Studies	Current Operating	53060	Contracted Services	2,250
			53640	Special Events	19,000
		Current Operating Total			21,250
3348 Total		Colorino O Dono Cito	52040	ET Design Cale de la	21,250
3350	Collaboration Center	Salaries & Benefits	52010	FT Reg. Salaried	85,904
			52150 52160	PT Reg. Hourly PT Temp. Hourly	88,527 28,840
			52190	Other Supplemental Compensation	4,000
			52980	Fringe Benefits Chargeback	44,902
		Salaries & Benefits Total	32333		252,173
		Current Operating	53060	Contracted Services	10,000
			53110	Overnight Travel	3,000
			53130	Same Day Travel	1,000
			53150	Non-Capital Supplies and Materials	15,600
		Comment Operating Total	53640	Special Events	6,000
3350 Total		Current Operating Total			35,600 287,773
4102	Library	Salaries & Benefits	52010	FT Reg. Salaried	183,773
.102	Liorary	Salaries & Berleitts	52020	FT Reg. Faculty	511,755
			52110	PT Credit Instruction Sup Cont	2,758
			52150	PT Reg. Hourly	287,067
			52160	PT Temp. Hourly	44,558
			52190	Other Supplemental Compensation	1,000
			52980	Fringe Benefits Chargeback	312,141
		Calarias & Banafits Tatal	52011	PT Reg. Salaried	122,009
		Salaries & Benefits Total Current Operating	53060	Contracted Services	<b>1,465,061</b> 58,000
		Current Operating	53110	Overnight Travel	13,110
			53130	Same Day Travel	2,000
			53150	Non-Capital Supplies and Materials	12,000
			53230	Memberships	1,700
			53420	Subscriptions	430,607
			53640	Special Events	2,000
		Current Operating Total	F 40 40	Library, Dools	<b>519,417</b>
		Capital Items	54040 54050	Library Books Furniture and Equipment	177,750 60,891
		Capital Items Total	54050	i armiture and Equipment	<b>238,641</b>
4102 Total		Capital Itellia IUtal			2,223,119
4202	Nerman Museum	Salaries & Benefits	52010	FT Reg. Salaried	252,063
			52030	FT Reg. Hourly	108,221
			52150	PT Reg. Hourly	155,060
			52160	PT Temp. Hourly	54,829
			52410	Communication Stipend	720
		Salaries & Benefits Total			

		GENERAL FOND	0201		
					Adopted
Org Code	Organization Description	Account Type	Account	Account Description	Budget
		Current Operating	53060	Contracted Services	141,950
			53110	Overnight Travel	11,605
			53130	Same Day Travel	615
			53150	Non-Capital Supplies and Materials	19,394
			53220	Advertising and Promotions	50,000
			53230	Memberships	890
			53630	Freight	96,000
			53640	Special Events	8,500
		Current Operating Total			328,954
4202 Total	Continue Continue Description	Calada O Dana Ch	52040	ET Des Calada I	1,071,638
4301	Creative & Content Department	Salaries & Benefits	52010	FT Reg. Salaried	248,052
			52030	FT Reg. Hourly	319,814
			52410	Communication Stipend	720
			52980	Fringe Benefits Chargeback	260,008
		Calarias & Banafita Tatal	52011	PT Reg. Salaried	26,256
		Salaries & Benefits Total	E2060	Contracted Convines	854,850
		Current Operating	53060 53110	Contracted Services	41,500
			53110	Overnight Travel	1,500 400
				Same Day Travel	
			53150 53161	Non-Capital Supplies and Materials Computer Software & Licenses	5,100 1,000
			53210	Printing, Binding & Publications	4,500
			53210		•
		<b>Current Operating Total</b>	55250	Memberships	450 <b>54,450</b>
4301 Total		Current Operating Total			909,300
4301 Total	Document Services	Salaries & Benefits	52010	FT Reg. Salaried	189,333
4302	Document Services	Sularies & Belleties	52030	FT Reg. Hourly	241,665
			52150	PT Reg. Hourly	125,219
			52180	Overtime	2,575
			52410	Communication Stipend	1,800
			52980	Fringe Benefits Chargeback	211,184
		Salaries & Benefits Total		and a second consideration	771,777
	Current Operatin	Current Operating	53060	Contracted Services	20,000
			53110	Overnight Travel	2,750
			53130	Same Day Travel	500
			53150	Non-Capital Supplies and Materials	220,000
			53161	Computer Software & Licenses	18,000
			53210	Printing, Binding & Publications	150,000
			53230	Memberships	325
			53610	Rentals and Leases	125,000
			53620	Repairs and Maintenance	10,000
		<b>Current Operating Total</b>		•	546,575
		Capital Items	54050	Furniture and Equipment	133,000
		Capital Items Total			133,000
4302 Total				<u>.</u>	1,451,352
4303	Administrative Photography	Salaries & Benefits	52030	FT Reg. Hourly	52,889
			52180	Overtime	2,266
			52410	Communication Stipend	360
		- · ·	52980	Fringe Benefits Chargeback	27,844
		Salaries & Benefits Total	F04:5	0	83,359
		Current Operating	53110	Overnight Travel	2,500
			53130	Same Day Travel	500
			53150	Non-Capital Supplies and Materials	2,400
4202 T-+-!		Current Operating Total			5,400
4303 Total	Digital Donartment	Salaries & Benefits	52010	ET Pog. Salariod	<b>88,759</b>
4305	Digital Department	Saidiles & Deliells	52010	FT Reg. Salaried FT Reg. Hourly	271,285 104 504
			52030 52410	0 ,	104,504
			52410 52980	Communication Stipend Fringe Benefits Chargeback	720 152,404
		Salaries & Benefits Total	32300	THINGE DEHELITS CHAIRENACK	528,913
		Current Operating	53110	Overnight Travel	3,000
		current Operating	53110	Same Day Travel	500
			53150	Non-Capital Supplies and Materials	250
			53640	Special Events	100
		<b>Current Operating Total</b>	22040	Special Events	3,850
4305 Total		Sarrent Operating rotal			532,763
4311	Audio Visual Services	Salaries & Benefits	52010	FT Reg. Salaried	88,418
	3 1 33	22.2.2.2.3.2.3.10	52030	FT Reg. Hourly	184,654
			52150	PT Reg. Hourly	101,742
			52180	Overtime	7,210
			52410	Communication Stipend	1,800
			- <del>-</del>	I <del>-</del>	,

		GENERAL FUND	0201		
					Adopted
Org Code	Organization Description	Account Type	Account	Account Description	Budget
			52980	Fringe Benefits Chargeback	142,210
		Salaries & Benefits Total	F2060	Control of Control	526,034
		Current Operating	53060 53130	Contracted Services Same Day Travel	2,000 100
			53150	Non-Capital Supplies and Materials	458,000
			53161	Computer Software & Licenses	17,905
			53230	Memberships	600
			53620	Repairs and Maintenance	6,000
		<b>Current Operating Total</b>			484,605
4311 Total	hal 6		50040	57.0	1,010,639
4312	Video Services	Salaries & Benefits	52010	FT Reg. Salaried	543,340
			52150 52980	PT Reg. Hourly Fringe Benefits Chargeback	346,701 239,758
		Salaries & Benefits Total	32980	Tringe benefits chargeback	<b>1,129,799</b>
		Current Operating	53060	Contracted Services	18,000
			53110	Overnight Travel	23,713
			53130	Same Day Travel	1,000
			53150	Non-Capital Supplies and Materials	75,650
		Current Operating Total			118,363
		Capital Items	54050	Furniture and Equipment	99,500
4312 Total		Capital Items Total			99,500
4314	Educational Tech/Distance Learning	Salaries & Benefits	52010	FT Reg. Salaried	<b>1,347,662</b> 453,185
4314	Educational Teen, Distance Learning	Salaries & Bellettis	52980	Fringe Benefits Chargeback	162,875
		Salaries & Benefits Total			616,060
		Current Operating	53110	Overnight Travel	9,000
			53130	Same Day Travel	3,000
			53150	Non-Capital Supplies and Materials	20,000
			53230	Memberships	8,500
		<b>Current Operating Total</b>	53640	Special Events	1,000 <b>41,500</b>
4314 Total		Current Operating Total			657,560
4321	College Communication / Planning	Salaries & Benefits	52010	FT Reg. Salaried	375,872
.022	conege communication, richining		52030	FT Reg. Hourly	54,601
			52410	Communication Stipend	3,600
			52980	Fringe Benefits Chargeback	164,933
		Salaries & Benefits Total	50000	0	599,006
		Current Operating	53060	Contracted Services	67,000
			53110 53130	Overnight Travel Same Day Travel	5,700 700
			53150	Non-Capital Supplies and Materials	5,000
			53210	Printing, Binding & Publications	24,500
			53220	Advertising and Promotions	715,000
			53230	Memberships	500
			53640	Special Events	17,500
4224 Tabal		Current Operating Total			835,900
<b>4321 Total</b> 4322	EOth Anniversary Events	Current Operating	53060	Contracted Services	<b>1,434,906</b> 10,000
4322	50th Anniversary Events	Current Operating	53150	Non-Capital Supplies and Materials	2,500
			53640	Special Events	95,000
		<b>Current Operating Total</b>			107,500
4322 Total					107,500
4401	Academic Technology Services	Salaries & Benefits	52010	FT Reg. Salaried	1,711,174
			52030	FT Reg. Hourly	65,083
			52150	PT Reg. Hourly	483,971
			52410 52980	Communication Stipend Fringe Benefits Chargeback	15,540 716,706
		Salaries & Benefits Total	32300	Tringe benefits chargeback	2,992,475
		Current Operating	53060	Contracted Services	30,000
		- II · · · O	53130	Same Day Travel	1,500
			53150	Non-Capital Supplies and Materials	31,500
			53161	Computer Software & Licenses	55,500
4404 7		Current Operating Total			118,500
4401 Total	Inst Information Tochnology Disc.	Current Charatina	E21F0	Non Capital Supplies and Material	<b>3,110,975</b>
4408	Inst Information Technology Plans	Current Operating	53150 53161	Non-Capital Supplies and Materials Computer Software & Licenses	595,000 220,000
		<b>Current Operating Total</b>	22101	computer software & literises	<b>815,000</b>
4408 Total		Sarront Sperating rotal			815,000
4601	VP Academic Affairs / CAO	Salaries & Benefits	52010	FT Reg. Salaried	169,962
			52030	FT Reg. Hourly	93,459
			52180	Overtime	3,267

		GENERAL FUND	0201		
Over Cont	Ouganization Recognization	Account Towns	A	Account Description	Adopted
Org Code	Organization Description	Account Type	Account	Account Description	Budget
			52190 52410	Other Supplemental Compensation	33,800
			52410	Communication Stipend Sabbatical Replacement Pool	1,080
			52980	Fringe Benefits Chargeback	127,926 148,858
		Salaries & Benefits Total	32360	Tringe benefits chargeback	<b>578,352</b>
		Current Operating	53060	Contracted Services	25,850
		current operating	53110	Overnight Travel	78,000
			53130	Same Day Travel	4,000
			53150	Non-Capital Supplies and Materials	45,000
			53230	Memberships	9,100
			53640	Special Events	4,000
		<b>Current Operating Total</b>		•	165,950
4601 Total		·			744,302
4603	Curriculum & Academic Scheduling	Salaries & Benefits	52010	FT Reg. Salaried	119,425
			52980	Fringe Benefits Chargeback	42,921
		Salaries & Benefits Total			162,346
		Current Operating	53110	Overnight Travel	3,000
			53130	Same Day Travel	1,000
			53150	Non-Capital Supplies and Materials	2,000
		Current Operating Total			6,000
4603 Total			E2040	ET Des Cale de la	168,346
4604	Dean of Business	Salaries & Benefits	52010	FT Reg. Salaried	124,274
			52030	FT Reg. Hourly	40,716
			52141	Substitute Pay Sup Cont	18,540
			52150 52180	PT Reg. Hourly Overtime	20,282 103
			52190	Other Supplemental Compensation	35,000
			52190	Fringe Benefits Chargeback	72,909
		Salaries & Benefits Total	32360	Tringe benefits chargeback	311,824
		Current Operating	53110	Overnight Travel	16,000
		current operating	53130	Same Day Travel	1,000
			53150	Non-Capital Supplies and Materials	15,000
			53161	Computer Software & Licenses	1,400
			53230	Memberships	750
			53231	Accreditation Expenses	2,500
			53640	Special Events	1,100
		<b>Current Operating Total</b>			37,750
4604 Total					349,574
4605	Dean, Arts, Humanities&Soc Sciences	Salaries & Benefits	52010	FT Reg. Salaried	129,162
			52030	FT Reg. Hourly	83,666
			52141	Substitute Pay Sup Cont	20,200
			52150	PT Reg. Hourly	26,137
			52190 52980	Other Supplemental Compensation	10,000
		Salaries & Benefits Total	52960	Fringe Benefits Chargeback	95,978 <b>365,143</b>
		Current Operating	53060	Contracted Services	4,300
		Current Operating	53110	Overnight Travel	2,000
			53150	Non-Capital Supplies and Materials	23,000
			53640	Special Events	3,000
		<b>Current Operating Total</b>			32,300
4605 Total		our of parameters			397,443
4606	Dean Health Care, Pub Safe&Wellnes	Salaries & Benefits	52010	FT Reg. Salaried	124,496
	,		52030	FT Reg. Hourly	45,518
			52141	Substitute Pay Sup Cont	20,000
			52980	Fringe Benefits Chargeback	70,171
		Salaries & Benefits Total			260,186
		Current Operating	53110	Overnight Travel	4,000
			53130	Same Day Travel	500
			53150	Non-Capital Supplies and Materials	1,000
			53640	Special Events	600
ACOC T		<b>Current Operating Total</b>			6,100
4606 Total	Dana Camananiasti	Calarias & Day (i)	F2020	ET De a Facultur	266,286
4610	Dean, Communications	Salaries & Benefits	52020	FT Reg. Faculty	128,696
			52030	FT Reg. Hourly	50,091
			52141	Substitute Pay Sup Cont	8,000
			52190	Other Supplemental Compensation	5,000
		Salaries & Benefits Total	52980	Fringe Benefits Chargeback	74,430 <b>266,217</b>
		Current Operating	53110	Overnight Travel	2,000
		Carrent Operating	53150	Non-Capital Supplies and Materials	10,000
			22130	reon Capital Jupplies alla Materials	10,000

		GENERAL FUND	0201		
					Adopted
Org Code	Organization Description	Account Type	Account 53640	Account Description	Budget
		<b>Current Operating Total</b>	33040	Special Events	300 <b>12,300</b>
4610 Total		current operating rotal			278,517
4611	Staff Development	Salaries & Benefits	52010	FT Reg. Salaried	303,338
			52030	FT Reg. Hourly	42,136
			52190 52310	Other Supplemental Compensation Spotlight Awards Salaried	41,000 10,000
			52330	EXCEL Awards - Hourly	10,500
			52410	Communication Stipend	1,440
			52980	Fringe Benefits Chargeback	134,903
		Salaries & Benefits Total Current Operating	53060	Contracted Services	<b>543,317</b> 137,000
		current Operating	53110	Overnight Travel	9,000
			53120	Staff Development Training & Travel	262,500
			53130	Same Day Travel	2,000
			53150 53230	Non-Capital Supplies and Materials Memberships	25,000 71,000
			53641	Retirement Recognitions	10,000
		<b>Current Operating Total</b>		near ement nessBritain	516,500
4611 Total					1,059,817
4613	Dean, Continuing Education	Salaries & Benefits	52010	FT Reg. Salaried	197,255
			52030 52150	FT Reg. Hourly PT Reg. Hourly	383,070 44,229
			52160	PT Temp. Hourly	12,617
			52410	Communication Stipend	1,080
		Calcuias & Banafita Tatal	52980	Fringe Benefits Chargeback	278,289
		Salaries & Benefits Total Current Operating	53110	Overnight Travel	<b>916,540</b> 6,900
		current operating	53130	Same Day Travel	500
			53161	Computer Software & Licenses	4,800
			53230 53640	Memberships	1,300
		<b>Current Operating Total</b>	53040	Special Events	1,000 <b>14,500</b>
4613 Total		carrent operating retai			931,040
4614	Director RR Operations	Salaries & Benefits	52010	FT Reg. Salaried	109,423
			52410 52980	Communication Stipend Fringe Benefits Chargeback	360 39,456
		Salaries & Benefits Total	32360	Tringe benefits chargeback	149,239
		Current Operating	53110	Overnight Travel	8,000
			53130	Same Day Travel	500
			53150 53230	Non-Capital Supplies and Materials Memberships	6,800 325
			53640	Special Events	1,500
		<b>Current Operating Total</b>		·	17,125
<b>4614 Total</b> 4615	Artistic Director Performing Arts	Salaries & Benefits	52010	FT Reg. Salaried	<b>166,364</b> 99,642
4015	Artistic Director, Performing Arts	Salaries & Bellents	52010	FT Reg. Hourly	38,670
			52410	Communication Stipend	1,440
			52980	Fringe Benefits Chargeback	56,667
4615 Total		Salaries & Benefits Total			196,419 196,419
4616	Professor/Dean, English	Salaries & Benefits	52030	FT Reg. Hourly	47,001
	, , ,		52141	Substitute Pay Sup Cont	3,100
			52190	Other Supplemental Compensation	5,500
		Salaries & Benefits Total	52980	Fringe Benefits Chargeback	25,276 <b>80,877</b>
		Current Operating	53150	Non-Capital Supplies and Materials	19,000
		<b>Current Operating Total</b>		· · · · · · · · · · · · · · · · · · ·	19,000
<b>4616 Total</b>	Doan Industrial Tachnalage	Salaries & Benefits	52010	ET Pag Salaried	<b>99,877</b>
4619	Dean, Industrial Technology	Salaries & Deriells	52010 52030	FT Reg. Salaried FT Reg. Hourly	124,496 41,697
			52141	Substitute Pay Sup Cont	15,000
			52190	Other Supplemental Compensation	30,000
		Calarias & Danafita Tatal	52980	Fringe Benefits Chargeback	70,206
		Salaries & Benefits Total Current Operating	53110	Overnight Travel	<b>281,399</b> 13,500
		o p o i d i i i b	53130	Same Day Travel	2,000
			53150	Non-Capital Supplies and Materials	8,000
		Current Operating Tatal	53640	Special Events	4,000
4619 Total		Current Operating Total			27,500 308,899
					,

		GENERAL FUND	0201		
0,500	Owner in the Desire is the	A	A	A	Adopted
Org Code	Organization Description	Account Type	Account	Account Description	Budget
4625	Asst. Dean Comp Sci/Info Tech	Salaries & Benefits	52010	FT Reg. Salaried	92,833
			52030	FT Reg. Hourly	41,781
			52141	Substitute Pay Sup Cont	8,000
			52160	PT Temp. Hourly	10,300
			52190	Other Supplemental Compensation	16,000
			52980	Fringe Benefits Chargeback	58,000
		Salaries & Benefits Total			226,914
		Current Operating	53110	Overnight Travel	20,000
		· -	53130	Same Day Travel	2,000
			53150	Non-Capital Supplies and Materials	1,400
			53640	Special Events	8,000
		<b>Current Operating Total</b>	333.0	openia zvente	31,400
4625 Total		current operating rotal			258,314
4627	Director Nursing	Salaries & Benefits	52010	FT Reg. Salaried	105,411
4027	Director Nursing	Salaries & Belletits	52010		
				FT Reg. Hourly	38,190
			52150	PT Reg. Hourly	19,888
			52980	Fringe Benefits Chargeback	60,406
		Salaries & Benefits Total			223,894
		Current Operating	53110	Overnight Travel	1,000
			53130	Same Day Travel	500
			53640	Special Events	500
		<b>Current Operating Total</b>		'	2,000
4627 Total		carrent operating rotal			225,894
4628	Director Dental Hygiene	Salaries & Benefits	52010	FT Reg. Salaried	100,879
4020	Director Dentar Hygiene	Jaianes & Dellella	52010	FT Reg. Hourly	48,713
			52980	Fringe Benefits Chargeback	61,728
		Calanias O Danasita Tatal	52980	Fillige Belletits Chargeback	
		Salaries & Benefits Total			211,320
		Current Operating	53110	Overnight Travel	4,000
			53130	Same Day Travel	500
			53640	Special Events	1,500
		<b>Current Operating Total</b>			6,000
4628 Total					217,320
4629	Dir, Emergency Medical Science	Salaries & Benefits	52010	FT Reg. Salaried	104,263
	, 5 ,		52030	FT Reg. Hourly	38,190
			52410	Communication Stipend	720
			52980	Fringe Benefits Chargeback	57,700
		Salaries & Benefits Total	32300	Tringe Benefits chargeback	200,873
			53110	Overnight Travel	2,000
		Current Operating			
			53130	Same Day Travel	1,800
			53640	Special Events	1,500
		Current Operating Total			5,300
4629 Total					206,173
4630	Dean, Mathematics	Salaries & Benefits	52030	FT Reg. Hourly	41,718
			52141	Substitute Pay Sup Cont	27,000
			52160	PT Temp. Hourly	20,600
			52180	Overtime	515
			52190	Other Supplemental Compensation	5,000
			52980	Fringe Benefits Chargeback	26,091
		Salaries & Benefits Total	32300	ringe zeneme enargesaan	120,924
4630 Total		22.2			120,924
4631	Dean Science	Salaries & Benefits	52010	FT Reg. Salaried	124,496
7031	Death Joience	Jaianes & Denella		FT Reg. Hourly	
			52030		242,250
			52150	PT Reg. Hourly	40,367
			52160	PT Temp. Hourly	20,600
			52180	Overtime	515
			52190	Other Supplemental Compensation	10,000
			52980	Fringe Benefits Chargeback	179,083
		Salaries & Benefits Total			617,311
		Current Operating	53110	Overnight Travel	10,000
		. 0	53130	Same Day Travel	1,500
		<b>Current Operating Total</b>		,	11,500
4631 Total		January operating rotal			628,811
4632	Director, Resp Care/Neuro Tech	Salaries & Benefits	52010	FT Reg. Salaried	103,228
4032	Director, nesp care/Neuro Tech	Salaties & Deficills			
			52030	FT Reg. Hourly	39,776
			52980	Fringe Benefits Chargeback	57,899
		Salaries & Benefits Total			200,904
		Current Operating	53110	Overnight Travel	2,500
			53130	Same Day Travel	600
			53640	Special Events	3,000
		<b>Current Operating Total</b>	-	•	6,100
4632 Total					207,004
					_0.,00,

GENERAL FUND 0201						
					Adopted	
Org Code	Organization Description	Account Type	Account	Account Description	Budget	
4633	Assoc Vice Pres, Academic Affairs	Salaries & Benefits	52010	FT Reg. Salaried	138,887	
			52030	FT Reg. Hourly	53,119	
			52410	Communication Stipend	1,080	
		Calanias O Danielita Tatal	52980	Fringe Benefits Chargeback	78,080	
		Salaries & Benefits Total	F2110	Over weight Travel	271,166	
		Current Operating	53110	Overnight Travel	3,000	
			53130	Same Day Travel	500	
			53150	Non-Capital Supplies and Materials	1,000	
			53640	Special Events	400	
4622 T-+-I		Current Operating Total			4,900	
4633 Total	D. (10:	Calada O Barrella	F2020	ET December 1	276,066	
4634	Prof/Director HW	Salaries & Benefits	52030	FT Reg. Hourly	36,227	
		salada o o o o o o o o o	52980	Fringe Benefits Chargeback	18,943	
		Salaries & Benefits Total			55,170	
4634 Total	C	Calada O Dana Cita	52450	DT D	55,170	
4635	Community Outreach - Credit Inst	Salaries & Benefits	52150	PT Reg. Hourly	18,441	
			52160	PT Temp. Hourly	22,021	
			52980	Fringe Benefits Chargeback	4,156	
		Salaries & Benefits Total			44,619	
		Current Operating	53060	Contracted Services	500	
			53110	Overnight Travel	3,500	
			53130	Same Day Travel	1,100	
			53150	Non-Capital Supplies and Materials	1,700	
			53220	Advertising and Promotions	1,000	
			53610	Rentals and Leases	23,500	
			53640	Special Events	300	
		Current Operating Total			31,600	
4635 Total					76,219	
4636	Dir Prac Nursg & Health Occupations	Salaries & Benefits	52010	FT Reg. Salaried	91,651	
			52980	Fringe Benefits Chargeback	32,939	
		Salaries & Benefits Total			124,590	
		Current Operating	53110	Overnight Travel	3,800	
			53130	Same Day Travel	900	
			53640	Special Events	2,000	
		Current Operating Total			6,700	
4636 Total					131,290	
4637	Dean, Academic Support	Salaries & Benefits	52010	FT Reg. Salaried	124,496	
			52030	FT Reg. Hourly	49,214	
			52141	Substitute Pay Sup Cont	10,300	
			52980	Fringe Benefits Chargeback	71,315	
		Salaries & Benefits Total			255,325	
		Current Operating	53060	Contracted Services	50,000	
			53110	Overnight Travel	3,000	
			53130	Same Day Travel	1,000	
			53150	Non-Capital Supplies and Materials	1,000	
			53640	Special Events	1,000	
		<b>Current Operating Total</b>			56,000	
4637 Total					311,325	
4638	Continuing Education Operations	Salaries & Benefits	52010	FT Reg. Salaried	166,513	
			52150	PT Reg. Hourly	18,441	
			52410	Communication Stipend	1,080	
			52980	Fringe Benefits Chargeback	62,599	
		Salaries & Benefits Total			248,633	
4638 Total					248,633	
4642	Learner Engagement & Success	Salaries & Benefits	52010	FT Reg. Salaried	132,567	
	•		52410	Communication Stipend	720	
			52980	Fringe Benefits Chargeback	47,903	
		Salaries & Benefits Total		-	181,190	
		Current Operating	53110	Overnight Travel	7,500	
			53130	Same Day Travel	1,500	
			53150	Non-Capital Supplies and Materials	2,800	
			53640	Special Events	500	
		<b>Current Operating Total</b>			12,300	
4642 Total					193,490	
4644	Grants Leadership & Development	Salaries & Benefits	52010	FT Reg. Salaried	174,259	
	,		52030	FT Reg. Hourly	47,815	
			52980	Fringe Benefits Chargeback	87,631	
		Salaries & Benefits Total		5	309,705	
		Current Operating	53060	Contracted Services	1,900	
			53110	Overnight Travel	12,550	
			53130	Same Day Travel	600	
					553	

		GENERAL FUND	0201		
					Adopted
Org Code	Organization Description	Account Type	Account	Account Description	Budget
			53150 53170	Non-Capital Supplies and Materials Technical Training	507 500
			53230	Memberships	800
			53640	Special Events	1,000
		<b>Current Operating Total</b>	33040	Special Events	17,857
4644 Total		our one operating roun			327,562
4645	OHEC Building Manager	Salaries & Benefits	52010	FT Reg. Salaried	85,344
	0 0		52150	PT Reg. Hourly	30,050
			52160	PT Temp. Hourly	26,459
			52980	Fringe Benefits Chargeback	36,679
		Salaries & Benefits Total			178,532
		Current Operating	53150	Non-Capital Supplies and Materials	250
			53640	Special Events	500
ACAE Takal		Current Operating Total			750
<b>4645 Total</b> 4646	Dean, Career & Tech Educ Transition	Salarios & Bonofits	52010	ET Pog. Salariod	<b>179,282</b>
4040	Dean, Career & Tech Educ Transition	Salaries & Belletits	52141	FT Reg. Salaried Substitute Pay Sup Cont	126,628 7,800
			52150	PT Reg. Hourly	21,782
			52190	Other Supplemental Compensation	600
			52980	Fringe Benefits Chargeback	48,988
		Salaries & Benefits Total	32300	Tringe Benefits enargeback	205,798
		Current Operating	53110	Overnight Travel	3,000
		от от орогия	53130	Same Day Travel	500
			53150	Non-Capital Supplies and Materials	1,500
		<b>Current Operating Total</b>			5,000
4646 Total					210,798
4648	Faculty Development	Salaries & Benefits	52010	FT Reg. Salaried	150,020
			52110	PT Credit Instruction Sup Cont	10,558
			52170	Temporary Office Aides	1,030
			52190	Other Supplemental Compensation	29,000
			52320	Distinguished Status, Faculty	30,000
			52410 52980	Communication Stipend	360 57.346
		Salaries & Benefits Total	32980	Fringe Benefits Chargeback	57,346 <b>278,314</b>
		Current Operating	53060	Contracted Services	19,000
		Current Operating	53110	Overnight Travel	6,000
			53120	Staff Development Training & Travel	180,000
			53121	Faculty Continuing Ed Grants	19,000
			53130	Same Day Travel	1,500
			53150	Non-Capital Supplies and Materials	6,445
		<b>Current Operating Total</b>			231,945
4648 Total					510,259
4649	College Grant Match	Grants	56010	Grants	118,000
		Grants Total			118,000
4649 Total	Assess First last Outseases	Calarias Q Danafita	F2010	ET Dan Calasiasi	118,000
4710	Assess, Eval, Inst Outcomes	Salaries & Benefits	52010	FT Reg. Salaried	100,447
			52030 52150	FT Reg. Hourly PT Reg. Hourly	38,670 25,724
			52130	Fringe Benefits Chargeback	25,724 59,621
		Salaries & Benefits Total	32960	Tillige beliefits Chargeback	<b>224,462</b>
		Current Operating	53060	Contracted Services	7,000
		out operating	53110	Overnight Travel	3,500
			53130	Same Day Travel	500
			53150	Non-Capital Supplies and Materials	1,500
			53230	Memberships	275
			53640	Special Events	7,500
		<b>Current Operating Total</b>			20,275
4710 Total					244,737
4714	NSF Creating Pathways/Big Data Cntr		52980	Fringe Benefits Chargeback	554
474		Salaries & Benefits Total			554
4714 Total	NICE (A ACC Montant in la B	Calarias O Dana-Ett	F3000	Friego Donofite Chausah	554
4716	NSF/AACC MentorLinks Program	Salaries & Benefits	52980	Fringe Benefits Chargeback	730
4716 Tatal		Salaries & Benefits Total			730
4716 Total	VPOP Integrating Adult Education	Salarios & Banafita	E2000	Eringo Ponofita Chargahast	<b>730</b>
4717	KBOR-Integrating Adult Education	Salaries & Benefits Salaries & Benefits Total	52980	Fringe Benefits Chargeback	886 <b>886</b>
4717 Total		Jaianes & Denents Total			886
4717 Total	NEH-Humanities Initiatives	Salaries & Benefits	52980	Fringe Benefits Chargeback	5,745
4710	NETT HAMMAMACS IIIIUAUVES	Salaries & Benefits Total	32300	Timbe beliefits chargeback	5,745 <b>5,745</b>
4718 Total		Tanana a penenta rotar			5,745
					5,7 13

		GENERAL FUND	0201		Adopted
Org Code	Organization Possintian	Account Type	Account	Account Description	Adopted Budget
Org Code 4801	Organization Description Developing Programs	Account Type Salaries & Benefits	Account 52110	Account Description PT Credit Instruction Sup Cont	4,944
4601	Developing Programs	Salaries & Berleills	52110		
			52190	Other Supplemental Compensation	3,000
		Salaries & Benefits Total	32980	Fringe Benefits Chargeback	646 8 <b>500</b>
			53060	Contracted Services	<b>8,590</b>
		Current Operating			51,000
			53110	Overnight Travel	2,100
			53130	Same Day Travel	550
			53230	Memberships	550
			53640	Special Events	3,000
4004 =		<b>Current Operating Total</b>			57,200
4801 Total					65,790
4809	ABE Staff Development Grant	Salaries & Benefits	52980	Fringe Benefits Chargeback	513
		Salaries & Benefits Total			513
4809 Total					513
4812	Foundation Awards Account	Salaries & Benefits	52980	Fringe Benefits Chargeback	1,626
		Salaries & Benefits Total			1,626
4812 Total					1,626
4816	Nell Mitchell Wellness Fund	Salaries & Benefits	52980	Fringe Benefits Chargeback	3,252
		Salaries & Benefits Total			3,252
4816 Total					3,252
4822	NSF-IUSE STEM Faculty and DBER	Salaries & Benefits	52980	Fringe Benefits Chargeback	7,483
		Salaries & Benefits Total		g g	7,483
4822 Total					7,483
5101	Student Success & Engagement	Salaries & Benefits	52010	FT Reg. Salaried	162,558
3101	Student Success & Engagement	Salaries & Berleites	52030	FT Reg. Hourly	55,123
			52160	PT Temp. Hourly	25,750
			52170	Temporary Office Aides	309
			52170	Overtime	206
			52410	Communication Stipend	1,080
			52980		
		Calarias Q Danafita Tatal	52980	Fringe Benefits Chargeback	89,754
		Salaries & Benefits Total	F2000	Courtment of Courtmen	334,780
		Current Operating	53060	Contracted Services	15,000
			53110	Overnight Travel	12,000
			53130	Same Day Travel	500
			53150	Non-Capital Supplies and Materials	26,000
			53230	Memberships	200
			53640	Special Events	15,000
		<b>Current Operating Total</b>			68 <i>,</i> 700
5101 Total					403,480
5102	Student Services & Success	Salaries & Benefits	52010	FT Reg. Salaried	133,389
			52030	FT Reg. Hourly	48,692
			52410	Communication Stipend	720
			52980	Fringe Benefits Chargeback	73,660
		Salaries & Benefits Total			256,461
		Current Operating	53060	Contracted Services	75,000
			53110	Overnight Travel	9,000
			53130	Same Day Travel	1,100
			53150	Non-Capital Supplies and Materials	1,580
			53230	Memberships	1,600
			53640	Special Events	10,000
		<b>Current Operating Total</b>	333.5		98,280
5102 Total		2011 2111 a b a 10101			354,741
5103	Success Center	Salaries & Benefits	52010	FT Reg. Salaried	56,877
3103	Jacobs Center	Salaries & Delicitis	52010	FT Reg. Hourly	231,288
			52180	Overtime	2,060
			52980	Fringe Benefits Chargeback	141,382
		Salaries & Benefits Total	32300	THISC Deficites chargeback	431,607
			52110	Overnight Travel	
		Current Operating	53110	Overnight Travel	9,200
			53130	Same Day Travel	150
			53150	Non-Capital Supplies and Materials	4,000
			53230	Memberships	200
			53640	Special Events	500
		<b>Current Operating Total</b>			14,050
5103 Total					445,657
5104	Admissions	Salaries & Benefits	52010	FT Reg. Salaried	267,224
			52030	FT Reg. Hourly	366,548
			52150	PT Reg. Hourly	77,668
			52160	PT Temp. Hourly	99,532
			52180	Overtime	2,575
					•

		GENERAL FUND	J2U1		
					Adopted
Org Code	Organization Description	Account Type	Account	Account Description	Budget
			52410 52980	Communication Stipend	1,440
		Salaries & Benefits Total	32960	Fringe Benefits Chargeback	298,367 <b>1,113,355</b>
		Current Operating	53110	Overnight Travel	11,000
		carrent operating	53130	Same Day Travel	200
			53150	Non-Capital Supplies and Materials	5,000
			53190	Recruiting Travel	7,000
			53220	Advertising and Promotions	8,000
			53230	Memberships	2,744
			53640	Special Events	6,000
5404 T-+-I		Current Operating Total			39,944
<b>5104 Total</b> 5105	Pocords	Salaries & Benefits	E 2010	ET Pog Salariod	<b>1,153,299</b>
2102	Records	Salaries & Benefits	52010 52030	FT Reg. Salaried FT Reg. Hourly	158,476 408,496
			52070	FT Temp. Hourly	39,004
			52150	PT Reg. Hourly	374,454
			52160	PT Temp. Hourly	20,600
			52180	Overtime	2,060
			52980	Fringe Benefits Chargeback	341,568
		Salaries & Benefits Total			1,344,658
		Current Operating	53110	Overnight Travel	14,000
			53130	Same Day Travel	1,000
			53150	Non-Capital Supplies and Materials	10,200
			53210 53640	Printing, Binding & Publications	4,200
		<b>Current Operating Total</b>	53040	Special Events	600 <b>30,000</b>
5105 Total		current operating rotal			1,374,658
5106	International & Immigrant Stu Serv	Salaries & Benefits	52010	FT Reg. Salaried	131,813
			52030	FT Reg. Hourly	128,120
			52150	PT Reg. Hourly	47,209
			52160	PT Temp. Hourly	1,607
			52180	Overtime	515
			52410	Communication Stipend	360
		Colored Brooks Total	52980	Fringe Benefits Chargeback	120,684
		Salaries & Benefits Total	E2060	Contracted Convices	430,308
		Current Operating	53060 53110	Contracted Services Overnight Travel	3,400 9,000
			53110	Same Day Travel	320
			53150	Non-Capital Supplies and Materials	3,000
			53230	Memberships	455
			53640	Special Events	4,000
		<b>Current Operating Total</b>		•	20,175
5106 Total					450,483
5111	Access Services	Salaries & Benefits	52010	FT Reg. Salaried	70,701
			52020	FT Reg. Faculty	261,226
			52150	PT Reg. Hourly	95,969
			52160 52190	PT Temp. Hourly Other Supplemental Compensation	89,301
			52190	Communication Stipend	20,000 720
			52980	Fringe Benefits Chargeback	142,633
		Salaries & Benefits Total	52500	ge benefits chargesack	680,551
		Current Operating	53060	Contracted Services	25,000
		. 5	53110	Overnight Travel	5,750
			53130	Same Day Travel	800
			53150	Non-Capital Supplies and Materials	8,740
			53170	Technical Training	750
			53230	Memberships	2,000
		Current Operating Total	53640	Special Events	450 43 490
		Current Operating Total Grants	56010	Grants	<b>43,490</b> 91,000
		Grants Total	20010	Grants	91,000 <b>91,000</b>
5111 Total					815,041
5112	CLEAR	Salaries & Benefits	52010	FT Reg. Salaried	56,877
			52130	PT Noncredit Instruction Sup Cont	76,353
			52150	PT Reg. Hourly	50,151
			52160	PT Temp. Hourly	37,034
			52980	Fringe Benefits Chargeback	36,094
		Salaries & Benefits Total	F3440	Our maight Trace-I	256,509
		Current Operating	53110	Overnight Travel	2,300
			53130	Same Day Travel	350

		GENERAL FUND	0201		
					Adopted
Org Code	Organization Description	Account Type	Account 53150	Account Description Non-Capital Supplies and Materials	Budget 4,000
			53640	Special Events	1,500
		<b>Current Operating Total</b>	33040	Special Events	8,150
5112 Total		current operating rotar			264,659
5114	Veteran & Military Resource Center	Salaries & Benefits	52010	FT Reg. Salaried	76,245
	·		52150	PT Reg. Hourly	45,562
			52190	Other Supplemental Compensation	1,500
		Calada O Danistin Tarah	52980	Fringe Benefits Chargeback	33,370
		Salaries & Benefits Total	F2110	Overeight Trevel	156,677
		Current Operating	53110 53150	Overnight Travel Non-Capital Supplies and Materials	2,500 3,700
			53230	Memberships	305
		<b>Current Operating Total</b>	33233		6,505
5114 Total		·			163,182
5116	International Education	Salaries & Benefits	52020	FT Reg. Faculty	86,800
			52030	FT Reg. Hourly	48,087
			52110	PT Credit Instruction Sup Cont	13,802
			52150 52190	PT Reg. Hourly Other Supplemental Compensation	22,135 69,500
			52980	Fringe Benefits Chargeback	67,835
		Salaries & Benefits Total	32300	ringe benefits chargesack	308,159
		Current Operating	53060	Contracted Services	32,669
		, ,	53110	Overnight Travel	80,900
			53130	Same Day Travel	1,135
			53150	Non-Capital Supplies and Materials	7,250
			53230	Memberships	3,779
		<b>Current Operating Total</b>	53640	Special Events	8,554 <b>134,287</b>
5116 Total		current Operating rotal			442,446
5141	Model U.N.	Current Operating	53110	Overnight Travel	16,000
		Current Operating Total			16,000
5141 Total					16,000
5201	Student Activities	Salaries & Benefits	52010	FT Reg. Salaried	274,783
			52030	FT Reg. Hourly	94,231
			52150 52160	PT Reg. Hourly PT Temp. Hourly	118,068 101,735
			52410	Communication Stipend	360
			52980	Fringe Benefits Chargeback	163,308
		Salaries & Benefits Total			752,486
		Current Operating	53110	Overnight Travel	1,200
			53130	Same Day Travel	100
			53150	Non-Capital Supplies and Materials	500
5201 Total		Current Operating Total			1,800
5201 Total	Athletics Director	Salaries & Benefits	52010	FT Reg. Salaried	<b>754,286</b> 173,302
3207	Attrictics Birector	Suidiles & Belletts	52030	FT Reg. Hourly	41,614
			52150	PT Reg. Hourly	17,228
			52160	PT Temp. Hourly	53,328
			52190	Other Supplemental Compensation	70,000
			52410	Communication Stipend	1,080
		Calarias Q Danafita Tatal	52980	Fringe Benefits Chargeback	100,328
		Salaries & Benefits Total Current Operating	53060	Contracted Services	<b>456,880</b> 300
		current Operating	53110	Overnight Travel	7,500
			53130	Same Day Travel	1,500
			53150	Non-Capital Supplies and Materials	39,876
			53230	Memberships	15,970
			53610	Rentals and Leases	1,000
		Command Commends of Table	53640	Special Events	2,150
		Current Operating Total Capital Items	54050	Furniture and Fauinment	<b>68,296</b> 6,200
		Capital Items Total	34030	Furniture and Equipment	6,200 <b>6,200</b>
5207 Total		capital items rotal			531,376
5209	Center for Student Involvement	Salaries & Benefits	52160	PT Temp. Hourly	13,880
0=00		Salaries & Benefits Total		, , , , , , , , , , , , , , , , , , , ,	13,880
5209 Total					13,880
5214	Honors & Community Based Learning	g Salaries & Benefits	52020	FT Reg. Faculty	8,116
			52030	FT Reg. Hourly	87,258
			52110	PT Credit Instruction Sup Cont	44,978
			52140 52141	Overload Credit Instrction Sup Cont Substitute Pay Sup Cont	10,792 216
			JZ141	Substitute ray sup cont	210

		GENERAL FUND	0201		
					Adopted
Org Code	Organization Description	Account Type	Account	Account Description	Budget
			52160	PT Temp. Hourly	6,896
			52190	Other Supplemental Compensation	26,000
			52980	Fringe Benefits Chargeback	55,268
		Salaries & Benefits Total			239,523
		Current Operating	53060	Contracted Services	15,300
			53110	Overnight Travel	8,500
			53130	Same Day Travel	625
			53150	Non-Capital Supplies and Materials	4,500
			53230	Memberships	1,550
		Comment Operation Total	53640	Special Events	3,750
5214 Total		Current Operating Total			34,225 273,748
5301	Career Development Center	Salaries & Benefits	52010	FT Reg. Salaried	185,265
3301	career bevelopment center	Salaries & Deficition	52020	FT Reg. Faculty	75,717
			52030	FT Reg. Hourly	47,920
			52050	FT Temp. Salaried	19,721
			52150	PT Reg. Hourly	68,869
			52160	PT Temp. Hourly	39,411
			52190	Other Supplemental Compensation	1,000
			52980	Fringe Benefits Chargeback	137,034
		Salaries & Benefits Total			574,937
		Current Operating	53110	Overnight Travel	4,600
			53130	Same Day Travel	2,500
			53150	Non-Capital Supplies and Materials	8,000
			53230	Memberships	765
			53640	Special Events	5,000
		<b>Current Operating Total</b>			20,865
5301 Total	Tastina C. Assassant Comitae	Calarias Q Danasita	F2010	ET Dan Calasiasi	595,802
5302	Testing & Assessment Services	Salaries & Benefits	52010	FT Reg. Salaried	151,368
			52030 52150	FT Reg. Hourly	144,991
			52150	PT Reg. Hourly PT Temp. Hourly	271,182 29,870
			52170	Temporary Office Aides	2,060
			52170	Overtime	3,605
			52190	Other Supplemental Compensation	400
			52980	Fringe Benefits Chargeback	167,638
		Salaries & Benefits Total	02300	go zenenta enargezaan	771,114
		Current Operating	53110	Overnight Travel	7,000
		, ,	53130	Same Day Travel	400
			53150	Non-Capital Supplies and Materials	103,900
			53230	Memberships	250
		<b>Current Operating Total</b>			111,550
5302 Total					882,664
5303	Counseling	Salaries & Benefits	52020	FT Reg. Faculty	1,781,025
			52030	FT Reg. Hourly	94,545
			52150	PT Reg. Hourly	68,284
			52190	Other Supplemental Compensation	50,000
			52980	Fringe Benefits Chargeback	758,644
		Salaries & Benefits Total	52011	PT Reg. Salaried	338,714 <b>3,091,212</b>
		Current Operating	53110	Overnight Travel	25,300
		edirent operating	53130	Same Day Travel	1,500
			53150	Non-Capital Supplies and Materials	14,585
			53230	Memberships	900
			53640	Special Events	3,000
		<b>Current Operating Total</b>			45,285
5303 Total					3,136,497
5308	Central Reg Dental Test Board Exams		52980	Fringe Benefits Chargeback	203
		Salaries & Benefits Total			203
5308 Total	a	6.1		57.0	203
5401	Student Financial Aid	Salaries & Benefits	52010	FT Reg. Salaried	394,624
			52030	FT Reg. Hourly	549,791
			52150	PT Reg. Hourly	193,696
			52160	PT Temp. Hourly	5,150
			52180 52210	Overtime	2,060 76,870
			52210 52980	College Work Study Fringe Benefits Chargeback	76,870 464,879
		Salaries & Benefits Total	J230U	THINGE DELICITES CHAIREDACK	<b>1,687,070</b>
		Current Operating	53060	Contracted Services	50,000
		Sarrent Operating	53110	Overnight Travel	20,000
			53150	Non-Capital Supplies and Materials	6,000
				Japana Sappines and Materials	5,000

		GENERAL FUND	0201		Adopted
Org Code	Organization Description	Account Type	Account	Account Description	Budget
			53230	Memberships	5,000
		Current Operating Total	FC040	Faston Comp Q Willed B + Commis	81,000
		Grants	56018 56032	Foster Care & Killed on Duty Grant Federal SEOG Match	80,000 75,690
		Grants Total	30032	rederal SEOG Match	155,690
5401 Total		Grants Total			1,923,760
5601	Athletic Training	Salaries & Benefits	52010	FT Reg. Salaried	128,734
	·		52980	Fringe Benefits Chargeback	46,267
		Salaries & Benefits Total			175,001
		Current Operating	53060	Contracted Services	26,000
			53150 53230	Non-Capital Supplies and Materials Memberships	10,400 488
		<b>Current Operating Total</b>	33230	Memberships	36,888
5601 Total		current operating rotal			211,889
5602	Baseball	Salaries & Benefits	52020	FT Reg. Faculty	85,247
			52190	Other Supplemental Compensation	37,100
			52980	Fringe Benefits Chargeback	35,333
		Salaries & Benefits Total	53020	Event Officials	157,680
		Current Operating	53020	Overnight Travel	12,000 550
			53110	Same Day Travel	500
			53150	Non-Capital Supplies and Materials	19,155
			53190	Recruiting Travel	3,380
			53230	Memberships	50
5600 T		Current Operating Total			35,635
<b>5602 Total</b> 5603	Men's Basketball	Salaries & Benefits	52020	FT Reg. Faculty	<b>193,315</b> 87,580
3003	IVIEITS BASKELDAII	Salaries & Belletits	52190	Other Supplemental Compensation	21,200
			52980	Fringe Benefits Chargeback	34,925
		Salaries & Benefits Total		<b>6 6</b>	143,705
		Current Operating	53020	Event Officials	13,000
			53110	Overnight Travel	550
			53130	Same Day Travel	500
			53150 53190	Non-Capital Supplies and Materials Recruiting Travel	19,055 4,714
			53230	Memberships	365
		<b>Current Operating Total</b>	55255		38,184
5603 Total					181,889
5604	Women's Basketball	Salaries & Benefits	52010	FT Reg. Salaried	73,282
			52190	Other Supplemental Compensation	21,200
		Salaries & Benefits Total	52980	Fringe Benefits Chargeback	28,061 <b>122,543</b>
		Current Operating	53020	Event Officials	13,000
		carrent operating	53110	Overnight Travel	550
			53130	Same Day Travel	500
			53150	Non-Capital Supplies and Materials	11,057
			53190	Recruiting Travel	4,714
		<b>Current Operating Total</b>	53230	Memberships	130 <b>29,951</b>
5604 Total		Current Operating Total			152,494
5607	Men's Soccer	Salaries & Benefits	52010	FT Reg. Salaried	61,077
			52190	Other Supplemental Compensation	37,100
			52980	Fringe Benefits Chargeback	24,967
		Salaries & Benefits Total	F2020	5 Off	123,144
		Current Operating	53020	Event Officials	4,160
			53110 53130	Overnight Travel Same Day Travel	550 500
			53150	Non-Capital Supplies and Materials	14,455
			53190	Recruiting Travel	1,302
			53230	Memberships	205
FC07 T : 1		Current Operating Total			21,172
5607 Total	Woman's Sassar	Salarios 9. Danafita	52010	ET Pag Salaried	<b>144,316</b>
5608	Women's Soccer	Salaries & Benefits	52010 52190	FT Reg. Salaried Other Supplemental Compensation	61,077 37,100
			52980	Fringe Benefits Chargeback	24,967
		Salaries & Benefits Total	5-500	.0	123,144
		Current Operating	53020	Event Officials	4,160
		_	53110	Overnight Travel	550
			53130	Same Day Travel	500
			53150	Non-Capital Supplies and Materials	14,455

		GENERAL FUND	UZUI		
					Adopted
Org Code	Organization Description	Account Type	Account	Account Description	Budget
			53190 53230	Recruiting Travel Memberships	1,302 205
		<b>Current Operating Total</b>	33230	Memberships	203 <b>21,172</b>
5608 Total		current Operating rotal			144,316
5609	Softball	Salaries & Benefits	52010	FT Reg. Salaried	56,514
			52190	Other Supplemental Compensation	37,100
			52980	Fringe Benefits Chargeback	23,327
		Salaries & Benefits Total	53020	Front Officials	116,941
		Current Operating	53020	Event Officials Overnight Travel	4,500 550
			53110	Same Day Travel	500
			53150	Non-Capital Supplies and Materials	11,155
			53190	Recruiting Travel	2,000
			53230	Memberships	85
ECOO Total		Current Operating Total			18,790
<b>5609 Total</b> 5612	Volleyball	Salaries & Benefits	52010	FT Reg. Salaried	<b>135,731</b> 75,320
3012	Volleyball	Salaries & Bellents	52190	Other Supplemental Compensation	21,200
			52980	Fringe Benefits Chargeback	28,794
		Salaries & Benefits Total		_	125,314
		Current Operating	53020	Event Officials	10,000
			53110	Overnight Travel	550
			53130 53150	Same Day Travel Non-Capital Supplies and Materials	500 14,137
			53190	Recruiting Travel	1,220
			53230	Memberships	165
		<b>Current Operating Total</b>		·	26,572
5612 Total					151,886
6101	Board of Trustees Office	Current Operating	53110	Overnight Travel	36,000
			53130 53150	Same Day Travel Non-Capital Supplies and Materials	1,000 1,500
			53230	Memberships	125,000
			53640	Special Events	10,000
		<b>Current Operating Total</b>		•	173,500
6101 Total					173,500
6102	Presidents Office	Salaries & Benefits	52010	FT Reg. Salaried	432,161
			52030 52150	FT Reg. Hourly PT Reg. Hourly	93,459 1,269
			52180	Overtime	546
			52410	Communication Stipend	3,042
			52980	Fringe Benefits Chargeback	205,444
		Salaries & Benefits Total	50000	0	735,921
		Current Operating	53060 53110	Contracted Services Overnight Travel	9,000 30,000
			53110	Same Day Travel	3,000
			53150	Non-Capital Supplies and Materials	10,000
			53230	Memberships	3,000
			53640	Special Events	7,000
			53690	Contingency	200,000
6102 Total		Current Operating Total			262,000 997,921
6104	Exec VP, Finance and Admin Services	Salaries & Benefits	52010	FT Reg. Salaried	247,974
	, , , , , , , , , , , , , , , , , , , ,		52030	FT Reg. Hourly	54,288
			52410	Communication Stipend	1,350
		Calada O Dana Cha Tarada	52980	Fringe Benefits Chargeback	117,994
		Salaries & Benefits Total	E2060	Contracted Considers	<b>421,606</b>
		Current Operating	53060 53110	Contracted Services Overnight Travel	1,000 4,000
			53110	Same Day Travel	300
			53150	Non-Capital Supplies and Materials	800
			53170	Technical Training	400
			53230	Memberships	6,200
			53640	Special Events	2,000
		<b>Current Operating Total</b>	53690	Contingency	100,000 <b>114,700</b>
6104 Total		Carrent Operating rotal			536,306
6108	General Counsel	Salaries & Benefits	52010	FT Reg. Salaried	191,065
			52030	FT Reg. Hourly	51,053
			52410	Communication Stipend	1,440
			52980	Fringe Benefits Chargeback	105,709

		GENERAL FUND	0201		
					Adopted
Org Code	Organization Description	Account Type	Account	Account Description	Budget
Olg couc	Organization Description	Account Type	52011	PT Reg. Salaried	77,242
		Salaries & Benefits Total	02022		426,508
		Current Operating	53030	Legal Services	100,000
		, 0	53110	Overnight Travel	3,000
			53130	Same Day Travel	800
			53150	Non-Capital Supplies and Materials	1,000
			53230	Memberships	4,000
			53640	Special Events	600
		Current Operating Total			109,400
6108 Total					535,908
6109	College Operations & Continuing Edu		53690	Contingency	300,000
		<b>Current Operating Total</b>			300,000
6109 Total			50040	57.0	300,000
6111	Institutional Research	Salaries & Benefits	52010	FT Reg. Salaried	344,541
		Salaries & Benefits Total	52980	Fringe Benefits Chargeback	123,828
			53060	Contracted Services	<b>468,368</b> 65,600
		Current Operating	53110	Overnight Travel	11,000
			53110	Same Day Travel	2,700
			53150	Non-Capital Supplies and Materials	3,000
			53161	Computer Software & Licenses	14,700
			53230	Memberships	770
			53640	Special Events	100
		<b>Current Operating Total</b>	33040	Special Events	97,870
6111 Total		carrent operating rotar			566,238
6118	Institutional Effectiveness	Salaries & Benefits	52010	FT Reg. Salaried	166,083
			52030	FT Reg. Hourly	42,136
			52410	Communication Stipend	720
			52980	Fringe Benefits Chargeback	81,982
		Salaries & Benefits Total		g g	290,920
		Current Operating	53060	Contracted Services	24,000
			53110	Overnight Travel	7,000
			53116	Travel - AQIP	4,500
			53130	Same Day Travel	500
			53150	Non-Capital Supplies and Materials	300
			53230	Memberships	140
			53231	Accreditation Expenses	10,000
			53640	Special Events	2,000
		<b>Current Operating Total</b>			48,440
6118 Total	Charles to Plant to the charles	6	F2060	Contract of Contract	339,360
6120	Strategic Plan Initiatives	Current Operating	53060	Contracted Services	50,000
C120 Total		<b>Current Operating Total</b>			50,000
6120 Total	Financial Convices	Calarias & Danafits	F2010	ET Dog Coloried	50,000
6201	Financial Services	Salaries & Benefits	52010 52150	FT Reg. Salaried	563,039
			52130	PT Reg. Hourly Communication Stipend	18,364 720
			52980	Fringe Benefits Chargeback	204,971
		Salaries & Benefits Total	32360	Tringe beliefits Chargeback	787,094
		Current Operating	53060	Contracted Services	685,000
		current Operating	53110	Overnight Travel	7,500
			53110	Same Day Travel	400
			53150	Non-Capital Supplies and Materials	1,000
			53170	Technical Training	500
			53230	Memberships	800
			53640	Special Events	200
			55610	Income Tax	2,000
		<b>Current Operating Total</b>			697,400
6201 Total					1,484,494
6203	Employee Benefits	Salaries & Benefits	52090	Vacation Adjustment Expense	350,000
			52091	Retirement Incentive Expense	5,950,000
			52350	Severance Pay	100,000
			52915	KPERS Employer	140,000
			52920	Medical/Dental Insurance	587,660
			52690	Salaries Contingency	(880,000)
		Salaries & Benefits Total			6,247,660
		Current Operating	53060	Contracted Services	15,000
			53122	Tuition Reimbursement	525,000
		<b>Current Operating Total</b>			540,000
6203 Total					6,787,660
6204	Payroll	Salaries & Benefits	52010	FT Reg. Salaried	83,395
			52030	FT Reg. Hourly	109,328

		GENERAL FUND	0201		
					Adopted
Org Code	Organization Description	Account Type	Account	Account Description	Budget
			52180	Overtime	155
			52980	Fringe Benefits Chargeback	87 <i>,</i> 140
		Salaries & Benefits Total	50440	0	280,017
		Current Operating	53110	Overnight Travel	5,000
			53130	Same Day Travel	125
			53150 53230	Non-Capital Supplies and Materials Memberships	1,500 2,150
		<b>Current Operating Total</b>	33230	iviemberships	8,775
6204 Total		Current Operating Total			288,792
6205	Audit and Advisory Services	Salaries & Benefits	52010	FT Reg. Salaried	181,447
0200	, , , , , , , , , , , , , , , , , , , ,		52980	Fringe Benefits Chargeback	68,487
			52011	PT Reg. Salaried	25,524
		Salaries & Benefits Total		-	275,458
		Current Operating	53040	Audit Services	80,000
			53060	Contracted Services	39,450
			53110	Overnight Travel	10,000
			53130	Same Day Travel	2,000
			53150 53161	Non-Capital Supplies and Materials Computer Software & Licenses	750 20,500
			53230	Memberships	1,275
		<b>Current Operating Total</b>	33230	Wemberships	153,975
6205 Total		current operating rotal			429,433
6206	Bursar Operations	Salaries & Benefits	52010	FT Reg. Salaried	237,046
	·		52030	FT Reg. Hourly	230,849
			52150	PT Reg. Hourly	82 <i>,</i> 534
			52170	Temporary Office Aides	1,030
			52180	Overtime	1,030
		Calanias O Danielia Tatal	52980	Fringe Benefits Chargeback	216,578
		Salaries & Benefits Total	53045	Collection Costs	<b>769,068</b> 85,000
		Current Operating	53045	Contracted Services	2,600
			53110	Overnight Travel	11,500
			53130	Same Day Travel	400
			53150	Non-Capital Supplies and Materials	3,100
			53170	Technical Training	400
			53270	Bad Debt Expense	450,000
5205 T. I. I		Current Operating Total			553,000
<b>6206 Total</b> 6210	Accounts Payable	Salaries & Benefits	52010	FT Reg. Salaried	<b>1,322,068</b> 74,925
0210	Accounts rayable	Salaries & Belletits	52010	FT Reg. Hourly	130,103
			52180	Overtime	103
			52980	Fringe Benefits Chargeback	94,959
		Salaries & Benefits Total			300,090
		Current Operating	53110	Overnight Travel	7,500
			53150	Non-Capital Supplies and Materials	3,000
C210 Tatal		Current Operating Total			10,500
<b>6210 Total</b> 6222	Budget Reallocation Pool	Salaries & Benefits	52010	FT Reg. Salaried	<b>310,590</b> 366,826
0222	Budget Reallocation Fool	Salaries & Berleitts	52020	FT Reg. Faculty	895,316
			52030	FT Reg. Hourly	76,713
			52150	PT Reg. Hourly	207,989
			52980	Fringe Benefits Chargeback	545,878
		Salaries & Benefits Total			2,092,722
6222 Total					2,092,722
6302	Human Resources	Salaries & Benefits	52010	FT Reg. Salaried	863,060
			52030	FT Reg. Hourly	97,677
			52150	PT Reg. Hourly	114,149
			52160 52170	PT Temp. Hourly Temporary Office Aides	8,240 2,575
			52170	Other Supplemental Compensation	3,000
			52410	Communication Stipend	2,160
			52980	Fringe Benefits Chargeback	381,236
			52011	PT Reg. Salaried	26,755
		Salaries & Benefits Total		_	1,498,852
		Current Operating	53060	Contracted Services	135,000
			53110	Overnight Travel	16,500
			53130	Same Day Travel	3,000
			53150	Non-Capital Supplies and Materials	11,500
			53170 53220	Technical Training	3,500 65,000
			53220	Advertising and Promotions Memberships	65,000 5,500
			33230	ivicinoci sinps	3,300

		22			Adopted
Org Code	Organization Description	Account Type	Account	Account Description	Budget
Org Code	Organization Description	Account Type	53640	Special Events	2,000
			53180	Applicant Travel	15,000
		<b>Current Operating Total</b>			257,000
6302 Total					1,755,852
6303	Wellness	Salaries & Benefits	52190	Other Supplemental Compensation	12,000
		Salaries & Benefits Total	52980	Fringe Benefits Chargeback	976 <b>12,976</b>
		Current Operating	53150	Non-Capital Supplies and Materials	1,000
		carrent operating	53230	Memberships	400
			53640	Special Events	3,700
		<b>Current Operating Total</b>		•	5,100
6303 Total					18,076
6311	Continuing Education Scheduling	Salaries & Benefits	52010	FT Reg. Salaried	75,662
			52030 52180	FT Reg. Hourly Overtime	132,922 2,575
			52410	Communication Stipend	720
			52980	Fringe Benefits Chargeback	96,957
		Salaries & Benefits Total			308,836
		Current Operating	53130	Same Day Travel	1,500
		6 6	53150	Non-Capital Supplies and Materials	5,000
6311 Total		Current Operating Total			6,500
6311 Total	Sustainability Initiatives	Salaries & Benefits	52980	Fringe Benefits Chargeback	<b>315,336</b> 52,832
0313	Sustainability initiatives	Salaries & Benefits Total	32300	Timbe benefits chargeback	52,832
6319 Total					52,832
6320	Exec Director Sustainability	Salaries & Benefits	52010	FT Reg. Salaried	84,771
			52190	Other Supplemental Compensation	12,130
			52410	Communication Stipend	360
		Salaries & Benefits Total	52980	Fringe Benefits Chargeback	31,582 <b>128,843</b>
		Current Operating	53060	Contracted Services	20,000
		our our operating	53110	Overnight Travel	26,000
			53130	Same Day Travel	1,200
			53150	Non-Capital Supplies and Materials	15,000
			53230	Memberships	5,500
			53620 53640	Repairs and Maintenance Special Events	300 5,000
		<b>Current Operating Total</b>	33040	Special Events	<b>73,000</b>
6320 Total		carrent operating rotal			201,843
6321	Police Department	Salaries & Benefits	52010	FT Reg. Salaried	176,382
			52030	FT Reg. Hourly	1,662,231
			52070	FT Temp. Hourly	34,494
			52150 52180	PT Reg. Hourly Overtime	81,100 51,500
			52180	Overtime Charge-backs	(20,600)
			52410	Communication Stipend	1,080
			52980	Fringe Benefits Chargeback	962,372
		Salaries & Benefits Total			2,948,560
		Current Operating	53060	Contracted Services	31,000
			53110 53130	Overnight Travel Same Day Travel	5,000 5,000
			53150	Non-Capital Supplies and Materials	59,389
			53230	Memberships	500
			53620	Repairs and Maintenance	500
			53640	Special Events	500
		Current Operating Total	F 4050	Franciscop and Farriages 1	101,889
		Capital Items Capital Items Total	54050	Furniture and Equipment	82,000 <b>82,000</b>
6321 Total		Capital Items Total			3,132,449
6324	Insurance and Risk Management	Salaries & Benefits	52010	FT Reg. Salaried	116,753
			52160	PT Temp. Hourly	4,120
			52410	Communication Stipend	360
			52950	Worker's Compensation	86,103
		Salaries & Benefits Total	52980	Fringe Benefits Chargeback	42,425 <b>249 761</b>
		Current Operating	53050	Insurance, Property/Casualty/Other	<b>249,761</b> 666,290
		Janein Operating	53060	Contracted Services	12,278
			53110	Overnight Travel	2,500
			53130	Same Day Travel	250

		GENERAL FUND	0201		
					Adopted
Org Code	Organization Description	Account Type	Account	Account Description	Budget
			53150 53230	Non-Capital Supplies and Materials Memberships	250 707
		<b>Current Operating Total</b>	33230	Memberships	682,275
6324 Total		Current Operating Total			932,036
6325	Security Access Control Systems	Salaries & Benefits	52010	FT Reg. Salaried	60,077
	,		52030	FT Reg. Hourly	144,114
			52150	PT Reg. Hourly	23,694
			52180	Overtime	515
			52410	Communication Stipend	720
		Salaries & Benefits Total	52980	Fringe Benefits Chargeback	100,306
		Current Operating	53060	Contracted Services	<b>329,426</b> 36,000
		current operating	53130	Same Day Travel	500
			53150	Non-Capital Supplies and Materials	18,000
			53620	Repairs and Maintenance	50,000
		<b>Current Operating Total</b>			104,500
6325 Total					433,926
6326	Business Continuity	Salaries & Benefits	52010	FT Reg. Salaried	149,395
			52410 52980	Communication Stipend Fringe Benefits Chargeback	1,080 54,081
		Salaries & Benefits Total	32960	Fillige Bellents Chargeback	<b>204,556</b>
6326 Total		Salaries & Bellems Fotal			204,556
6331	Procurement Services	Salaries & Benefits	52010	FT Reg. Salaried	357,177
			52030	FT Reg. Hourly	89,513
			52410	Communication Stipend	720
			52980	Fringe Benefits Chargeback	175,434
		Salaries & Benefits Total	F20C0	Contracted Complete	622,844
		Current Operating	53060 53110	Contracted Services Overnight Travel	18,000 9,000
			53110	Same Day Travel	400
			53150	Non-Capital Supplies and Materials	2,000
			53170	Technical Training	500
			53230	Memberships	2,175
6004 Table		<b>Current Operating Total</b>			32,075
<b>6331 Total</b> 6332	Maintenance Pool	Current Operating	53620	Repairs and Maintenance	<b>654,919</b> 100,000
0332	ivialitie rooi	Current Operating Total	33020	Repairs and Maintenance	<b>100,000</b>
6332 Total		current operating rotal			100,000
6334	Warehouse / Postal Services	Salaries & Benefits	52010	FT Reg. Salaried	67,660
			52030	FT Reg. Hourly	133,653
			52150	PT Reg. Hourly	92,037
			52180	Overtime	1,288
			52410 52980	Communication Stipend Fringe Benefits Chargeback	360 106,142
		Salaries & Benefits Total	32360	Tringe benefits chargeback	<b>401,139</b>
		Current Operating	53060	Contracted Services	70,000
		, 3	53110	Overnight Travel	3,000
			53130	Same Day Travel	1,000
			53150	Non-Capital Supplies and Materials	7,500
			53161	Computer Software & Licenses	12,000
			53230 53610	Memberships Rentals and Leases	125 1,500
			53620	Repairs and Maintenance	10,000
			53630	Freight	15,000
			53650	Postage	320,000
		<b>Current Operating Total</b>			440,125
6334 Total	-	Colorino D. Cir	E2222	57.0	841,264
6341	Transportation	Salaries & Benefits	52030 52150	FT Reg. Hourly	62,243 12 781
			52150 52980	PT Reg. Hourly Fringe Benefits Chargeback	13,781 34,315
		Salaries & Benefits Total	32300	Be beliefts chargeback	<b>110,339</b>
		Current Operating	53060	Contracted Services	600
			53150	Non-Capital Supplies and Materials	20,000
			53350	Gasoline	60,000
			53610	Rentals and Leases	2,500
		Command Outside Total	53620	Repairs and Maintenance	27,000
		Current Operating Total Capital Items	54050	Furniture and Fauinment	<b>110,100</b>
		Capital Items  Capital Items Total	54050	Furniture and Equipment	130,000 <b>130,000</b>
6341 Total		Capital Iteliis Total			350,439
					,

		GENERAL FUND	0201		
					Adopted
Org Code	Organization Description	Account Type	Account	Account Description	Budget
6351	Network & Data Center Operations	Salaries & Benefits	52010 52030	FT Reg. Salaried	906,534
			52050	FT Reg. Hourly PT Reg. Hourly	53,119 32,698
			52410	Communication Stipend	10,260
			52980	Fringe Benefits Chargeback	361,467
		Salaries & Benefits Total	32380	Tringe benefits chargeback	1,364,077
6351 Total		Suluries & Benefits Total			1,364,077
6356	Emergency Management	Salaries & Benefits	52010	FT Reg. Salaried	95,127
	0 , 0		52030	FT Reg. Hourly	41,697
			52410	Communication Stipend	1,080
			52980	Fringe Benefits Chargeback	56,380
		Salaries & Benefits Total			194,285
		Current Operating	53060	Contracted Services	24,000
			53110 53130	Overnight Travel	6,000 1,000
			53150	Same Day Travel Non-Capital Supplies and Materials	9,500
			53170	Technical Training	500
			53230	Memberships	615
			53640	Special Events	2,000
		<b>Current Operating Total</b>		·	43,615
6356 Total					237,900
6359	Assoc. VP, Business Services	Salaries & Benefits	52010	FT Reg. Salaried	149,387
			52410	Communication Stipend	720
		Calanias O Banafita Tatal	52980	Fringe Benefits Chargeback	53,948
		Salaries & Benefits Total Current Operating	53110	Overnight Travel	<b>204,055</b> 3,500
		Current Operating	53110	Same Day Travel	250
			53150	Non-Capital Supplies and Materials	250
		<b>Current Operating Total</b>	33130	Tron capital supplies and materials	4,000
6359 Total		·			208,055
6401	Enterprise Application Support	Salaries & Benefits	52010	FT Reg. Salaried	1,294,502
			52030	FT Reg. Hourly	47,920
			52410	Communication Stipend	10,200
		Colonias & Donafita Tatal	52980	Fringe Benefits Chargeback	493,967
		Salaries & Benefits Total Current Operating	53060	Contracted Services	<b>1,846,589</b> 1,284,680
		Current Operating	53130	Same Day Travel	2,400
			53150	Non-Capital Supplies and Materials	50,000
			53161	Computer Software & Licenses	1,242,055
			53230	Memberships	2,200
			53340	Telephone	270,622
			53620	Repairs and Maintenance	194,200
			53640	Special Events	510
		Current Operating Total	F 40F0	Francisco and Farriances	3,046,667
		Capital Items	54050 54080	Furniture and Equipment Building Improvements	142,000 40,000
		Capital Items Total	34080	building improvements	<b>182,000</b>
6401 Total		Capital Items Fotal			5,075,256
6403	Chief Information Officer	Salaries & Benefits	52010	FT Reg. Salaried	160,295
			52030	FT Reg. Hourly	51,991
			52410	Communication Stipend	1,080
			52980	Fringe Benefits Chargeback	85,184
		Salaries & Benefits Total	F2060	Control of Control	298,551
		Current Operating	53060	Contracted Services	472,000
			53110 53130	Overnight Travel Same Day Travel	80,000 22,000
			53150	Non-Capital Supplies and Materials	2,500
			53161	Computer Software & Licenses	724,500
			53170	Technical Training	10,000
			53230	Memberships	4,000
			53640	Special Events	750
C405 = -		<b>Current Operating Total</b>			1,315,750
<b>6403 Total</b> 6404	Admin Information Technology Plans	Current Operating	53150	Non-Capital Supplies and Materials	<b>1,614,301</b>
0404	Admin information reciliology Plans	Current Operating	53150	Non-Capital Supplies and Materials Computer Software & Licenses	335,000 50,000
		<b>Current Operating Total</b>	33101	comparer software & Electises	<b>385,000</b>
6404 Total		1			385,000
6405	Dir., Client Support Services	Salaries & Benefits	52010	FT Reg. Salaried	211,788
			52030	FT Reg. Hourly	518,430
			52150	PT Reg. Hourly	531,120
			52160	PT Temp. Hourly	98,270

		GENERAL FUND	J201		
06.1					Adopted
Org Code	Organization Description	Account Type	Account	Account Description	Budget
			52180	Overtime	3,090
			52410	Communication Stipend	2,160
		Calanias O Danielita Tatal	52980	Fringe Benefits Chargeback	416,181
		Salaries & Benefits Total	F2420	Carra Day Traval	1,781,039
		Current Operating	53130	Same Day Travel	50
			53150	Non-Capital Supplies and Materials	84,750
			53620	Repairs and Maintenance	600
			53640	Special Events	200
C405 T		Current Operating Total			85,600
6405 Total	lafa anati an Taska alam Canada	Calanias O Danastita	F2010	ET Des Calavied	1,866,639
6406	Information Technology Security	Salaries & Benefits	52010	FT Reg. Salaried	313,886
			52410	Communication Stipend	4,140
		Calada O Daniella Tarada	52980	Fringe Benefits Chargeback	114,299
		Salaries & Benefits Total		0	432,325
		Current Operating	53060	Contracted Services	10,000
			53150	Non-Capital Supplies and Materials	400
			53161	Computer Software & Licenses	113,500
			53230	Memberships	325
		Current Operating Total			124,225
6406 Total					556,550
6407	Project Management Office	Salaries & Benefits	52010	FT Reg. Salaried	286,259
			52410	Communication Stipend	1,440
			52980	Fringe Benefits Chargeback	103,399
		Salaries & Benefits Total			391,098
6407 Total					391,098
6531	Institutional Advancement	Salaries & Benefits	52010	FT Reg. Salaried	453,981
			52030	FT Reg. Hourly	46,813
			52150	PT Reg. Hourly	21,915
			52410	Communication Stipend	2,880
			52980	Fringe Benefits Chargeback	191,486
		Salaries & Benefits Total			717,075
		Current Operating	53060	Contracted Services	65,000
			53110	Overnight Travel	8,000
			53130	Same Day Travel	2,000
			53150	Non-Capital Supplies and Materials	3,000
			53220	Advertising and Promotions	2,500
			53230	Memberships	4,500
			53640	Special Events	10,000
		Current Operating Total			95,000
6531 Total					812,075
6706	Continuing Education Registration	Salaries & Benefits	52030	FT Reg. Hourly	97,384
			52150	PT Reg. Hourly	40,451
			52180	Overtime	2,575
			52980	Fringe Benefits Chargeback	56,112
		Salaries & Benefits Total			196,523
		Current Operating	53150	Non-Capital Supplies and Materials	5,600
		Current Operating Total			5,600
6706 Total					202,123
7102	Dir., Campus Services	Salaries & Benefits	52010	FT Reg. Salaried	315,177
			52030	FT Reg. Hourly	47,272
			52150	PT Reg. Hourly	17,228
			52170	Temporary Office Aides	515
			52190	Other Supplemental Compensation	6,000
			52410	Communication Stipend	2,070
			52980	Fringe Benefits Chargeback	141,477
		Salaries & Benefits Total		-	529,739
		Current Operating	53060	Contracted Services	187,000
			53110	Overnight Travel	9,000
			53130	Same Day Travel	300
			53150	Non-Capital Supplies and Materials	20,000
			53230	Memberships	1,500
			53610	Rentals and Leases	396,000
			53620	Repairs and Maintenance	30,000
		<b>Current Operating Total</b>			643,800
		Capital Items	54020	Remodeling and Renovations	1,673,000
		Capital Items Total			1,673,000
7102 Total		•			2,846,539
7201	Maintenance	Salaries & Benefits	52010	FT Reg. Salaried	97,756
			52030	FT Reg. Hourly	1,218,202
			52150	PT Reg. Hourly	86,060
			52160	PT Temp. Hourly	5,150
			52100	rempiriourly	3,130

		GENERAL FUND	0201		
					Adopted
Org Code	Organization Description	Account Type	Account	Account Description	Budget
			52180	Overtime	31,930
			52410	Communication Stipend	1,800
		Calarias O Dansellas Tatal	52980	Fringe Benefits Chargeback	684,415
		Salaries & Benefits Total	F2060	Contracted Services	2,125,312
		Current Operating	53060 53150	Non-Capital Supplies and Materials	239,000 205,000
			53230	Memberships	203,000
			53610	Rentals and Leases	3,000
			53620	Repairs and Maintenance	89,000
			53640	Special Events	330
		<b>Current Operating Total</b>	330.10	Special Events	536,555
7201 Total					2,661,867
7202	Interior Services	Current Operating	53060	Contracted Services	30,000
			53110	Overnight Travel	1,200
			53130	Same Day Travel	300
			53150	Non-Capital Supplies and Materials	300,000
		Current Operating Total			331,500
		Capital Items	54020	Remodeling and Renovations	50,000
7202 T		Capital Items Total			50,000
<b>7202 Total</b> 7301	Housekeeping Services	Salaries & Benefits	F2010	ET Dog Calaried	381,500
/301	Housekeeping Services	Salaries & Benefits	52010 52030	FT Reg. Salaried	99,905
			52050	FT Reg. Hourly PT Reg. Hourly	1,518,268 397,736
			52180	Overtime	154,500
			52410	Communication Stipend	720
			52980	Fringe Benefits Chargeback	881,097
		Salaries & Benefits Total	02000	ringe zeneme enargezaen	3,052,226
		Current Operating	53060	Contracted Services	1,290,000
		5 - 1 - 1 - 1 - 1 - 1 - 1 - 1 - 1 - 1 -	53130	Same Day Travel	500
			53150	Non-Capital Supplies and Materials	252,000
			53230	Memberships	500
			53610	Rentals and Leases	200
			53620	Repairs and Maintenance	5,000
			53640	Special Events	3,000
		Current Operating Total			1,551,200
		Capital Items	54050	Furniture and Equipment	51,000
7204 T-+-I		Capital Items Total			51,000
<b>7301 Total</b> 7401	Utilities	Current Operating	53310	Electric	<b>4,654,426</b> 3,030,000
7401	Othities	current Operating	53320	Water	170,000
			53330	Natural Gas	57,000
		<b>Current Operating Total</b>	33330	Hatarar Gas	3,257,000
7401 Total		The second second second			3,257,000
7501	Grounds	Salaries & Benefits	52030	FT Reg. Hourly	317,794
			52150	PT Reg. Hourly	166,168
			52180	Overtime	10,300
			52410	Communication Stipend	360
			52980	Fringe Benefits Chargeback	187 <i>,</i> 682
		Salaries & Benefits Total			682,303
		Current Operating	53060	Contracted Services	45,000
			53150	Non-Capital Supplies and Materials	89,000
			53610	Rentals and Leases	700
		Current Operating Total	53620	Repairs and Maintenance	6,000 140 700
		Current Operating Total Capital Items	54050	Furniture and Equipment	<b>140,700</b> 118,000
		Capital Items Total	34030	ramiture and Equipment	118,000 118,000
7501 Total		Sapital recitio rotal			941,003
7707	WLB Remodeling	Capital Items	54080	Building Improvements	2,100,000
		Capital Items Total	000		2,100,000
7707 Total					2,100,000
7708	Student Center Renovations	Capital Items	54080	Building Improvements	1,807,000
		Capital Items Total			1,807,000
7708 Total					1,807,000
7714	ADA Campus Modifications	Current Operating	53060	Contracted Services	10,000
			53150	Non-Capital Supplies and Materials	4,000
		<b>Current Operating Total</b>			14,000
7714 Total	ATD Develop	Control II	F 4000	B. H.P.	14,000
7715	ATB Remodeling	Capital Items	54080	Building Improvements	11,000,000
7715 Total		Capital Items Total			11,000,000
7715 Total					11,000,000

					Adopted
Org Code	Organization Description	Account Type	Account	Account Description	Budget
7745	Information Technigy Infrastructure	Current Operating	53060	Contracted Services	40,000
			53161	Computer Software & Licenses	290,000
		Current Operating Total			330,000
		Capital Items	54050	Furniture and Equipment	541,000
			54090	Land Improvements	35,000
		Capital Items Total			576,000
7745 Total					906,000
7829	Series 17 COP P&I (Arts & CTE)	Debt Services	57810	Principal Payments	115,000
			57820	Interest Payments	1,861,363
			57830	Fee Payments	1,500
		Debt Services Total			1,977,863
7829 Total					1,977,863
8120	NSF-Schlrshp-Sci, Tech, Eng & Math	Salaries & Benefits	52980	Fringe Benefits Chargeback	6,197
		Salaries & Benefits Total			6,197
8120 Total					6,197
9104	Child Development Center	Salaries & Benefits	52010	FT Reg. Salaried	80,608
			52150	PT Reg. Hourly	285,138
			52980	Fringe Benefits Chargeback	67,180
		Salaries & Benefits Total			432,925
9104 Total					432,925
<b>Grand Total</b>					173,167,151

## JOHNSON COUNTY COMMUNITY COLLEGE FY 2019-20 BUDGET BY ACCOUNT GENERAL FUND 0201

			FY 2018-19	FY 2019-20		
	Account	Account	Adopted	Adopted	Increase/	%
Account Type	Code	Description	Budget	Budget	Decrease	
Account Type Salaries & Benefits	52010			20,992,797		Change 4.4%
Salaries & Dellellis	52010	FT Reg. Salaried	20,102,329		890,468 1,007,734	3.9%
	52020	FT Reg. Faculty	26,132,003	27,139,737	35,419	0.3%
	52050	FT Reg. Hourly FT Temp. Salaried	12,848,134	12,883,552 256,716	· ·	33.9%
	52050	FT Temp. Salaried FT Temp. Faculty Salaried	191,785 659,788	545,542	64,930 -114,245	-17.3%
	52070	FT Temp. Hourly	48,128	73,498	25,369	-17.5% 52.7%
	52070	Vacation Adjustment Expense	350,000	350,000	23,309	0.0%
	52090	Retirement Incentive Expense	150,000	5,950,000	5,800,000	3866.7%
	52110	PT Credit Instruction Sup Cont	12,497,854	11,931,968	-565,887	-4.5%
	52110	PT Noncredit Instruction Sup Cont	118,489	254,840	136,351	115.1%
	52140	Overload Credit Instruction Sup Cont	1,944,449	1,828,619	-115,831	-6.0%
	52140	Substitute Pay Sup Cont	172,793	138,456	-34,337	-19.9%
	52150	PT Reg. Hourly	6,649,893	6,634,932	-14,962	-0.2%
	52160	PT Temp. Hourly	2,276,900	2,805,279	528,379	23.2%
	52170	Temporary Office Aides	12,270	20,291	8,021	65.4%
	52170	Overtime	395,054	341,138	-53,916	-13.6%
	52181	Overtime Charge-backs	-25,750	-20,600	5,150	-20.0%
	52190	Other Supplemental Compensation	1,099,164	1,184,775	85,611	7.8%
	52210	College Work Study	80,225	76,870	-3,355	-4.2%
	52310	Spotlight Awards Salaried	10,000	10,000	0	0.0%
	52320	Distinguished Status, Faculty	40,000	30,000	-10,000	-25.0%
	52330	EXCEL Awards - Hourly	10,500	10,500	0	0.0%
	52350	Severance Pay	130,000	100,000	-30,000	-23.1%
	52410	Communication Stipend	164,224	106,121	-58,103	-35.4%
	52680	Sabbatical Replacement Pool	144,250	127,926	-16,324	-11.3%
	52915	KPERS Employer	135,000	140,000	5,000	3.7%
	52920	Medical/Dental Insurance	521,360	587,660	66,300	12.7%
	52950	Worker's Compensation	86,420	86,103	-317	-0.4%
	52980	Fringe Benefits Chargeback	26,301,705	28,040,942	1,739,237	6.6%
	52011	PT Reg. Salaried	0	711,257	711,257	100.0%
	52690	Salaries Contingency	0	-880,000	-880,000	-100.0%
Salaries & Benefits To	tal		113,246,968	122,458,917	9,211,949	8.1%
<b>Current Operating</b>	53020	Event Officials	56,220	60,820	4,600	8.2%
	53030	Legal Services	175,000	100,000	-75,000	-42.9%
	53035	Lobbyist Services	27,840	0	-27,840	-100.0%
	53040	Audit Services	75,000	80,000	5,000	6.7%
	53045	Collection Costs	80,000	85,000	5,000	6.3%
	53050	Insurance, Property/Casualty/Other	599,667	666,290	66,623	11.1%
	53060	Contracted Services	8,638,637	8,623,988	-14,649	-0.2%
	53065	SB 155 Shared Funding Payments	528,360	450,000	-78,360	-14.8%
	53110	Overnight Travel	917,145	1,040,653	123,508	13.5%
	53115	Lobbyist Travel & Other	8,600	0	-8,600	-100.0%
	53116	Travel - AQIP	30,000	4,500	-25,500	-85.0%
	53120	Staff Development Training & Travel	350,300	442,500	92,200	26.3%
	53121	Faculty Continuing Ed Grants	19,000	19,000	0	0.0%
	53122	Tuition Reimbursement	575,000	525,000	-50,000	-8.7%
	53130	Same Day Travel	164,154	156,804	-7,350	-4.5%
	53150	Non-Capital Supplies and Materials	5,668,258	5,772,238	103,980	1.8%
	53160	Computer Software	364,286	0	-364,286	-100.0%
	53161	Computer Software & Licenses	2,360,430	2,786,460	426,030	18.0%

## JOHNSON COUNTY COMMUNITY COLLEGE FY 2019-20 BUDGET BY ACCOUNT GENERAL FUND 0201

			FY 2018-19	FY 2019-20		
	Account	Account	Adopted	Adopted	Increase/	%
Account Type	Code	Description	Budget	Budget	Decrease	Change
	53170	Technical Training	21,910	20,250	-1,660	-7.6%
	53180	Applicant Travel	25,000	15,000	-10,000	-40.0%
	53190	Recruiting Travel	24,632	25,632	1,000	4.1%
	53210	Printing, Binding & Publications	193,200	183,600	-9,600	-5.0%
	53220	Advertising and Promotions	858,000	856,500	-1,500	-0.2%
	53230	Memberships	385,898	355,723	-30,175	-7.8%
	53231	Accreditation Expenses	79,875	36,455	-43,420	-54.4%
	53270	Bad Debt Expense	500,000	450,000	-50,000	-10.0%
	53310	Electric	3,030,000	3,030,000	0	0.0%
	53320	Water	170,000	170,000	0	0.0%
	53330	Natural Gas	57,000	57,000	0	0.0%
	53340	Telephone	270,622	270,622	0	0.0%
	53350	Gasoline	60,000	60,000	0	0.0%
	53420	Subscriptions	309,000	430,607	121,607	39.4%
	53610	Rentals and Leases	643,689	623,779	-19,910	-3.1%
	53620	Repairs and Maintenance	363,283	539,600	176,317	48.5%
	53630	Freight	111,000	111,000	0	0.0%
	53640	Special Events	452,134	428,764	-23,370	-5.2%
	53641	Retirement Recognitions	5,000	10,000	5,000	100.0%
	53650	Postage	350,000	320,000	-30,000	-8.6%
	53690	Contingency	600,000	600,000	0	0.0%
	55610	Income Tax	2,200	2,000	-200	-9.1%
<b>Current Operating To</b>	otal		29,150,340	29,409,785	259,445	0.9%
Capital Items	54020	Remodeling and Renovations	1,364,395	1,723,000	358,605	26.3%
	54040	Library Books	162,750	177,750	15,000	9.2%
	54050	Furniture and Equipment	2,483,623	2,070,146	-413,477	-16.6%
	54065	Art Acquisitions	3,000	3,000	0	0.0%
	54080	Building Improvements	7,616,711	14,947,000	7,330,289	96.2%
	54090	Land Improvements	100,000	35,000	-65,000	-65.0%
<b>Capital Items Total</b>			11,730,479	18,955,896	7,225,417	61.6%
Grants	56010	Grants	105,000	209,000	104,000	99.0%
	56018	Foster Care & Killed on Duty Grant	70,000	80,000	10,000	14.3%
	56032	Federal SEOG Match	57,130	75,690	18,560	32.5%
<b>Grants Total</b>			232,130	364,690	132,560	57.1%
Debt Services	57810	Principal Payments	1,430,000	115,000	-1,315,000	-92.0%
	57820	Interest Payments	2,017,535	1,861,363	-156,172	-7.7%
	57830	Fee Payments	5,000	1,500	-3,500	-70.0%
<b>Debt Services Total</b>			3,452,535	1,977,863	-1,474,672	-42.7%
<b>Grand Total</b>			157,812,452	173,167,151	15,354,699	9.7%

## JOHNSON COUNTY COMMUNITY COLLEGE FY 2019-20 ADOPTED BUDGET BY ORG CAPITAL OUTLAY (7111) & CAPITAL OUTLAY DEBT SERVICE (7332) FUNDS

					Adopted
Org Code	Organization Description	Account Type	Account	Account Description	Budget
7102	Dir., Campus Services	Current Operating	53150	Non-Capital Supplies and Materials	303,500
			53620	Repairs and Maintenance	500,000
		Current Operating Total			803,500
		Capital Items	54050	Furniture and Equipment	600,000
			54080	Building Improvements	1,235,000
		Capital Items Total			1,835,000
7102 Total					2,638,500
7715	ATB Remodeling	Capital Items	54080	Building Improvements	2,900,000
		Capital Items Total			2,900,000
7715 Total					2,900,000
7741	Billington Library Addition/Renovat	Capital Items	54080	Building Improvements	1,400,000
		Capital Items Total			1,400,000
7741 Total					1,400,000
7828	Series 16 G/O P&I - Cap Outlay	Debt Services	57810	Principal Payments	1,840,000
			57820	Interest Payments	142,500
			57830	Fee Payments	1,000
		Debt Services Total			1,983,500
7828 Total					1,983,500
<b>Grand Tota</b>					8,922,000

# JOHNSON COUNTY COMMUNITY COLLEGE FY 2019-20 BUDGET BY ACCOUNT CAPITAL OUTLAY (7111) & CAPITAL OUTLAY DEBT SERVICE (7332) FUNDS

			FY 2018-19	FY 2019-20		
	Account	Account	Adopted	Adopted	Increase/	%
Account Type	Code	Description	Budget	Budget	Decrease	Change
Current Operating	53150	Non-Capital Supplies and Materials	35,000	303,500	268,500	767.1%
	53620	Repairs and Maintenance	321,000	500,000	179,000	55.8%
<b>Current Operating T</b>	otal		356,000	803,500	447,500	125.7%
Capital Items	54050	Furniture and Equipment	0	600,000	600,000	100.0%
	54080	Building Improvements	7,944,000	5,535,000	-2,409,000	-30.3%
<b>Capital Items Total</b>			7,944,000	6,135,000	-1,809,000	-22.8%
Debt Services	57810	Principal Payments	1,755,000	1,840,000	85,000	4.8%
	57820	Interest Payments	232,375	142,500	-89,875	-38.7%
	57830	Fee Payments	1,000	1,000	0	0.0%
<b>Debt Services Total</b>			1,988,375	1,983,500	-4,875	-0.2%
<b>Grand Total</b>			10,288,375	8,922,000	-1,366,375	-13.3%

		ADULT SUPPLEMENTARY EDUC	CATION FON		Adopted
Org Code	Organization Description	Account Type	Account	Account Description	Budget
1404	Transportation-Continuing Ed	Salaries & Benefits	52130	PT Noncredit Instruction Sup Cont	145,000
			52980	Fringe Benefits Chargeback	11,789
		Salaries & Benefits Total			156,789
		Current Operating	53110	Overnight Travel	3,200
			53130	Same Day Travel	500
			53150 53170	Non-Capital Supplies and Materials Technical Training	6,000 500
			53210	Printing, Binding & Publications	3,000
			53230	Memberships	300
			53620	Repairs and Maintenance	10,050
		<b>Current Operating Total</b>			23,550
		Capital Items	54050	Furniture and Equipment	23,500
		Capital Items Total			23,500
1404 Total					203,839
1405	Professional Education	Salaries & Benefits	52130	PT Noncredit Instruction Sup Cont	55,000
		Colorios Q Donofito Total	52980	Fringe Benefits Chargeback	4,472
		Salaries & Benefits Total	53060	Contracted Services	<b>59,472</b> 11,000
		Current Operating	53110	Overnight Travel	2,000
			53130	Same Day Travel	300
			53150	Non-Capital Supplies and Materials	50,000
			53170	Technical Training	200
			53210	Printing, Binding & Publications	3,000
			53230	Memberships	165
			53640	Special Events	3,000
4405 7		Current Operating Total			69,665
<b>1405 Total</b> 1406	Youth Programs	Salaries & Benefits	52130	PT Noncredit Instruction Sup Cont	<b>129,137</b> 70,000
1400	Toutil Flograms	Salaries & Belletits	52160	PT Temp. Hourly	22,660
			52980	Fringe Benefits Chargeback	7,533
		Salaries & Benefits Total	32300	ringe benefits enargeback	100,193
		Current Operating	53060	Contracted Services	36,000
			53150	Non-Capital Supplies and Materials	4,500
			53170	Technical Training	200
			53210	Printing, Binding & Publications	1,000
4.40C Tabel		Current Operating Total			41,700
<b>1406 Total</b> 1407	Business Workshops/Seminars	Salaries & Benefits	52130	PT Noncredit Instruction Sup Cont	<b>141,893</b> 103,000
1407	business workshops/seminars	Salaries & Belletits	52980	Fringe Benefits Chargeback	8,374
		Salaries & Benefits Total	32300	Timbe benefits chargeback	111,374
		Current Operating	53060	Contracted Services	86,000
		, ,	53110	Overnight Travel	1,500
			53130	Same Day Travel	1,700
			53150	Non-Capital Supplies and Materials	59,500
			53161	Computer Software & Licenses	400
			53210	Printing, Binding & Publications	7,500
			53230	Memberships	1,100 30
		<b>Current Operating Total</b>	53640	Special Events	1 <b>57,730</b>
1407 Total		Carrent Operating rotal			269,104
1409	Microcomputer Training	Salaries & Benefits	52130	PT Noncredit Instruction Sup Cont	205,000
	,		52980	Fringe Benefits Chargeback	16,667
		Salaries & Benefits Total		- <del>-</del>	221,667
		Current Operating	53060	Contracted Services	260,000
			53110	Overnight Travel	5,000
			53130	Same Day Travel	3,000
			53150	Non-Capital Supplies and Materials	120,000
			53161 53210	Computer Software & Licenses Printing, Binding & Publications	3,200 7,500
			53210	Memberships	10,000
			53640	Special Events	17,000
		<b>Current Operating Total</b>	23040	-p-30.0. = 100	425,700
1409 Total					647,367
1410	CC Programming - Box Office	Current Operating	53060	Contracted Services	75,000
			53110	Overnight Travel	3,000
			53150	Non-Capital Supplies and Materials	1,300
1410 7		Current Operating Total			79,300
1410 Total					79,300

		ADULT SUPPLEMENTARY EDUC	ATTOTTTOTT		Adopted
	0.000				Adopted
Org Code 1412	Organization Description Health & Human Services	Account Type Salaries & Benefits	Account 52130	Account Description PT Noncredit Instruction Sup Cont	Budget 110,000
1412	Health & Huillan Services	Salaries & Belletits	52130	Fringe Benefits Chargeback	8,943
		Salaries & Benefits Total	32300	Tringe benefits chargeback	118,943
		Current Operating	53060	Contracted Services	16,600
			53110	Overnight Travel	3,400
			53130	Same Day Travel	1,000
			53150	Non-Capital Supplies and Materials	12,000
			53170	Technical Training	1,000
			53210	Printing, Binding & Publications	2,500
			53230 53640	Memberships Special Events	3,000 3,500
		<b>Current Operating Total</b>	33040	Special Events	<b>43,000</b>
1412 Total		current operating rotar			161,943
1413	Personal Enrichment	Salaries & Benefits	52130	PT Noncredit Instruction Sup Cont	100,000
			52980	Fringe Benefits Chargeback	8,130
		Salaries & Benefits Total			108,130
		Current Operating	53060	Contracted Services	35,000
			53110	Overnight Travel	2,000
			53150	Non-Capital Supplies and Materials	4,000
			53170 53210	Technical Training Printing, Binding & Publications	200 3,000
		<b>Current Operating Total</b>	33210	Filliting, billuling & Fublications	44,200
1413 Total		current operating rotar			152,330
1414	Developing Programs	Salaries & Benefits	52130	PT Noncredit Instruction Sup Cont	325,241
	, 5 5		52160	PT Temp. Hourly	18,587
			52170	Temporary Office Aides	44,837
			52180	Overtime	2,016
			52190	Other Supplemental Compensation	4,448
		Salaries & Benefits Total	52980	Fringe Benefits Chargeback	31,960
		Current Operating	53060	Contracted Services	<b>427,089</b> 772,261
		current operating	53110	Overnight Travel	43,718
			53130	Same Day Travel	42,683
			53150	Non-Capital Supplies and Materials	202,126
			53161	Computer Software & Licenses	38,000
			53210	Printing, Binding & Publications	6,270
			53220	Advertising and Promotions	15,000
			53230	Memberships	551
			53610 53640	Rentals and Leases	2,400
		Current Operating Total	55040	Special Events	20,417 <b>1,143,426</b>
1414 Total		current Operating Total			1,570,515
1415	Police Training	Current Operating	53060	Contracted Services	20,000
	J	. 3	53110	Overnight Travel	1,000
			53150	Non-Capital Supplies and Materials	1,000
			53210	Printing, Binding & Publications	500
			53230	Memberships	500
141F Total		Current Operating Total			23,000
<b>1415 Total</b> 1416	Continuing Education	Salaries & Benefits	52130	PT Noncredit Instruction Sup Cont	<b>23,000</b> 3,000
1410	Continuing Education	Jaiai ies & Deliellts	52130	Fringe Benefits Chargeback	3,000 244
		Salaries & Benefits Total	22300	go _cc.no chargeback	3,244
		Current Operating	53060	Contracted Services	600
			53110	Overnight Travel	4,150
			53130	Same Day Travel	2,300
			53161	Computer Software & Licenses	120
141C T-+-!		Current Operating Total			7,170
<b>1416 Total</b> 1439	CE - NARS	Salaries & Benefits	52120	PT Noncredit Instruction Sun Cont	<b>10,414</b>
1439	CL - IVANO	Salaries & Deriellis	52130 52980	PT Noncredit Instruction Sup Cont Fringe Benefits Chargeback	28,730 2,336
		Salaries & Benefits Total	32300	Thise beliefits chargeback	<b>31,066</b>
		Current Operating	53060	Contracted Services	151,760
		F 2. a0	53110	Overnight Travel	15,525
			53210	Printing, Binding & Publications	10,150
		<b>Current Operating Total</b>			177,435
1439 Total			F6.453	5-11 P. 1	208,501
1440	Supply Chain and Logistics	Salaries & Benefits	52130	PT Noncredit Instruction Sup Cont	130,000
		Salaries & Benefits Total	52980	Fringe Benefits Chargeback	10,569
		Jaianes & Denents roldi			140,569

		ADULT SUPPLEMENTARY EDUC	LATION FUNI	D 0001	Adouted
Ora Codo	Organization Description	Account Type	Account	Account Description	Adopted
Org Code	Organization Description	Account Type Current Operating	Account 53060	Account Description Contracted Services	Budget 80,000
		carrent operating	53110	Overnight Travel	2,600
			53130	Same Day Travel	450
			53150	Non-Capital Supplies and Materials	20,000
			53210	Printing, Binding & Publications	1,200
		Current Operating Total	53230	Memberships	1,500
1440 Total		Current Operating Total			105,750 246,319
1441	CC Sales and Marketing	Current Operating	53060	Contracted Services	875,000
		5 5 5 6 5 5 6	53110	Overnight Travel	13,000
			53130	Same Day Travel	500
			53150	Non-Capital Supplies and Materials	7,500
			53210	Printing, Binding & Publications	90,000
			53220 53230	Advertising and Promotions Memberships	292,500 2,995
			53640	Special Events	7,500
			55610	Income Tax	2,000
		<b>Current Operating Total</b>			1,290,995
1441 Total					1,290,995
1442	CC Operations	Salaries & Benefits	52181	Overtime Charge-backs	51,500
		Salaries & Benefits Total	E2110	Overnight Travel	<b>51,500</b>
		Current Operating	53110 53130	Overnight Travel Same Day Travel	5,000 500
			53150	Non-Capital Supplies and Materials	101,065
			53230	Memberships	13,000
			53610	Rentals and Leases	35,000
		Current Operating Total			154,565
		Capital Items	54050	Furniture and Equipment	142,020
1442 Total		Capital Items Total			142,020
1442 Total	CC Art Education	Current Operating	53060	Contracted Services	<b>348,085</b> 70,000
1445	Ce Art Education	current operating	53110	Overnight Travel	5,000
			53130	Same Day Travel	1,500
			53150	Non-Capital Supplies and Materials	300
			53210	Printing, Binding & Publications	300
			53230	Memberships	150
		<b>Current Operating Total</b>	53640	Special Events	2,500 <b>79,750</b>
1443 Total		Current Operating Total			79,750
1465	Marketing	Current Operating	53110	Overnight Travel	2,000
	ŭ	, ,	53130	Same Day Travel	200
			53150	Non-Capital Supplies and Materials	500
			53210	Printing, Binding & Publications	50,000
			53220 53640	Advertising and Promotions	35,000
			53650	Special Events Postage	500 25,000
		<b>Current Operating Total</b>	33030	rostage	113,200
1465 Total					113,200
1488	Sports Clinics	Salaries & Benefits	52130	PT Noncredit Instruction Sup Cont	50,000
			52160	PT Temp. Hourly	15,450
		Salaries & Benefits Total	52980	Fringe Benefits Chargeback	5,321
		Current Operating	53020	Event Officials	<b>70,771</b> 2,000
		carrent Operating	53060	Contracted Services	1,000
			53150	Non-Capital Supplies and Materials	10,000
			53640	Special Events	1,000
		Current Operating Total			14,000
1488 Total	Marcal Aut Edwart's	Calarias & David Cla	F2420	DT None and distance of the Control	84,771
1489	Visual Art Education	Salaries & Benefits	52130	PT Noncredit Instruction Sup Cont	9,600 780
		Salaries & Benefits Total	52980	Fringe Benefits Chargeback	10,380
		Current Operating	53150	Non-Capital Supplies and Materials	2,850
		Current Operating Total	55150	Sap.ta. Sapplies and Materials	2,850
1489 Total					13,230
1493	Emergency Medical Science-CE	Salaries & Benefits	52130	PT Noncredit Instruction Sup Cont	16,000
		Caladas O Design	52980	Fringe Benefits Chargeback	1,301
		Salaries & Benefits Total	53060	Contracted Services	<b>17,301</b>
		Current Operating	22000	Contracted Services	30,000

		ADULT SUPPLEMENTARY EDUC	AHONTON		Adopted
Org Code	Organization Description	Account Type	Account 53150	Account Description Non-Capital Supplies and Materials	Adopted Budget 4,000
		<b>Current Operating Total</b>	22120	Non-Capital Supplies and Materials	34,000
1493 Total		carrent operating rotar			51,301
1494	Fire Science-CE	Salaries & Benefits	52130 52980	PT Noncredit Instruction Sup Cont Fringe Benefits Chargeback	10,500 854
		Salaries & Benefits Total Current Operating	53150	Non-Capital Supplies and Materials	<b>11,354</b> 2,000
		Current Operating Total	53230	Memberships	5,000 <b>7,000</b>
1494 Total		carrent operating rotal			18,354
4612	AVP Continuing Education	Salaries & Benefits	52010	FT Reg. Salaried	87,394
			52150	PT Reg. Hourly	75,794
			52410	Communication Stipend	360
		Salaries & Benefits Total	52980	Fringe Benefits Chargeback	41,263 <b>204,812</b>
		Current Operating	53060	Contracted Services	7,500
		carrent operating	53110	Overnight Travel	6,000
			53130	Same Day Travel	1,000
			53150	Non-Capital Supplies and Materials	5,000
			53210	Printing, Binding & Publications	1,000
			53230 53640	Memberships Special Events	4,000 4,200
		<b>Current Operating Total</b>	33040	Special Events	<b>28,700</b>
4612 Total					233,512
4613	Dean, Continuing Education	Salaries & Benefits	52010	FT Reg. Salaried	859,639
			52180	Overtime	2,060
			52410 52980	Communication Stipend Fringe Benefits Chargeback	3,600 310,248
		Salaries & Benefits Total	32360	Tringe benefits chargeback	1,175,547
		Current Operating	53110	Overnight Travel	2,500
			53130	Same Day Travel	500
			53150	Non-Capital Supplies and Materials	3,500
			53230	Memberships	3,700
		<b>Current Operating Total</b>	53270	Bad Debt Expense	5,000 <b>15,200</b>
4613 Total		current operating rotar			1,190,747
4638	Continuing Education Operations	Salaries & Benefits	52160	PT Temp. Hourly	8,240
			52980	Fringe Benefits Chargeback	670
		Salaries & Benefits Total	53060	Contracted Services	<b>8,910</b>
		Current Operating	53110	Overnight Travel	6,000 6,000
			53110	Same Day Travel	500
			53150	Non-Capital Supplies and Materials	1,500
			53161	Computer Software & Licenses	12,000
		6 6 7.1.1	53230	Memberships	200
4638 Total		Current Operating Total			26,200 35,110
4707	Benchmarking/Market Research	Salaries & Benefits	52010	FT Reg. Salaried	257,138
	J,		52980	Fringe Benefits Chargeback	92,415
		Salaries & Benefits Total			349,553
		Current Operating	53060	Contracted Services	3,500
			53110 53130	Overnight Travel Same Day Travel	25,000 1,500
			53150	Non-Capital Supplies and Materials	3,000
			53210	Printing, Binding & Publications	2,000
			53220	Advertising and Promotions	11,000
			53230	Memberships	1,000
			53640	Special Events	20,600
		<b>Current Operating Total</b>	55610	Income Tax	6,000 <b>73,600</b>
4707 Total		Carrent Operating rotal			423,153
6707	Continuing Education Marketing	Current Operating	53210	Printing, Binding & Publications	300,000
	Ů	<b>Current Operating Total</b>			300,000
6707 Total					300,000
<b>Grand Tota</b>					8,025,868

			FY 2018-19	FY 2019-20		
	Account	Account	Adopted	Adopted	Increase/	%
Account Type	Code	Description	Budget	Budget	Decrease	Change
Salaries & Benefits	52010	FT Reg. Salaried	1,017,957	1,204,171	186,214	18.3%
	52130	PT Noncredit Instruction Sup Cont	1,339,798	1,361,071	21,273	1.6%
	52150	PT Reg. Hourly	56,364	75,794	19,430	34.5%
	52160	PT Temp. Hourly	81,985	64,937	-17,048	-20.8%
	52170	Temporary Office Aides	43,531	44,837	1,306	3.0%
	52180	Overtime	4,017	4,076	59	1.5%
	52181	Overtime Charge-backs	0	51,500	51,500	100.0%
	52190	Other Supplemental Compensation	4,448	4,448	0	0.0%
	52410	Communication Stipend	3,240	3,960	720	22.2%
	52980	Fringe Benefits Chargeback	508,105	563,868	55,763	11.0%
Salaries & Benefits	Total		3,059,444	3,378,662	319,218	10.4%
<b>Current Operating</b>	53020	Event Officials	500	2,000	1,500	300.0%
	53060	Contracted Services	2,713,775	2,537,221	-176,554	-6.5%
	53110	Overnight Travel	177,668	151,593	-26,075	-14.7%
	53130	Same Day Travel	67,783	58,133	-9,650	-14.2%
	53150	Non-Capital Supplies and Materials	564,351	621,641	57,290	10.2%
	53160	Computer Software	51,903	0	-51,903	-100.0%
	53161	Computer Software & Licenses	0	53,720	53,720	100.0%
	53170	Technical Training	3,000	2,100	-900	-30.0%
	53210	Printing, Binding & Publications	481,070	488,920	7,850	1.6%
	53220	Advertising and Promotions	286,000	353,500	67,500	23.6%
	53230	Memberships	38,265	47,161	8,896	23.2%
	53270	Bad Debt Expense	5,000	5,000	0	0.0%
	53610	Rentals and Leases	62,600	37,400	-25,200	-40.3%
	53620	Repairs and Maintenance	3,000	10,050	7,050	235.0%
	53640	Special Events	82,767	80,247	-2,520	-3.0%
	53650	Postage	40,126	25,000	-15,126	-37.7%
	55610	Income Tax	8,400	8,000	-400	-4.8%
<b>Current Operating 1</b>	Γotal		4,586,208	4,481,686	-104,522	-2.3%
Capital Items	54050	Furniture and Equipment	247,720	165,520	-82,200	-33.2%
<b>Capital Items Total</b>			247,720	165,520	-82,200	-33.2%
<b>Grand Total</b>			7,893,372	8,025,868	132,496	1.7%

## JOHNSON COUNTY COMMUNITY COLLEGE FY 2019-20 ADOPTED BUDGET BY ORG MOTORCYCLE DRIVER SAFETY FUND 0701

				<del>-</del>	
					Adopted
Org Code	Organization Description	Account Type	Account	Account Description	Budget
1404	Transportation-Continuing Ed	Salaries & Benefits	52130	PT Noncredit Instruction Sup Cont	63,900
			52980	Fringe Benefits Chargeback	5,195
		Salaries & Benefits Total			69,095
		Current Operating	53060	Contracted Services	400
			53130	Same Day Travel	100
			53150	Non-Capital Supplies and Materials	20,449
			53170	Technical Training	200
			53210	Printing, Binding & Publications	500
			53620	Repairs and Maintenance	8,500
			53640	Special Events	200
		<b>Current Operating Total</b>		·	30,349
1404 Total					99,444
1414	Developing Programs	Current Operating	53060	Contracted Services	10,486
		<b>Current Operating Total</b>			10,486
1414 Total					10,486
<b>Grand Tota</b>					109,930

## JOHNSON COUNTY COMMUNITY COLLEGE FY 2019-20 BUDGET BY ACCOUNT MOTORCYCLE DRIVER SAFETY FUND 0701

			FY 2018-19	FY 2019-20		
	Account	Account	Adopted	Adopted	Increase/	%
Account Type	Code	Description	Budget	Budget	Decrease	Change
Salaries & Benefits	52130	PT Noncredit Instruction Sup Cont	65,760	63,900	-1,860	-2.8%
	52980	Fringe Benefits Chargeback	5,491	5,195	-296	-5.4%
Salaries & Benefits	Total		71,251	69,095	-2,156	-3.0%
Current Operating	53060	Contracted Services	11,392	10,886	-506	-4.4%
	53130	Same Day Travel	50	100	50	100.0%
	53150	Non-Capital Supplies and Materials	18,000	20,449	2,449	13.6%
	53170	Technical Training	300	200	-100	-33.3%
	53210	Printing, Binding & Publications	2,000	500	-1,500	-75.0%
	53620	Repairs and Maintenance	7,500	8,500	1,000	13.3%
	53640	Special Events	300	200	-100	-33.3%
<b>Current Operating 1</b>	<b>Total</b>		39,542	40,835	1,293	3.3%
<b>Grand Total</b>			110,793	109,930	-863	-0.8%

## JOHNSON COUNTY COMMUNITY COLLEGE FY 2019-20 ADOPTED BUDGET BY ORG TRUCK DRIVER TRAINING COURSE FUND 0501

					Adopted
Org Code	Organization Description	Account Type	Account	Account Description	Budget
1404	Transportation-Continuing Ed	Salaries & Benefits	52130	PT Noncredit Instruction Sup Cont	85,000
			52980	Fringe Benefits Chargeback	6,911
		Salaries & Benefits Total			91,911
		Current Operating	53110	Overnight Travel	2,000
			53130	Same Day Travel	2,000
			53150	Non-Capital Supplies and Materials	5,000
			53170	Technical Training	2,600
			53210	Printing, Binding & Publications	500
			53230	Memberships	400
			53350	Gasoline	20,000
			53610	Rentals and Leases	90,000
			53620	Repairs and Maintenance	3,000
		Current Operating Total			125,500
1404 Total					217,411
1414	Developing Programs	Salaries & Benefits	52130	PT Noncredit Instruction Sup Cont	187,157
			52980	Fringe Benefits Chargeback	15,216
		Salaries & Benefits Total			202,373
		Current Operating	53060	Contracted Services	189,075
			53610	Rentals and Leases	189,325
		Current Operating Total			378,400
1414 Total					580,773
<b>Grand Tota</b>					798,183

## JOHNSON COUNTY COMMUNITY COLLEGE FY 2019-20 BUDGET BY ACCOUNT TRUCK DRIVER TRAINING COURSE FUND 0501

			FY 2018-19	FY 2019-20	. ,	٠,
	Account	Account	Adopted	Adopted	Increase/	%
Account Type	Code	Description	Budget	Budget	Decrease	Change
Salaries & Benefits	52130	PT Noncredit Instruction Sup Cont	269,857	272,157	2,300	0.9%
	52160	PT Temp. Hourly	6,180	0	-6,180	-100.0%
	52980	Fringe Benefits Chargeback	23,049	22,126	-923	-4.0%
Salaries & Benefits	Total		299,086	294,283	-4,803	-1.6%
<b>Current Operating</b>	53050	Insurance, Property/Casualty/Other	11,000	0	-11,000	-100.0%
	53060	Contracted Services	249,075	189,075	-60,000	-24.1%
	53110		1,500	2,000	500	33.3%
	53130	Same Day Travel	2,000	2,000	0	0.0%
	53150	Non-Capital Supplies and Materials	22,000	5,000	-17,000	-77.3%
	53170	Technical Training	2,000	2,600	600	30.0%
	53210	Printing, Binding & Publications	1,000	500	-500	-50.0%
	53230	Memberships	500	400	-100	-20.0%
	53350	Gasoline	10,000	20,000	10,000	100.0%
	53610	Rentals and Leases	275,491	279,325	3,834	1.4%
	53620	Repairs and Maintenance	10,000	3,000	-7,000	-70.0%
	53640	Special Events	750	0	-750	-100.0%
<b>Current Operating 1</b>	<b>Total</b>		585,316	503,900	-81,416	-13.9%
<b>Grand Total</b>			884,402	798,183	-86,219	-9.7%

## JOHNSON COUNTY COMMUNITY COLLEGE FY 2019-20 ADOPTED BUDGET BY ORG AUXILIARY ENTERPRISE FUND 1302

		AUXILIARY ENTERPRISE	LOIND 1302		Adopted
Org Code	Organization Description	Account Type	Account	Account Description	Budget
1205	Hospitality Management	Current Operating	53150	Non-Capital Supplies and Materials	5,000
	. , ,	<b>Current Operating Total</b>			5,000
1205 Total	Deinting	Commant On a ratio	F2620	Densins and Maintenance	5,000
4304	Printing	Current Operating  Current Operating Total	53620	Repairs and Maintenance	250,000 <b>250,000</b>
4304 Total		current operating rotal			250,000
9101	Dining Services	Salaries & Benefits	52010	FT Reg. Salaried	245,535
			52030	FT Reg. Hourly	671,020
			52150 52160	PT Reg. Hourly PT Temp. Hourly	343,852 292,263
			52180	Overtime	20,600
			52410	Communication Stipend	648
			52980	Fringe Benefits Chargeback	509,823
		Caladas O Bassilla Talal	52011	PT Reg. Salaried	20,198
		Salaries & Benefits Total Cost of Sales	51520	Cost of Sales-Fruit/Vegetables	<b>2,103,938</b> 90,000
		Cost of Sales	51530	Cost of Sales-Pruity Vegetables  Cost of Sales-Beverage	110,000
			51540	Cost of Sales-Other Groceries	500,000
			51550	Cost of Sales-Dairy	55,000
		0 . (0 ! = . !	51560	Cost of Sales-Bakery	15,000
		Cost of Sales Total	53060	Contracted Services	<b>770,000</b> 100,000
		Current Operating	53110	Overnight Travel	15,000
			53130	Same Day Travel	1,500
			53150	Non-Capital Supplies and Materials	170,000
			53210	Printing, Binding & Publications	2,500
			53220 53230	Advertising and Promotions Memberships	10,000 500
			53270	Bad Debt Expense	3,000
			53610	Rentals and Leases	35,000
			53620	Repairs and Maintenance	45,000
			55510	Other Tax Assessments	6,000
			55610 53245	Income Tax Meal Share Expense	5,000 30,000
		<b>Current Operating Total</b>	33243	iviedi Sildi e Experise	<b>423,500</b>
		Capital Items	54050	Furniture and Equipment	64,822
0404 =		Capital Items Total			64,822
<b>9101 Total</b> 9102	Vending	Salaries & Benefits	52010	FT Reg. Salaried	<b>3,362,260</b> 9,968
3102	vending	Salaries & Bellents	52030	FT Reg. Hourly	4,408
			52410	Communication Stipend	36
			52980	Fringe Benefits Chargeback	5,900
9102 Total		Salaries & Benefits Total			20,312 20,312
9103	Bookstore	Salaries & Benefits	52010	FT Reg. Salaried	205,341
3200	200.0000		52030	FT Reg. Hourly	281,650
			52150	PT Reg. Hourly	411,155
			52160	PT Temp. Hourly	133,900
			52180 52181	Overtime Overtime Charge-backs	15,450 11,330
			52410	Communication Stipend	540
			52980	Fringe Benefits Chargeback	284,906
		Salaries & Benefits Total			1,344,272
		Cost of Sales	51710 51730	Cost of Sales-New Books	2,500,000
			51730 51740	Cost of Sales-Trade Books Cost of Sales-Class	8,000 350,000
			51750	Cost of Sales-Class Cost of Sales-Soft Goods	115,000
			51760	Cost of Sales-Miscellaneous	33,000
			51770	Cost of Sales-Electronics	215,000
			51790 51715	Cost of Sales-Day 1 Access	25,000 800,000
		Cost of Sales Total	31/13	Cost of Sales-Day 1 Access	<b>4,046,000</b>
		Current Operating	53060	Contracted Services	30,000
		, 0	53110	Overnight Travel	10,000
			53130	Same Day Travel	2,000
			53150 53161	Non-Capital Supplies and Materials Computer Software & Licenses	25,000 30,000
			532101	Printing, Binding & Publications	8,000
			53220	Advertising and Promotions	12,000

## JOHNSON COUNTY COMMUNITY COLLEGE FY 2019-20 ADOPTED BUDGET BY ORG AUXILIARY ENTERPRISE FUND 1302

		AUXILIARY ENTERPRISE	LOIND T205		0 de ete de
Ora Codo	Organization Description	Account Trees	Account	Account Description	Adopted
Org Code	Organization Description	Account Type	Account	Account Description	Budget
			53230	Memberships	5,000
			53270	Bad Debt Expense	40,000
			53620	Repairs and Maintenance	2,000
			53630	Freight	60,000
			53640	Special Events	1,000
		<b>Current Operating Total</b>			225,000
9103 Total					5,615,272
9104	Child Development Center	Salaries & Benefits	52030	FT Reg. Hourly	655,402
			52150	PT Reg. Hourly	466,062
			52160	PT Temp. Hourly	58,880
			52180	Overtime	1,061
			52980	Fringe Benefits Chargeback	407,293
		Salaries & Benefits Total			1,588,698
		Cost of Sales	51910	Cost of Sales-Food	58,000
		Cost of Sales Total			58,000
		Current Operating	53060	Contracted Services	4,000
			53110	Overnight Travel	5,200
			53130	Same Day Travel	800
			53150	Non-Capital Supplies and Materials	62,700
			53161	Computer Software & Licenses	2,600
			53170	Technical Training	500
			53210	Printing, Binding & Publications	1,500
			53210	Memberships	1,500 752
					752 775
			53231	Accreditation Expenses	-
			53270	Bad Debt Expense	2,500
			53640	Special Events	5,000
		<b>Current Operating Total</b>			86,327
9104 Total					1,733,025
9105	Auto Technology Project	Current Operating	53150	Non-Capital Supplies and Materials	2,000
		Current Operating Total			2,000
9105 Total					2,000
9109	Concessions & Special Events	Cost of Sales	51650	Cost of Sales-Cold Bev-Frozen	6,000
			51660	Cost of Sales-Food Snacks	5,000
		Cost of Sales Total			11,000
		Current Operating	53150	Non-Capital Supplies and Materials	9,000
		Current Operating Total			9,000
9109 Total					20,000
9110	Cosmetology Products for Resale	Cost of Sales	51810	Cost of Sales-Cosmetology Products	20,000
		Cost of Sales Total			20,000
		Current Operating	53150	Non-Capital Supplies and Materials	3,000
		Current Operating Total	33130	Tron capital supplies and materials	3,000
9110 Total		current Operating Total			23,000
9111	The Market	Salaries & Benefits	52010	FT Reg. Salaried	21,393
9111	THE Warket	Salaries & Bellents	52010		
				FT Reg. Hourly	57,050
			52160	PT Temp. Hourly	51,500
			52180	Overtime	1,545
			52980	Fringe Benefits Chargeback	41,707
		Salaries & Benefits Total	F4.0=0	0 . (0 . 0	173,195
		Cost of Sales	51650	Cost of Sales-Cold Bev-Frozen	23,000
			51660	Cost of Sales-Food Snacks	45,000
			51610	Cost of Sales-Hot Food	43,000
			51630	Cost of Sales-Hot Beverage	50,000
			51640	Cost of Sales-Bottled Cold	40,000
		Cost of Sales Total			201,000
		Current Operating	53060	Contracted Services	400
		. 5	53150	Non-Capital Supplies and Materials	2,000
			53210	Printing, Binding & Publications	500
			53220	Advertising and Promotions	2,500
			53620	Repairs and Maintenance	3,000
		<b>Current Operating Total</b>	<b></b>	1	8,400
9111 Total		and a person of the second second			382,595
9112	Coffee Bars	Salaries & Benefits	52010	FT Reg. Salaried	27,944
J112	Conce build	Salaries & Deficills	52010	FT Reg. Hourly	69,832
			52150	PT Reg. Hourly	96,005
					,
			52160	PT Temp. Hourly	70,040
			52180	Overtime	1,545
		0.1 0.5	52980	Fringe Benefits Chargeback	64,570
		Salaries & Benefits Total	F	0 . (0	329,935
		Cost of Sales	51910	Cost of Sales-Food	39,000

## JOHNSON COUNTY COMMUNITY COLLEGE FY 2019-20 ADOPTED BUDGET BY ORG AUXILIARY ENTERPRISE FUND 1302

		AOXILIANT ENTERNINGE			Adopted
Org Code	Organization Description	Account Type	Account	Account Description	Budget
			51920	Cost of Sales-Hot Beverage	67,000
			51930	Cost of Sales-Cold Beverage	21,000
			51940	Cost of Sales-Miscellaneous	1,200
		Cost of Sales Total			128,200
		Current Operating	53060	Contracted Services	3,500
			53150	Non-Capital Supplies and Materials	19,000
			53210	Printing, Binding & Publications	600
			53220	Advertising and Promotions	600
			53620	Repairs and Maintenance	3,500
			55510	Other Tax Assessments	600
		Current Operating Total	E 40E0		27,800
		Capital Items	54050	Furniture and Equipment	10,250
0442 Tatal		Capital Items Total			10,250
<b>9112 Total</b> 9113	Dontal Hygiana Bradusts for Basala	Cost of Sales	E1012	Cost of Colos Dontal Hygiana Brad	496,185
9113	Dental Hygiene Products for Resale		51812	Cost of Sales-Dental Hygiene Prod	2,000
9113 Total		Cost of Sales Total			2,000 2,000
9114	Pastry/Baking Store	Current Operating	53150	Non-Capital Supplies and Materials	50,000
9114	rasti y/ baking Store	Current Operating Total	33130	Non-Capital Supplies and Materials	<b>50,000</b>
9114 Total		current operating rotal			50,000
9114 Total	HVAC Auxiliary Account	Current Operating	53150	Non-Capital Supplies and Materials	2,000
3110	to riaminary ricodulit	Current Operating Total	55150	Supreal Supplies and Materials	<b>2,000</b>
9116 Total		carrent operating rotal			2,000
9117	Cafe Tempo	Salaries & Benefits	52010	FT Reg. Salaried	17,389
	<b>,</b>		52030	FT Reg. Hourly	58,760
			52150	PT Reg. Hourly	33,382
			52160	PT Temp. Hourly	16,738
			52180	Overtime	3,090
			52410	Communication Stipend	36
			52980	Fringe Benefits Chargeback	42,632
		Salaries & Benefits Total			172,027
		Cost of Sales	51520	Cost of Sales-Fruit/Vegetables	13,000
			51530	Cost of Sales-Beverage	18,000
			51540	Cost of Sales-Other Groceries	40,000
			51550	Cost of Sales-Dairy	9,000
			51560	Cost of Sales-Bakery	3,000
		Cost of Sales Total	F2000	Control of Control	83,000
		Current Operating	53060	Contracted Services	500
			53150	Non-Capital Supplies and Materials	15,000
			53210 53610	Printing, Binding & Publications Rentals and Leases	1,500 5,000
			53610	Rentals and Leases Repairs and Maintenance	5,000 6,000
			55510	Other Tax Assessments	325
		<b>Current Operating Total</b>	22210	Other ray Assessments	28,325
9117 Total		carrent operating rotal			283,352
9118	Campus Farm	Current Operating	53150	Non-Capital Supplies and Materials	10,000
			53230	Memberships	300
			53620	Repairs and Maintenance	2,000
		<b>Current Operating Total</b>		•	12,300
9118 Total					12,300
9150	Auxiliary Services	Current Operating	53060	Contracted Services	50,000
			53110	Overnight Travel	3,000
			53230	Memberships	1,100
			53640	Special Events	2,000
		Current Operating Total			56,100
9150 Total					56,100
9151	Auxiliary Construction	Current Operating	53060	Contracted Services	5,000
		6	53150	Non-Capital Supplies and Materials	5,000
		Current Operating Total	E 4000	Landler and a second	10,000
		Capital Items	54090	Land Improvements	25,000
0151 7-4-1		Capital Items Total			25,000
9151 Total Grand Total					35,000
Graffu Total					12,350,401

## JOHNSON COUNTY COMMUNITY COLLEGE FY 2019-20 BUDGET BY ACCOUNT AUXILIARY ENTERPRISE FUND 1302

			FY 2018-19	FY 2019-20		
	Account	Account	Adopted	Adopted	Increase/	%
Account Type	Code	Description	Budget	Budget	Decrease	Change
Salaries & Benefits	52010	FT Reg. Salaried	520,363	527,569	7,206	1.4%
Salaries & Belleties	52030	FT Reg. Hourly	1,842,264	1,798,123	-44,141	-2.4%
	52150	PT Reg. Hourly	1,311,455	1,350,455	39,000	3.0%
	52160	PT Temp. Hourly	516,545	623,320	106,775	20.7%
	52180	Overtime	53,560	43,291	-10,269	-19.2%
	52181	Overtime Charge-backs	12,875	11,330	-1,545	-12.0%
	52410	Communication Stipend	1,260	1,260	0	0.0%
	52980	Fringe Benefits Chargeback	1,410,620	1,356,830	-53,789	-3.8%
	52011	PT Reg. Salaried	0	20,198	20,198	100.0%
Salaries & Benefits			5,668,941	5,732,377	63,435	1.1%
Cost of Sales	51520	Cost of Sales-Fruit/Vegetables	105,000	103,000	-2,000	-1.9%
	51530	Cost of Sales-Beverage	130,000	128,000	-2,000	-1.5%
	51540	Cost of Sales-Other Groceries	540,000	540,000	0	0.0%
	51550	Cost of Sales-Dairy	75,000	64,000	-11,000	-14.7%
	51560	Cost of Sales-Bakery	18,000	18,000	0	0.0%
	51650	Cost of Sales-Cold Bev-Frozen	4,500	29,000	24,500	544.4%
	51710	Cost of Sales-New Books	3,500,000	2,500,000	-1,000,000	-28.6%
	51730	Cost of Sales-Trade Books	6,000	8,000	2,000	33.3%
	51740	Cost of Sales-Class	340,000	350,000	10,000	2.9%
	51750	Cost of Sales-Soft Goods	100,000	115,000	15,000	15.0%
	51760	Cost of Sales-Miscellaneous	80,000	33,000	-47,000	-58.8%
	51770	Cost of Sales-Electronics	230,000	215,000	-15,000	-6.5%
	51790	Cost of Sales-Cards & Gifts	30,000	25,000	-5,000	-16.7%
	51810	Cost of Sales-Cosmetology Products	20,000	20,000	0	0.0%
	51812	Cost of Sales-Dental Hygiene Prod	5,000	2,000	-3,000	-60.0%
	51910	Cost of Sales-Food	193,000	97,000	-96,000	-49.7%
	51920	Cost of Sales-Hot Beverage	105,200	67,000	-38,200	-36.3%
	51930	Cost of Sales-Cold Beverage	155,000	21,000	-134,000	-86.5%
	51940	Cost of Sales-Miscellaneous	500	1,200	700	140.0%
	51660	Cost of Sales-Food Snacks	3,500	50,000	46,500	1328.6%
	51715	Cost of Sales-Day 1 Access	125,000	800,000	675,000	540.0%
	51610	Cost of Sales-Hot Food	0	43,000	43,000	100.0%
	51630	Cost of Sales-Hot Beverage	0	50,000	50,000	100.0%
	51640	Cost of Sales-Bottled Cold	0	40,000	40,000	100.0%
<b>Cost of Sales Total</b>			5,765,700	5,319,200	-446,500	-7.7%
Current Operating	53060	Contracted Services	192,000	193,400	1,400	0.7%
	53110	Overnight Travel	28,200	33,200	5,000	17.7%
	53130	Same Day Travel	2,100	4,300	2,200	104.8%
	53150	Non-Capital Supplies and Materials	376,500	379,700	3,200	0.8%
	53160	Computer Software	11,000	0	-11,000	-100.0%
	53161	Computer Software & Licenses	32,500	32,600	100	0.3%
	53170	Technical Training	1,300	500	-800	-61.5%
	53210	Printing, Binding & Publications	16,000	14,600	-1,400	-8.8%
	53220	Advertising and Promotions	18,000	25,100	7,100	39.4%
	53230	Memberships	6,452	7,652	1,200	18.6%
	53231	Accreditation Expenses	2,325	775	-1,550	-66.7%
	53270	Bad Debt Expense	55,500	45,500	-10,000	-18.0%
	552,0	= = = = = = = = = = = = = = = = = = =	33,300	.5,500	20,000	20.070

## JOHNSON COUNTY COMMUNITY COLLEGE FY 2019-20 BUDGET BY ACCOUNT AUXILIARY ENTERPRISE FUND 1302

			FY 2018-19	FY 2019-20		
	Account	Account	Adopted	Adopted	Increase/	%
Account Type	Code	Description	Budget	Budget	Decrease	Change
	53610	Rentals and Leases	41,000	40,000	-1,000	-2.4%
	53620	Repairs and Maintenance	316,500	311,500	-5,000	-1.6%
	53630	Freight	50,000	60,000	10,000	20.0%
	53640	Special Events	8,000	8,000	0	0.0%
	55510	Other Tax Assessments	7,025	6,925	-100	-1.4%
	55610	Income Tax	7,000	5,000	-2,000	-28.6%
	53245	Meal Share Expense	0	30,000	30,000	100.0%
<b>Current Operating</b>	Total		1,171,402	1,198,752	27,350	2.3%
Capital Items	54050	Furniture and Equipment	48,755	75,072	26,317	54.0%
	54080	<b>Building Improvements</b>	500,000	0	-500,000	-100.0%
	54090	Land Improvements	25,000	25,000	0	0.0%
<b>Capital Items Total</b>			573,755	100,072	-473,683	-82.6%
<b>Grand Total</b>			13,179,798	12,350,401	-829,398	-6.3%

## JOHNSON COUNTY COMMUNITY COLLEGE FY 2019-20 ADOPTED BUDGET BY ORG STUDENT ACTIVITY FUND 0101

		STUDENT ACTIVITY	FOND 0101		
					Adopted
Org Code	Organization Description	Account Type	Account	Account Description	Budget
5201	Student Activities	Salaries & Benefits	52160	PT Temp. Hourly	95,420
		Salaries & Benefits Total			95,420
		Current Operating	53060	Contracted Services	18,000
			53110	Overnight Travel	1,500
			53140	Team Travel	1,000
			53150	Non-Capital Supplies and Materials	16,000
			53210	Printing, Binding & Publications	1,200
			53610	Rentals and Leases	5,500
		Commant Operating Total	53640	Special Events	17,000
5201 Total		Current Operating Total			60,200 155,620
5201 Total	Campus Ledger	Salaries & Benefits	52190	Other Supplemental Compensation	90,000
3202	Campus Leugei	Salaries & Bellents	52980	Fringe Benefits Chargeback	7,317
		Salaries & Benefits Total	32300	Tringe benefits chargeback	97,317
		Current Operating	53110	Overnight Travel	500
			53130	Same Day Travel	300
			53140	Team Travel	11,300
			53150	Non-Capital Supplies and Materials	2,800
			53210	Printing, Binding & Publications	500
			53230	Memberships	310
			53640	Special Events	1,200
		<b>Current Operating Total</b>			16,910
5202 Total					114,227
5204	Student Life	Current Operating	53020	Event Officials	500
			53060	Contracted Services	25,000
			53140	Team Travel	97,000
			53145	Post Season Team Travel	120,000
			53150	Non-Capital Supplies and Materials	18,000
			53230	Memberships	200
		0 0 <del>T</del> .1.1	53640	Special Events	2,000
5204 Total		Current Operating Total			262,700 262,700
5204 Total	Graduation	Current Operating	53060	Contracted Services	600
3203	Graduation	Current Operating	53150	Non-Capital Supplies and Materials	9,000
			53610	Rentals and Leases	17,000
			53640	Special Events	9,800
		<b>Current Operating Total</b>			36,400
5205 Total		от органия			36,400
5206	Intramurals	Current Operating	53150	Non-Capital Supplies and Materials	300
		<b>Current Operating Total</b>			300
5206 Total					300
5209	Center for Student Involvement	Salaries & Benefits	52160	PT Temp. Hourly	152,372
		Salaries & Benefits Total			152,372
		Current Operating	53060	Contracted Services	2,000
			53110	Overnight Travel	2,000
			53130	Same Day Travel	200
			53140	Team Travel	4,000
			53150	Non-Capital Supplies and Materials	25,600
			53210	Printing, Binding & Publications	2,700
			53610	Rentals and Leases	1,000
		<b>Current Operating Total</b>	53640	Special Events	19,000 <b>56,500</b>
5209 Total		Current Operating rotal			208,872
5210	Student Senate	Current Operating	53140	Team Travel	5,000
3210	Student Senate	carrent operating	53150	Non-Capital Supplies and Materials	800
			53210	Printing, Binding & Publications	250
			53640	Special Events	40,000
		<b>Current Operating Total</b>	333.3		46,050
5210 Total					46,050
5211	Cheerleaders	Current Operating	53060	Contracted Services	3,000
		. 5	53140	Team Travel	15,000
			53150	Non-Capital Supplies and Materials	7,000
			53210	Printing, Binding & Publications	400
			53640	Special Events	200
		<b>Current Operating Total</b>			25,600
5211 Total					25,600
5215	Phi Theta Kappa	Current Operating	53110	Overnight Travel	1,100
			53140	Team Travel	5,800

## JOHNSON COUNTY COMMUNITY COLLEGE FY 2019-20 ADOPTED BUDGET BY ORG STUDENT ACTIVITY FUND 0101

		STODENT ACTIVITY	J.15 0101		0 doubed
					Adopted
Org Code	Organization Description	Account Type	Account	Account Description	Budget
		<b>Current Operating Total</b>	53640	Special Events	500 <b>7,400</b>
5215 Total		Current Operating Total			7,400 7,400
5216	Leadership Institute	Current Operating	53060	Contracted Services	500
3210	Leadership histicate	carrent operating	53140	Team Travel	600
			53150	Non-Capital Supplies and Materials	1,000
			53210	Printing, Binding & Publications	200
			53230	Memberships	2,000
			53640	Special Events	3,000
		Current Operating Total			7,300
5216 Total	Vasal Engandela Chaveana	Calarias Q Danafita	F2400	Other Considerated Consequentian	7,300
5217	Vocal Ensemble Showcase	Salaries & Benefits	52190 52980	Other Supplemental Compensation Fringe Benefits Chargeback	3,000 244
		Salaries & Benefits Total	32960	Fringe Benefit's Chargeback	3,244
		Current Operating	53060	Contracted Services	3,000
		carrent operating	53150	Non-Capital Supplies and Materials	3,000
		<b>Current Operating Total</b>	33233	The supplies and materials	6,000
5217 Total		·			9,244
5601	Athletic Training	Current Operating	53140	Team Travel	900
		Current Operating Total			900
5601 Total	Decele II	6	524.40	Transfer of	900
5602	Baseball	Current Operating Current Operating Total	53140	Team Travel	31,513
5602 Total		current Operating Total			31,513 31,513
5603	Men's Basketball	Current Operating	53140	Team Travel	32,237
3003	Well's Businessun	Current Operating Total	331.0	ream rraver	32,237
5603 Total					32,237
5604	Women's Basketball	Current Operating	53140	Team Travel	32,237
		<b>Current Operating Total</b>			32,237
5604 Total					32,237
5607	Men's Soccer	Current Operating	53140	Team Travel	20,863
5607 Total		Current Operating Total			20,863 20,863
5608	Women's Soccer	Current Operating	53140	Team Travel	21,793
3000	Women's Soccer	Current Operating Total	33140	ream maver	21,793
5608 Total					21,793
5609	Softball	Current Operating	53140	Team Travel	31,513
		<b>Current Operating Total</b>			31,513
5609 Total					31,513
5612	Volleyball	Current Operating	53140	Team Travel	26,257
5612 Total		Current Operating Total			26,257 26,257
E 704	Health Services	Current Operating	53060	Contracted Services	46.000
5/01	rieditii Sei vices	Current Operating Total	33000	Contracted Services	16,000 <b>16,000</b>
5701 Total		current operating rotal			16,000
8107	Student Activity Grants Account	Grants	56010	Grants	1,078,248
	·		56011	Incentive Grant	55,300
			56012	Supplemental Grant	40,000
			56013	Book Grant	20,000
			56014	Veteran's Grant	39,000
			56016	President's Scholarship Grant	76,000
		Grants Total	56019	Cavalier Guarantee Grant	30,000 <b>1,338,548</b>
8107 Total		Grants rotal			1,338,548
Grand Total					2,425,574
J. J					_,0,0, +

## JOHNSON COUNTY COMMUNITY COLLEGE FY 2019-20 BUDGET BY ACCOUNT STUDENT ACTIVITY FUND 0101

			FY 2018-19	FY 2019-20		
	Account	Account	Adopted	Adopted	Increase/	%
Account Type	Code	Description	Budget	Budget	Decrease	Change
Salaries & Benefits	52150	PT Reg. Hourly	347,605	0	-347,605	-100.0%
	52160	PT Temp. Hourly	0	247,792	247,792	100.0%
	52190	Other Supplemental Compensation	100,014	93,000	-7,014	-7.0%
	52980	Fringe Benefits Chargeback	0	7,561	7,561	100.0%
Salaries & Benefits	Total		447,619	348,353	-99,266	-22.2%
<b>Current Operating</b>	53020	Event Officials	500	500	0	0.0%
	53060	Contracted Services	44,100	68,100	24,000	54.4%
	53110	Overnight Travel	3,100	5,100	2,000	64.5%
	53130	Same Day Travel	1,650	500	-1,150	-69.7%
	53140	Team Travel	327,962	337,013	9,051	2.8%
	53145	Post Season Team Travel	130,000	120,000	-10,000	-7.7%
	53150	Non-Capital Supplies and Materials	66,700	83,500	16,800	25.2%
	53210	Printing, Binding & Publications	7,400	5,250	-2,150	-29.1%
	53230	Memberships	460	2,510	2,050	445.7%
	53610	Rentals and Leases	23,500	23,500	0	0.0%
	53640	Special Events	92,850	92,700	-150	-0.2%
<b>Current Operating 1</b>	<b>Total</b>		698,222	738,673	40,451	5.8%
Grants	56010	Grants	1,084,600	1,078,248	-6,352	-0.6%
	56011	Incentive Grant	55,300	55,300	0	0.0%
	56012	Supplemental Grant	40,000	40,000	0	0.0%
	56013	Book Grant	65,000	20,000	-45,000	-69.2%
	56014	Veteran's Grant	23,020	39,000	15,980	69.4%
	56016	President's Scholarship Grant	76,000	76,000	0	0.0%
	56019	Cavalier Guarantee Grant	40,000	30,000	-10,000	-25.0%
<b>Grants Total</b>			1,383,920	1,338,548	-45,372	-3.3%
<b>Grand Total</b>			2,529,761	2,425,574	-104,187	-4.1%

**VI.** Capital Expenditures

## JOHNSON COUNTY COMMUNITY COLLEGE FY 2019-20 BUDGET CAPITAL EXPENDITURES SUMMARY

				Adopted	FY 2019-20 Adopted	Increase/	%
Fund	Fund Description	Account		Budget	Budget	Decrease	Change
0201	General Fund	54020	Remodeling and Renovations	1,364,395	1,723,000	358,605	26.3%
		54040	Library Books	162,750	177,750	15,000	9.2%
		54050	Furniture and Equipment	2,483,623	2,070,146	-413,477	-16.6%
		54065	Art Acquisitions	3,000	3,000	0	0.0%
		54080	Building Improvements	7,616,711	14,947,000	7,330,289	96.2%
		54090	Land Improvements	100,000	35,000	-65,000	-65.0%
0201 Total				11,730,479	18,955,896	7,225,417	61.6%
0601	Adult Supplementary Education Fund	54050	Furniture and Equipment	247,720	165,520	-82,200	-33.2%
0601 Total				247,720	165,520	-82,200	-33.2%
1302	Auxiliary Enterprise Funds	54050	Furniture and Equipment	48,755	75,072	26,317	54.0%
		54080	Building Improvements	500,000	0	-500,000	
		54090	Land Improvements	25,000	25,000	0	0.0%
1302 Total				573,755	100,072	-473,683	-82.6%
7111	Capital Outlay Fund	54050	Furniture and Equipment	0	600,000	600,000	100.0%
		54080	Building Improvements	7,944,000	5,535,000	-2,409,000	
7111 Total				7,944,000	6,135,000	-1,809,000	-22.8%
7127	Campus Development Fund	54090	Land Improvements	400,000	0	-400,000	-100.0%
7127 Total				400,000	0	-400,000	-10.0%
7140	Arts Bldg Const Fd - 17 COP	54080	Building Improvements	19,285,000	0	-19,285,000	-100.0%
7140 Total				19,285,000	0	-19,285,000	-100.0%
7141	CTE Bldg Const Fd - 17 COP	54080	Building Improvements	27,215,000	0	-27,215,000	-100.0%
7141 Total				27,215,000	0	-27,215,000	-100.0%
7142	ATB Renovation Srs 2017 COP	54080	Building Improvements	0	2,900,000	2,900,000	100.0%
7142 Total				0	2,900,000	2,900,000	100.0%
7143	Outdoor Site & Athletic Improvement	54090	Land Improvements	14,633,713	0	-14,633,713	-100.0%
7143 Total				14,633,713	0	-14,633,713	-100.0%
7215	ITC Repair & Maintenance Reserve Fd	54080	Building Improvements	530,000	600,000	70,000	13.2%
7215 Total				530,000	600,000	70,000	13.2%
<b>Grand Total</b>				82,559,667	28,856,488	-53,703,179	-65.0%

Note: Funds 7127, 7140, 7141, 7142, 7143, & 7215, are not included in the Capital Expenditures Detail.

Accounts 54040 Library Books and 54065 Art Acquisitions are not included in the Capital Expenditures Detail.

Fund 2219 is listed in the Capital Schedule Expenditures Detail and will be entered in the Grant Module.

#### JOHNSON COUNTY COMMUNITY COLLEGE FY 2019-20 BUDGET FACILITIES MASTER PLAN BUDGET SUMMARY

			FY 2019-20 Budget	
Fund	Fund Description	Project Description	Proposed	Funding Source
0201 Gen	eral Fund	WLB Building Renovation	\$2,100,000	General Fund
		Student Center Renovation	1,807,000	General Fund
		ATB Building Renovation	11,000,000	General Fund
7111 Capi	tal Outlay Fund	Resource Centers & Library Renovation	1,400,000	Capital Outlay Fund
		ATB Building Renovation	2,900,000	
7142 ATB	Renovation Srs 2017 COP	ATB Building Renovation	2,900,000	Capital Campaign, Bond Proceeds
тот	AL		\$22,107,000	

## JOHNSON COUNTY COMMUNITY COLLEGE FY 2019-2020 BUDGET

## General Fund (0201) Remodeling and Renovations (54020)

	Item Total	Org Total
Finance & Admin Services Branch (002000)		
7102 Dir., Campus Services		
1 Active Learning classrooms	\$1,000,000.00	
1 Add doorway in COM 220	\$2,000.00	
1 Add whiteboards in RC 378	\$4,000.00	
1 Costmetology clinic remodel	\$12,000.00	
1 HSC floor reglazing	\$20,000.00	
1 Light reconfiguration in RC 170	\$2,500.00	
1 Office carpet/paint per priority list	\$170,000.00	
1 Paint GYM arena floor	\$10,000.00	
1 Paint walls and remodel cabinets in GYM 021	\$8,000.00	
1 RC Testing Center glass/wall enclosure	\$20,000.00	
1 Reface Culinary labs 142 & 144	\$50,000.00	
1 Relocations due to Facility Master Plan projects	\$305,000.00	
1 Remodel Testing Center entrance SC 334	\$10,000.00	
1 Remodel of LIB 371 Maker Lab	\$28,000.00	
1 Replace carpet with Rubber flooring in PA 127, 128 & 129	\$25,000.00	
1 Rotate room orientation in GEB 313	\$5,000.00	
1 Rotate room orientation in OCB 332	\$1,500.00	
Total		\$1,673,000.00
7202 Interior Services		
1 Carpet replacement in CC 212, 216, 232, 234; CLB 1st floor walk off carpet, RC 1st floor (Cap Fed Hallway) & walk off grate, and CLB bridge to PGGG walk off carpet.	\$50,000.00	
Total		\$50,000.00
Total Remodeling and Renovations (54020)	\$	1,723,000.00

\_\_\_\_\_

## JOHNSON COUNTY COMMUNITY COLLEGE FY 2019-2020 BUDGET

## General Fund (0201) Furniture and Equipment (54050)

		Item Total	Org Total
Presid	dents Branch (005000)		_
1108	Theater		
	36 Platform risers	\$35,000.28	
	Total	,	\$35,000.28
1117			<b>4</b> - 5 , 5 - 5 - 5
	1 Elliptical Cross Trainer (Inventory # 55807)	\$7,000.00	
	1 Powermill Stairclimber (Inventory # 56115)	\$8,600.00	
	1 Treadmill (Inventory # 56112)	\$8,600.00	
	Total		\$24,200.00
1128	Biology		
	1 Autoclave (Inventory #55371) Orginally in Org 1115	\$42,755.00	
	Total		\$42,755.00
1210	Automotive Technology		
	1 Engine Test Spinner	\$60,000.00	
	Total		\$60,000.00
1218	Dental Hygiene		
	4 Dental Chairs (Inventory #51893, 51899, 15901, 51904)	\$70,000.00	
	8 Dental console (Inventory #55244 thru 55251)	\$96,000.00	
	Total		\$166,000.00
1219	Nursing	•	
	1 Non-clinical Training R Series ALS Defibrillator	\$10,000.00	
	Total		\$10,000.00
1238	3		
	1 Natus Portable EEG/PSG Brainwave Cart	\$40,800.00	
1011	Total		\$40,800.00
1241	Respiratory Care	<b>407.000.00</b>	
	1 Drager Evita Infinity V500 ventilator	\$27,300.00	
4074	Total		\$27,300.00
12/4	Horticulture	<u> </u>	
	1 Plant growth chamber (Inventory #52858)	\$32,500.00	<b>#</b> 00 <b>5</b> 00 00
1277	Total Railroad Industrial Technology		\$32,500.00
1211	<b>.</b>	\$78,000.00	
	10 Miller or Lincoln 300 amp or larger multiprocess CC/CV welding machines	\$76,000.00	<b>#</b> 70 000 00
1070	Total		\$78,000.00
1278	Information Technology	<b>\$15,000,00</b>	
	1 Dell Server (Inventory #56118)	\$15,000.00	

### General Fund (0201) Furniture and Equipment (54050)

	ltem Total	Org Total				
Presidents Branch (005000)						
1278 Information Technology						
1 Dell Server (Inventory #56119)	\$15,000.00					
1 Dell Server (Inventory #56120)	\$8,000.00					
1 NetLab Appliance (Inventory #56127)	\$20,000.00					
16 NetLab Pod	\$132,000.00					
Total		\$190,000.00				
4102 Library						
1 Library stacks shelving.	\$60,891.00	•				
Total		\$60,891.00				
4312 Video Services	<b>\$40,000,00</b>					
1 Automated Video Playback System - Automates playback of videos for our Cable TV channel	\$19,000.00					
(Inventory #55864)						
3 Replace Studio A Cameras - Replace cameras	\$60,000.00					
(camera in Studio A replaced, new cameras to						
remote production, PXW-X400 cameras to studio)						
(Inventory #54527, 54528, 54344)  1 Waveform Monitor for Cable Program - Monitors	\$9,000.00					
Program Stream going to cable TV providers,	ψ9,000.00					
internet, and campus (Inventory # 45669)						
1 Waveform Monitor for tech area - Provides for	\$11,500.00					
tech support and repair functions, also serves as						
backup to units installed in control room (Inventory						
#45670) Total		\$99,500.00				
5207 Athletics		ψ99,300.00				
1 Baseball Netting for Backstop	\$6,200.00					
Total	<b>,</b> , , , , , , , , , , , , , , , , , ,	\$6,200.00				
Finance & Admin Services Branch (002000)		<b>4</b> - <b>,</b>				
4302 Document Services						
1 Duplo Binding System, replaces # 53377 and	\$115,000.00					
#53852						
1 Rhino Coil bind system (2 punch-2 bind),	\$10,000.00					
replacing #54139 and #54140	<b>#9.000.00</b>					
1 Signage Plotter/cutter	\$8,000.00	£422 000 00				
Total 6321 Police Department		\$133,000.00				
1 2019 Ford Explorer, replaces 2014 Ford Explorer	\$32,500.00					
#56065.	ψ3 <u>=</u> ,000.00					

### JOHNSON COUNTY COMMUNITY COLLEGE FY 2019-2020 BUDGET General Fund (0201)

### Furniture and Equipment (54050)

		Item Total	Org Total		
Finan	Finance & Admin Services Branch (002000)				
6321	Police Department				
	1 2019 Ford Explorer, replacing #56064, 2014 Ford Taurus.	\$32,500.00			
	2 Outfit vehicle with Police equipment.	\$17,000.00			
	Total		\$82,000.00		
6341	Transportation				
	1 F250 Pickup truck #221 - replacement JCCC 56066	\$35,000.00			
	1 F250XL Pickup truck #266 - replacement JCCC 55956	\$35,000.00			
	1 F550XL Pickup truck #225 - replacement JCCC inventory 56079	\$60,000.00			
	Total		\$130,000.00		
6401	Dir., Admin. Computer Services				
	1 Code Blue phone monitoring system Toolvox Management Gateway	\$5,000.00			
	1 Data Center Server Racks Replacing JCCC# 53223, 53549, 54476. Tripplite Racks and PDUs replacements	\$12,500.00			
	3 High frequency and low core count Cisco blade servers. Cisco blade Replacing JCCC# 55620, 56006, 56007, 56011.	\$30,000.00			
	1 Standard Tripp Lite Racks and APC power distribution units for ATS equipment, Replacing JCCC# 53223, 53549, 54476.	\$12,500.00			
	<sup>1</sup> Tape Libraries Replacing JCCC# 55654, 55504.	\$32,000.00			
	50 Wireless Access Points - Cisco 3802i WAP	\$50,000.00			
	Total		\$142,000.00		
7301	Housekeeping Services				
	1 Windsor chariot stand on vacuum - CC 125 - replacement JCCC 56097	\$8,500.00			
	1 Windsor chariot stand on vacuum - GEB 311 - replacement JCCC 56106	\$8,500.00			
	1 Windsor chariot stand on vacuum - ITC 120A - replacement JCCC 56100	\$8,500.00			
	1 Windsor chariot stand on vacuum - OCB 368 - replacement JCCC 56098	\$8,500.00			
	1 Windsor chariot stand on vacuum - RCTB B3 - replacement JCCC 56099	\$8,500.00			
	1 Windwor chariot stand on vacuum - SCI 115 - replacement JCCC 56096	\$8,500.00			

### JOHNSON COUNTY COMMUNITY COLLEGE FY 2019-2020 BUDGET General Fund (0201)

### Furniture and Equipment (54050)

		Item Total	Org Total
Finan	ce & Admin Services Branch (002000)		_
7301	Housekeeping Services		
	Total		\$51,000.00
7501	Grounds		
	1 5075 John Deere tractor w/cab & front loader (3 inventory pieces that need to be 1 unit) - replacement JCCC inventory 55366, 55367 & 55368	\$53,000.00	
	<ul><li>1 Bobcat skid loader w/84" angle broom and bucket</li><li>- replacement JCCC Inventory 56063</li></ul>	\$40,000.00	
	1 John Deere MY17 Progator 2020A (gas)	\$25,000.00	
	Total		\$118,000.00
7745	Information Technlgy Infrastructure		
	1 Switch refresh in LIB,GEB,OCB,COM,SCI	\$541,000.00	
	Total		\$541,000.00
Total	Furniture and Equipment (54050)	\$2	,070,146.28
		=====	=======

### JOHNSON COUNTY COMMUNITY COLLEGE FY 2019-2020 BUDGET General Fund (0201)

### Building Improvements (54080)

	Item Total	Org Total
Finance & Admin Services Branch (002000)		
6401 Dir., Admin. Computer Services		
1 Security Camera Video Storage - Exacqvision NVR	\$40,000.00	
Total		\$40,000.00
7707 WLB Remodeling		
1 WLB Reno, FMP, Programming Est.	\$2,100,000.00	
Total		\$2,100,000.00
7708 Student Center Renovations		
1 Student Center Renovations FMP	\$1,807,000.00	
Total		\$1,807,000.00
7715 ATB Remodeling		
1 ATB Renovation FMP	\$11,000,000.00	
Total	:	\$11,000,000.00
Total Building Improvements (54080)	\$1	4,947,000.00
	=====	=======

### JOHNSON COUNTY COMMUNITY COLLEGE FY 2019-2020 BUDGET General Fund (0201) Land Improvements (54090)

		Item I otal	Org Total
Finan	ce & Admin Services Branch (002000)		
7745	Information Technlgy Infrastructure		
	1 Outdoor fiber plant	\$35,000.00	
	Total		\$35,000.00

Total Land Improvements (54090) \$35,000.00

### Adult Supplementary Education Fund (0601) Furniture and Equipment (54050)

	Item Total	Org Total
Presidents Branch (005000)		
1404 Transportation-Continuing Ed		
1 Replacing Driver's Ed car #120. Replacement of one 2005 driver's Ed cars. Annual repairs exceed vehicle value.	\$23,500.00	
Total		\$23,500.00
Institutional Advancement (003000)		
1442 CC Operations		
Backstage monitor and dressing room system	\$82,000.00	
1 Clearcom Multi-Channel Wireless Com System	\$18,000.00	
1 D&B M6 monitor wedges & D20 Amplifiers	\$42,020.00	
Total		\$142,020.00
Total Furniture and Equipment (54050)		\$165,520.00

\_\_\_\_\_

### Auxiliary Enterprise Fund (1302) Furniture and Equipment (54050)

		Item Total	Org Total
Finan	ce & Admin Services Branch (002000)		
9101	Dining Services		
	1 Alto-Shaam Model No. 1200 -SK/III - Cook HOld Oven Cabinet.	\$11,803.00	
	1 Frymaster Model No. FPRE317-Electric Fryer.	\$22,441.00	
	1 Garland Grill 2.0 - Chick-fil-A	\$14,000.00	
	1 Traulsen Model No. ADT232DUT-FHS Reach-In Dual Temp Cabinet, replaces #40632	\$16,578.00	
	Total		\$64,822.00
9112	Coffee Bars		
	1 LaMarzocco 2 Group Semi-Automatic Expresso Machine, replaces #55793	\$10,250.00	
	Total		\$10,250.00
Total	Furniture and Equipment (54050)		\$75,072.00
		=====	=======

### Auxiliary Enterprise Fund (1302) Land Improvements (54090)

Finance & Admin Services Branch (002000)	Item Total	Org Total
9151 Auxiliary Construction		
1 Campus land improvements; i.e. new plant beds and projects, stormwater projects.	\$25,000.00	
Total		\$25,000.00

Total Land Improvements (54090) \$25,000.00

### Carl Perkins Voc Improv Grant (2219) Furniture and Equipment (54050)

			,	Item Total	Org Total
Presi	dents E	Branc	h (005000)		
1271	Vocat	ional I	mprovements		
	1210	Autor	notive Technology		
		1	Dual sided CAN-BUS trainer	\$14,000.00	
			Total	\$14,000.00	
	1218	Denta	al Hygiene		
		2	DEXIS Titanium Digital X-Ray Sensors	\$17,032.00	
			Total	\$17,032.00	
	1219	Nursi	ng		
		1	Non-Clinical Training R Series ALS Defibrillator	\$10,000.00	
			Total	\$10,000.00	
	1241 Respiratory Care		•		
		1	Drager Evita Infinity V500 ventilator	\$27,300.00	
			Total	\$27,300.00	
	1243		ical Nursing		
		1	Gaumard human simulator - Susie	\$36,000.00	
			Total	\$36,000.00	
	1277		pad Industrial Technology		
		1	Portable pipe beveler	\$7,000.00	
			Total	\$7,000.00	
	1289	Indus	trial Maintenance		
		5	PC 101 upgrade	\$30,000.00	
			Total	\$30,000.00	
		Total		\$	141,332.00
Total	Total Furniture and Equipment (54050)			\$1	41,332.00

\_\_\_\_\_

### Capital Outlay Fund (7111) Furniture and Equipment (54050)

F: 0.4.1 : 0 : D (000000)	Item Total	Org Total
Finance & Admin Services Branch (002000)		
7102 Dir., Campus Services		
1 Campus exterior signage replacement	\$400,000.00	
1 PGGG parking garage sensors	\$200,000.00	
Total		\$600,000.00

Total Furniture and Equipment (54050) \$600,000.00

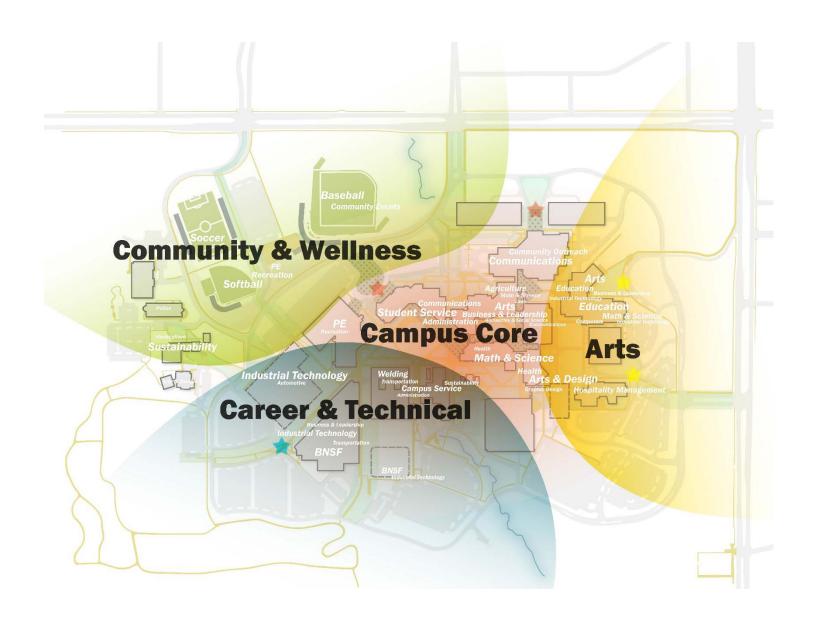
### Capital Outlay Fund (7111) Building Improvements (54080)

	Item Total	Org Total
Finance & Admin Services Branch (002000)		
7102 Dir., Campus Services		
1 Carlsen Center 3rd floor restroom remodel	\$180,000.00	
1 GYM Lobby renovations	\$200,000.00	
1 Lighting upgrades	\$100,000.00	
1 Masonry tuckpointing	\$100,000.00	
1 SCI bridge to CLB exterior column recover	\$50,000.00	
1 Solar installations	\$500,000.00	
1 Student Center Roof I replacement	\$85,000.00	
1 Window replacements	\$20,000.00	
Total		\$1,235,000.00
7715 ATB Remodeling		
1 ATB Reno FMP	\$2,900,000.00	
Total		\$2,900,000.00
7741 Billington Library Addition/Renovat		
1 Finish LIB Resource Center consolidation	\$1,400,000.00	
Total		\$1,400,000.00
Total Building Improvements (54080)	\$	5,535,000.00
	=====	=======



### **Facilities Master Plan**

**Adopted October 2016** 



### JOHNSON COUNTY COMMUNITY COLLEGE



JCCC inspires learning to transform lives and strengthen communities.



JCCC will be a national leader through educational excellence and innovation.



- Integrity
- Collaboration
- Responsiveness
- Leadership



Provide 21st century spaces to teach, learn, study, work, collaborate

Improve the utilization of campus space throughout the day

Develop appropriate programmatic adjacencies

Align facilities with college/program goals

Optimize cost and implementation feasibility

Encourage community engagement

Achieve a more sustainable campus

Make the campus more welcoming, navigable and attractive

Maximize flexibility for future growth

## Facilities Master Plan Projects

### Phase 1

- New Career & Technical Education Center (CTE)
- New Fine Arts & Design Studios (FADS)
- Expand Chiller Plant
- Remodel Arts & Technology Building (ATB)
- Replace Welding Labs (WLB)
- New Dental Van/Motorcycle Garage

### Phase 2

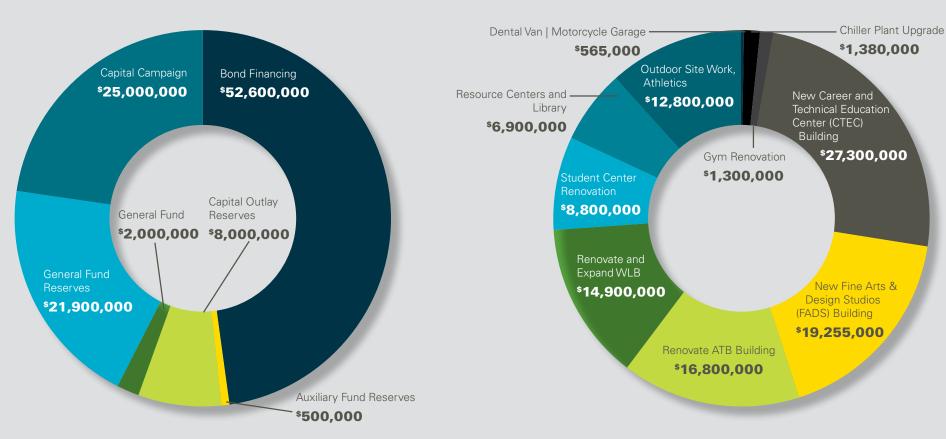
- Gym Renovation
- Outdoor Site Work/Athletics
- Student Center Renovation
- Library/Resource Center
   Consolidation



### FACILITIES MASTER PLAN BUDGET

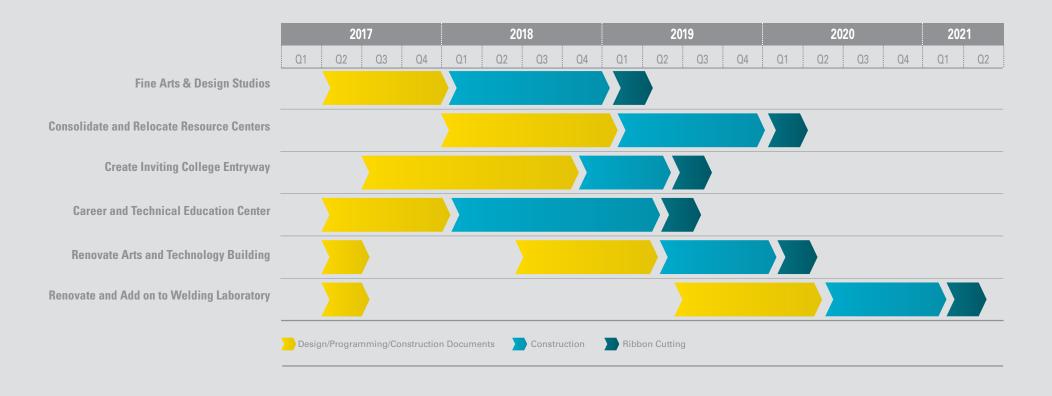


# Projects \$110,000,000



Estimated; subject to change as project progresses.

### FACILITIES MASTER PLAN TIMELINE



Updated, August 2019

# VII. Five Year Budget Projection and Supplemental Financial Analysis

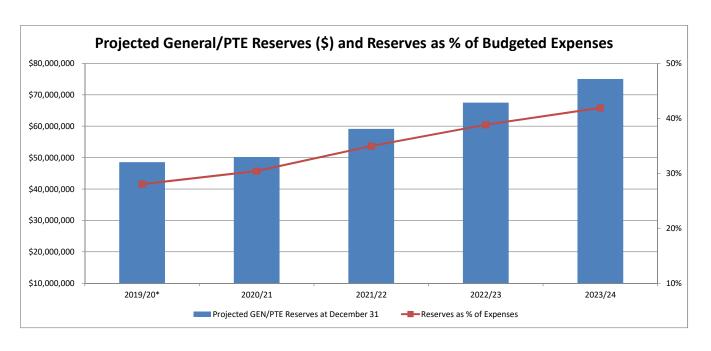
### JCCC FIVE YEAR BUDGET PROJECTION STATEMENTS OF REVENUES AND EXPENSES - GENERAL/PTE FUNDS YEARS ENDING JUNE 30, 2020 TO 2024

3/28/2019	Actual	Budget			PROJECTED BUDGETS		
Revenues	2017/18	2018/19	2019/20	2020/21	2021/22	2022/23	2023/24
Ad Valorem Property Taxes	\$ 96,802,569	\$ 99,506,143	\$ 105,197,263	\$ 108,546,610	\$ 111,503,228	\$ 115,048,179	\$ 118,184,854
			5.4%	3.1%	2.7%	3.1%	2.7%
Tuition	29,111,061	30,495,790	29,037,078	29,037,078	29,474,281	29,474,281	29,474,281
			-5%	0%	1%	0%	0%
State Aid	22,705,240	20,886,221	22,541,479	22,541,479	22,541,479	22,541,479	22,541,479
			7.3%	0.0%	0%	0%	0%
Investment Income	1,183,354	500,000	900,000	918,000	936,360	955,087	974,189
			44%	2%	2%	2%	2%
Other Income	3,351,398	2,500,767	2,541,796	2,592,632	2,644,485	2,697,375	2,751,322
			2%	2%	2%	2%	2%
Total Revenue	\$ 153,153,622	\$ 153,888,921	\$ 160,217,617	\$ 163,635,800	\$ 167,099,833	\$ 170,716,401	\$ 173,926,126
Expenses					ESTIMATED ACTUALS		
Salaries and Benefits	\$ 109,414,171	\$ 113,246,968	\$ 122,458,917	\$ 120,682,685	\$ 124,604,284	\$ 128,968,740	\$ 133,824,267
			7.5%	-1.5%	3.1%	3.4%	3.6%
Current Operating & Grants	24,020,659	29,382,470	29,774,475	30,072,220	30,372,942	30,676,671	30,983,438
			1%	1%	1%	1%	1%
Capital	3,954,262	11,730,479	18,955,896	10,500,000	10,500,000	10,500,000	10,500,000
			38%	-81%	0%	0%	0%
Debt Service	2,149,263	3,452,535	1,977,863	3,686,612	3,685,487	3,684,487	3,688,238
			-75%	46%	0%	0%	0%
Total Expenses	\$ 139,538,355	\$ 157,812,452	\$ 173,167,151	\$ 164,941,515	\$ 169,162,713	\$ 173,829,898	\$ 178,995,943
Estimated amount used		\$ 146,765,580	\$ 161,045,451	\$ 153,395,609	\$ 157,321,323	\$ 161,661,805	\$ 166,466,227
Net Change	\$ 13,615,267	\$ 7,123,341	\$ (827,834)	\$ 10,240,190	\$ 9,778,510	\$ 9,054,596	\$ 7,459,898
Percentage Used	93%	93%	93%	93%	93%	93%	93%

### JCCC FIVE YEAR BUDGET PROJECTION GENERAL/PTE FUNDS RESERVE ANALYSIS FISCAL YEARS ENDING JUNE 30, 2020 TO 2024

3/28/2019

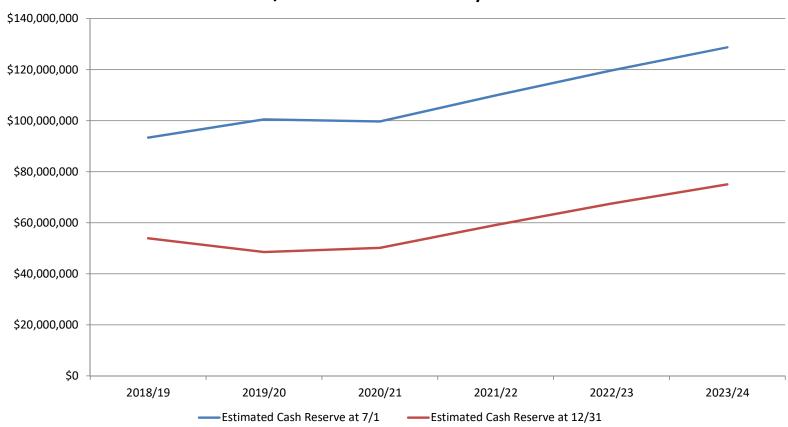
	Budget			PROJE	CTED BUDGETS		
General Fund/PTE	2018/19 *	 2019/20 *	2020/21		2021/22	2022/23	2023/24
Beginning Balance	\$ 93,365,942	\$ 100,489,283	\$ 99,661,449	\$	109,901,638	\$ 119,680,149	\$ 128,734,744
Total Budgeted Expenses	157,812,452	173,167,151	164,941,516		169,162,713	173,829,898	178,995,943
Reserve Benchmark:							
JCCC Board Policy - 25%	39,453,113	43,291,788	41,235,379		42,290,678	43,457,475	44,748,986
Estimated Reserve at 12/31:							
Beginning Balance at 7/1	93,365,942	100,489,283	99,661,449		109,901,638	119,680,149	128,734,744
Differential - revenue received less % of budget expended	39,453,113	51,950,145	49,482,455		50,748,814	52,148,969	53,698,783
Estimated Reserve at 12/31:	\$ 53,912,829	\$ 48,539,137	\$ 50,178,994	\$	59,152,825	\$ 67,531,179	\$ 75,035,961
Amount Over:							
Minimum 25% of Expenses per JCCC Board Policy	\$ 14,459,716	\$ 5,247,350	\$ 8,943,615	\$	16,862,146	\$ 24,073,705	\$ 30,286,976
Reserve at 12/31 as % of Budgeted Expenses		28%	30%		35%	39%	42%



<sup>\*</sup>Assumes use of General Fund reserves for Facilities Master Plan and VERB accrual

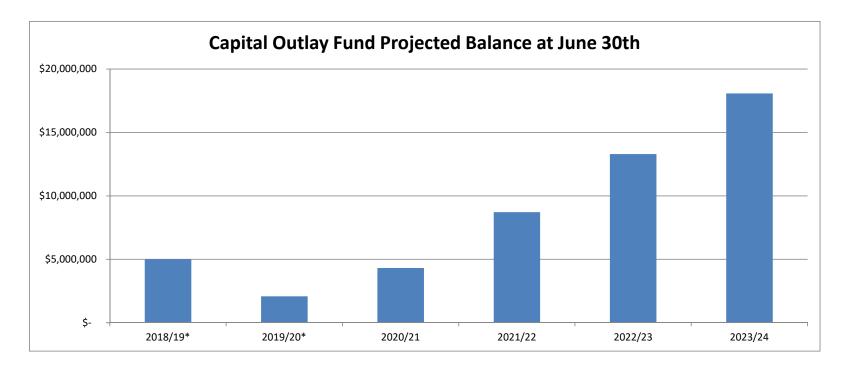
# JCCC FIVE YEAR BUDGET PROJECTION SCHEDULE OF UNENCUMBERED CASH RESERVES AT JULY 1 & DECEMBER 31 GENERAL/PTE FUNDS FISCAL YEARS ENDING JUNE 30, 2020 TO 2024

### Estimated GEN/PTE Cash Reserves at July 1 and December 31



## JCCC FIVE YEAR BUDGET PROJECTION CAPITAL OUTLAY FUND RESERVE ANALYSIS FISCAL YEARS ENDING JUNE 30, 2020 TO 2024

	Budget			PROJECTED BUDGE	ΓS	
	2018/19*	2019/20*	2020/21	2021/22	2022/23	2023/24
Significant Assumptions:						
Ad Valorem Property Tax Revenues	\$5,728,041	\$5,996,431	\$6,209,354	\$6,398,250	\$6,579,016	\$6,781,653
<b>Budgeted Capital Outlay Expenditures</b>	\$8,288,375	\$8,922,000	\$3,978,250	\$2,000,000	\$2,000,000	\$2,000,000
Mill Levy	9.253	9.266	9.266	9.266	9.266	9.266
Capital Outlay Levy portion	0.503	0.501	0.501	0.501	0.501	0.501
Est. Assessed Valuation Increase	7.0%	5.75%	3.0%	3.0%	3.0%	3.0%



<sup>\*</sup>Includes funding for Facilities Master Plan Phase 2

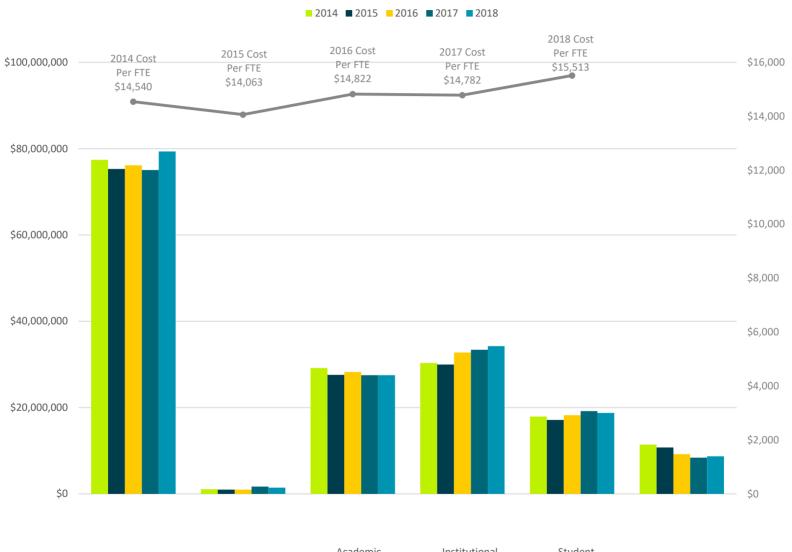
### JCCC FIVE YEAR BUDGET PROJECTION DEBT SERVICE SCHEDULE YEARS ENDING JUNE 30, 2020 TO 2024

3/28/2019	Budget	PROJECTED BUDGETS									
	2018-19		2019-20		2020-21		2021-22		2022-23		2023-24
DEBT SERVICE SCHEDULE											
General/PTE Fund Payments	\$ 3,447,534	\$	1,976,362	\$	3,686,612	\$	3,685,487	\$	3,684,487	\$	3,688,238
Capital Outlay Fund Payments	1,987,375		1,982,500	,	1,978,250	,	0	•	0	,	0
Revenue Bonds DS Fund Payments	1,711,700		1,720,825		1,747,775		1,747,600		1,849,825		1,848,050
Campus Development Fund Payments	2,000,000		0		0		0		0		0
, , , , , , , , , , , , , , , , , , , ,	9,146,609		5,679,687	_	7,412,637	_	5,433,087		5,534,312		5,536,288
2009 COPs											
Principal - Campus Dev Fund	2,000,000	1	0		0		0		0		0
Principal - General Fund	1,325,000		0		0		0		0		0
Interest - General Fund	150,672		0		0		0		0		0
Total Payments	3,475,672		0		0		0		0		0
Series 2011 Revenue Bonds											
Principal - Revenue Bond DS Fund	50,000	)	55,000		305,000		310,000		1,320,000		1,365,000
Interest - Revenue Bond DS Fund	359,500	)	357,925		352,525		343,300		318,025		270,100
Total Payments	409,500		412,925		657,525		653,300		1,638,025		1,635,100
Series 2012 Revenue Bonds											
Principal - Revenue Bond DS Fund	495,000	)	505,000		300,000		310,000		190,000		195,000
Interest - Revenue Bond DS Fund	50,950		40,950		32,900		26,800		21,800		17,950
Total Payments	545,950	)	545,950		332,900		336,800		211,800		212,950
Series 2015 Revenue Bonds											
Principal - Revenue Bond DS Fund	705,000	)	725,000		735,000		750,000		0		0
Interest - Revenue Bond DS Fund	51,250	)	36,950		22,350		7,500		0		0
Total Payments	756,250	)	761,950		757,350		757,500		0		0
Series 2016 GO Cap Outlay Bonds											
Principal - Capital Outlay Fund	1,755,000		1,840,000		1,930,000		0		0		0
Interest - Capital Outlay Fund	232,375		142,500		48,250		0		0		0
Total Payments	1,987,375		1,982,500		1,978,250		0		0		0
Series 2017 COPs											
Principal - General Fund	105,000		115,000		1,875,000		1,970,000		2,070,000		2,180,000
Interest - General Fund	1,866,862		1,861,362		1,811,612		1,715,487		1,614,487		1,508,238
Total Payments	1,971,862		1,976,362		3,686,612		3,685,487		3,684,487		3,688,238
TOTAL	\$ 9,146,609	\$	5,679,687	\$	7,412,637	\$	5,433,087	\$	5,534,312	\$	5,536,288

### General/Post-Secondary Technical Education (PTE) Funds Unencumbered Cash 3 Yr Monthly Trend



### Integrated Postsecondary Education Data System (IPEDS) Core Expenses per FTE By Function



		Academic	Institutional	Student			
Inst	ruction Publi	c Service Support	Support	Services	Other	Total	Student FTE
2014 \$77,	,398,373 \$1,	085,389 \$29,149,7	93 \$30,323,835	\$17,921,571	\$11,422,536	\$167,301,497	11,506
2015 \$75,	,285,107 \$1,	005,175 \$27,574,4	\$29,972,860	\$17,155,638	\$10,742,768	\$161,735,979	11,501
2016 \$76,	,127,545 \$	987,334 \$28,251,0	78 \$32,773,589	\$18,243,348	\$9,212,526	\$165,595,420	11,172
2017 \$75,	,042,500 \$1,	682,995 \$27,513,7	69 \$33,386,179	\$19,190,412	\$8,386,309	\$165,202,164	11,176
2018 \$79,	,349,214 \$1,	459,689 \$27,514,8	\$34,237,693	\$18,763,458	\$8,702,376	\$170,027,263	10,960

#### **IPEDS FUNCTION GLOSSARY**

Academic Support: A functional expense category that includes expenses of activities and services that support the institution's primary missions of instruction, research, and public service. It includes the retention, preservation, and display of educational materials (for example, libraries, museums, and galleries); organized activities that provide support services to the academic functions of the institution (such as a demonstration school associated with a college of education or veterinary and dental clinics if their primary purpose is to support the instructional program); media such as audiovisual services; academic administration (including academic deans but not department chairpersons); and formally organized and separately budgeted academic personnel development and course and curriculum development expenses. Also included are information technology expenses related to academic support activities; if an institution does not separately budget and expense information technology resources, the costs associated with the three primary programs will be applied to this function and the remainder to institutional support. GASB institutions include actual or allocated costs for operation and maintenance of plant and depreciation.

**Core Expenses:** Total expenses for the essential education activities of the institution. Core expenses for public institutions reporting under GASB standards include expenses for instruction, research, public service, academic support, student services, institutional support, operation and maintenance of plant, depreciation, scholarships and fellowships, interest and other operating and non-operating expenses. Core expenses for FASB (primarily private, notfor-profit and for-profit) institutions include expenses on instruction, research, public service, academic support, student services, institutional support, net grant aid to students, and other expenses. For both FASB and GASB institutions, core expenses exclude expenses for auxiliary enterprises (e.g., bookstores, dormitories), hospitals, and independent operations.

**FTE of Students:** The full-time equivalent (FTE) of students is a single value providing a meaningful combination of full-time and part-time students. IPEDS data products currently have two calculations of FTE students, one using fall student headcounts and the other using 12-month instructional activity.

**Institutional Support:** A functional expense category that includes expenses for the day-to-day operational support of the institution. Includes expenses for general administrative services, central executive-level activities concerned with management and long range planning, legal and fiscal operations, space management, employee personnel and records, logistical services such as purchasing and printing, and public relations and development. Also includes information technology expenses related to institutional support activities. If an institution does not separately budget and expense information technology resources, the IT costs associated with student services and operation and maintenance of plant will also be applied to this function.

**Instruction:** A functional expense category that includes expenses of the colleges, schools, departments, and other instructional divisions of the institution and expenses for departmental research and public service that are not separately budgeted. Includes general academic instruction, occupational and vocational instruction, community education, preparatory and adult basic education, and regular, special, and extension sessions. Also includes expenses for both credit and non-credit activities. Excludes expenses for academic administration where the primary function is administration (e.g., academic deans). Information technology expenses related to instructional activities if the institution separately budgets and expenses information technology resources are included (otherwise these expenses are included in academic support). GASB institutions include actual or allocated costs for operation and maintenance of plant and depreciation.

**Other Core Expenses:** Other core expenses include scholarships and fellowships, net of discounts and allowances, and other expenses.

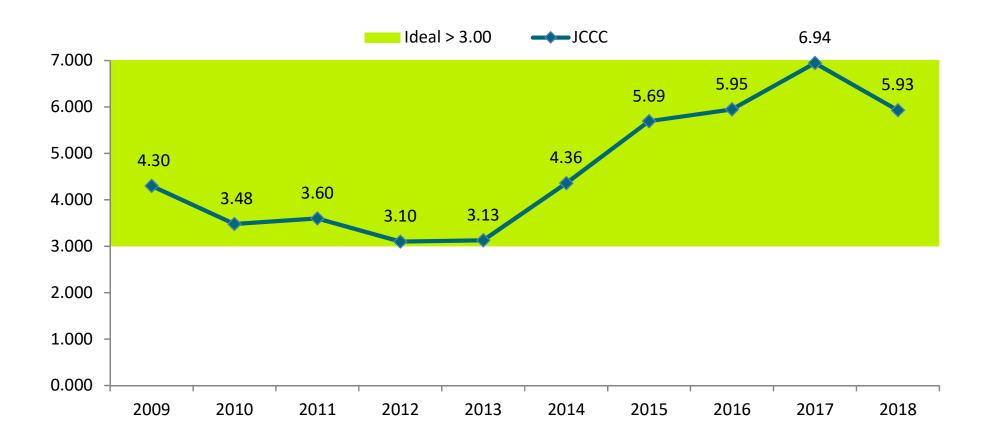
**Public Service:** A functional expense category that includes expenses for activities established primarily to provide non-instructional services beneficial to individuals and groups external to the institution. Examples are conferences, institutes, general advisory service, reference bureaus, and similar services provided to particular sectors of the community. This function includes expenses for community services, cooperative extension services, and public broadcasting services. It also includes information technology expenses related to the public service activities if the institution separately budgets and expenses information technology resources (otherwise these expenses are included in academic support). GASB institutions include actual or allocated costs for operation and maintenance of plant and depreciation.

**Student Services:** A functional expense category that includes expenses for admissions, registrar activities, and activities whose primary purpose is to contribute to students emotional and physical well-being and to their intellectual, cultural, and social development outside the context of the formal instructional program. Examples include student activities, cultural events, student newspapers, intramural athletics, student organizations, supplemental instruction outside the normal administration, and student records. Intercollegiate athletics and student health services may also be included except when operated as self-supporting auxiliary enterprises. Also may include information technology expenses related to student service activities if the institution separately budgets and expenses information technology resources (otherwise these expenses are included in institutional support.) GASB institutions include actual or allocated costs for operation and maintenance of plant and depreciation.



### **Composite Financial Indicator (CFI)**

Combination of the four core ratios (Primary Reserve, Viability, Net Operating Revenue and Return on Net Assets) into a single score of institutional financial health.



### JOHNSON COUNTY COMMUNITY COLLEGE WORKERS COMPENSATION RESERVE FUND

Unencumbered cash balance June 30, 2018	\$997,506
Revenue: Investment Income Other Income	15,000 0
Expense:	15,000
Workers Compensation Expenses	(100,000)
Estimated unencumbered cash balance June 30, 2019	\$912,506
Revenue: Investment Income Other Income	12,000 0 12,000
Expense: Workers Compensation Expenses	(100,000)
Budgeted unencumbered cash balance June 30, 2020	\$824,506



### **Fund Descriptions**

Includes commonly used funds and their descriptions. List is not inclusive of all college funds.

#### **General Fund-0201**

The General Fund is the primary operating fund of the college. Fund activity includes revenues and expenses associated with the college's general academic programs.

"General fund" is the fund from which operating expenses are paid ... and to which all amounts of state entitlements, property taxes for general purposes, student tuition, and other moneys provided by law are credited. "Operating expenses" means the total expenditures and lawful transfers from the general fund during the fiscal year for all purposes (K.S.A. 71-611).

### **Auxiliary Enterprise Fund-1302**

The auxiliary enterprise fund is made up of self-sufficient operations which provide services to students, faculty, or staff for a fee. These operations include, but are not limited to, Dining Services (including concessions, coffee bars, and vending), Cosmetology, the JCCC Bookstore, Hiersteiner Child Development Center, Document Services, the Dental Hygiene Clinic, Pastry Shop, and Café Tempo.

### **Adult Supplementary Education Fund-0601**

These education programs include community service courses taken for non-credit and for which no state aid is received.

All expenditures for adult supplementary education must be paid from the adult supplementary education fund. These expenditures include but are not limited to salaries, textbooks, supplies, replacement of equipment, and other expenditures related to adult supplementary education.

### **Student Activity Fund-0101**

Funded by a per credit hour fee, this fund supports various student activity programs and student scholarships and grants.

### **Truck Driver Training Course Fund-0501**

Funded by Non-Credit course fee revenue for classes associated with obtaining a commercial driver's license (CDL).



### **Motorcycle Driver Safety Fund-0701**

Funded by Non-Credit course fee revenue for classes associated with preparing students to properly and safely handle a motorcycle.

### **Special Assessment Fund-2080**

Used to account for the proceeds of the special assessment tax levy and the related expenditures (sewer tax assessments).

### **Sustainability Initiative Fund-2109**

Funded by a per credit hour fee to assist the college in developing an environmentally, socially, and economically responsible institution that integrates sustainability throughout the JCCC curriculum as well as aligns with strategic goals.

### **Capital Outlay Fund-7111**

Funded by the capital outlay mill levy, capital outlay fund expenditures include construction, remodeling, furnishing and acquisition of campus building sites.

### **Campus Development Fund-7127**

Funded by a per credit hour fee, this fund was established to help cover the cost of maintaining campus roads and parking systems, as well as unforeseen emergencies related to this area.

#### **ITC Repair & Maintenance Reserve Fund-7215**

This Fund was established in 2001 to maintain the infrastructure of the ITC Building. It is funded through a monthly contractual payment from BNSF.

### **Revenue Bond Debts Service Fund-7318**

Established to meet the debt service payments associated with outstanding revenue bond issues. Source of revenue is the per credit hour parking system revenue bonds debt service fee.

#### **Grant and Other Restricted Funds**

The college's general ledger includes over 100 individual funds related to the various grants and other programs that the college participates in wherein the funding must be used for a specific purpose. For example, these Grant and Other Restricted funds include the revenues and expenses related to federal programs such as the federal direct student loan program, Pell, SEOG, college work study, and various other state and local grants.



### **Glossary of Terms**

#### **Ad Valorem Property Taxes**

Taxes levied on real and personal property in Johnson County, Kansas (the college district).

#### **Banner**

Banner by Ellucian is an enterprise resource planning system designed for higher education. JCCC utilizes Banner for finance, budget, student, financial aid, payroll and human resources.

#### **Benefits**

Various benefits provided to employees, other than salaries, including but not limited to medical and dental insurance, retirement contributions, vision insurance, life insurance, long term disability insurance and paid leave.

### **Capital Budget**

The capital budget includes funding for capital assets including building improvements, new buildings, land improvements, equipment and furnishings.

### Contingency

Funds budgeted to accommodate unforeseen expenditures or shortfalls in revenue. The college's contingency funds are allocated between the President's branch, the Instruction and Operations branch, and the Finance and Administrative Services branch.

#### **Debt Service**

Principal and interest amounts related to the college's outstanding debt obligations.

#### **Fiscal Year**

Johnson County Community College's fiscal year is the period July 1 to June 30.

### **General Fund**

The general fund is the primary operating fund of the college. Fund activity includes revenues and expenses associated with the college's general academic programs.

#### **Restricted Funds**

Used to account for funds that have restrictions on use, as determined by external entities. Revenues in restricted funds primarily come from federal, state or local private grants or contracts.

#### **State Appropriations**

Revenues received by the college from the State of Kansas.



### **Nondiscrimination Policy**

JCCC does not discriminate on the basis of sex, race, color, national origin, disability, age, religion, marital status, veteran's status, sexual orientation, gender identity, genetic information or other factors that cannot be lawfully considered in its programs and activities as required by all applicable laws and regulations. Inquiries concerning JCCC's compliance with its nondiscrimination policies may be referred to the Dean of Student Services and Success or Director of Human Resources, Johnson County Community College, 12345 College Blvd, Overland Park, KS 66210, 913-469-8500; or to Office for Civil Rights, Kansas City Office, U.S. Department of Education, One Petticoat Lane, 1010 Walnut Street, Suite 320, Kansas City, MO 64106, Telephone: 816-268-0550, Facsimile: 816-268-0559, email OCR: OCR.KansasCity@ed.gov.



jccc.edu